比音勒芬服饰股份有限公司 BIEM.L.FDLKK Garment Co.,LTD





2022 Annual Report

April 2023

2022 Annual Report

Section I Important Notice, Contents and Definitions

The Board of Directors and the Board of Supervisors of the Company and its directors, supervisors and senior management warrant that the information contained in this annual report is true, accurate and complete without any false records, misleading statements or material omissions, and severally and jointly accept the legal liability thereof.

Xie Bingzheng, the person in charge of the Company, Tang Xinqiao, the person in charge of accounting of the Company, and Chen Zhihui, the person in charge of the accounting department of the Company, declared that they warrant the truthfulness, accuracy and completeness of the financial statements set out in this annual report.

All directors of the Company attended the Board meeting, on which this report was reviewed.

The forward-looking statements in this annual report, including development strategies and business plans, do not constitute substantive commitments of the Company to investors. Investors and related personnel should remain vigilant and understand the differences between plans, forecasts and commitments. Investors should be aware of the investment risks.

The Company shall comply with the information disclosure requirements of the textile and garment-related industries as stipulated in the SZSE Guidelines No. 3 for Self-discipline and Supervision of Listed Companies — Industry

Information Disclosure.

The Company has described the potential risks it may face in the future in "Section III Discussion and Analysis of the Management" and "Section XI Future Development Prospects of the Company". Investors should be aware of the investment risks.

The Board meeting has deliberated and approved the following profit distribution proposal: Distribute a cash dividend of RMB3.00 (tax inclusive) for every 10 shares to all shareholders based on a total share capital of 570,707,084 shares as at December 31, 2022; no bonus shares will be issued and no capital reserve will be converted into share capital.

Contents

Section I Important Notice, Contents and Definitions	2
Section II Company Profile and Key Financial Indicators	7
Section III Discussion and Analysis of the Management	
Section IV Corporate Governance	59
Section V Environmental and Social Responsibilities	
Section VI Significant Events	83
Section VII Changes in Shareholding and Information of Shareholders	90
Section VIII Particulars of Preference Shares	
Section IX Particulars of Bonds	
Section X Financial Report	

Documents Available for Inspection

(1) Financial statements affixed with the official stamps and signatures of the Company's responsible person, the person in charge of accounting, and the person in charge of accounting department of the Company;

(2) Original of the audit report affixed with the stamp of the CPA firm as well as the stamps and signatures of the certified public accountants;

(3) All original copies of the Company's documents and the original drafts of the Company's announcements as disclosed on the websites designated by the CSRC during the reporting period;

(4) Place for document inspection: Office of the Board of Directors.

Term	Definition
Issuer, Company, the Company, joint-stock company, BIEM.L.FDLKK	BIEM.L.FDLKK Garment Co., Ltd.
Controlling shareholder, actual controller	Xie Bingzheng and Feng Lingling, who are a couple
Persons acting in concert	Xie Bingzheng, Feng Lingling
Articles of Association	Articles of Association of BIEM.L.FDLKK Garment Co., Ltd.
A shares	RMB-denominated ordinary shares with a par value of RMB1.00 per share
RMB	Official currency of PRC
Company Law	The Company Law of the People's Republic of China
Securities Law	The Securities Law of the People's Republic of China
CSRC	China Securities Regulatory Commission
SZSE	Shenzhen Stock Exchange
Huaxing	Huaxing Certified Public Accountants LLP
Garment	A general term for articles that decorate human body, including clothes, shoes, hats, socks, gloves, scarves, ties, bags, etc.
Direct sale	A model where the Company opens direct retail terminals, is responsible for the management of the terminal stores and bears all channel costs
Franchise	A model where the Company signs a franchise contract with enterprises or individuals up to certain certifications, granting them the right to run the Company's branded clothes by opening franchise stores within a certain period of time and region, while the Company provides corresponding guidance and support. The franchisee is responsible for the management and operation of the terminal store and bears channel expenses.
Joint operation	A model where the Company signs an agreement with the joint operation party (shopping malls, airports golf clubs) who provides the business premise, collects payments from and issues invoices to consumers, and settles with the Company after deducting a certain percentage from the sales revenue. This model is also called "store-within-a- store" in the industry, and the joint operation party allows the Company to renovate and display based on its own styles for brand image presentation and promotion.
Garment factory	Manufacturing enterprises that process fabrics and accessories into garments
Supplier	A collective term for fabric suppliers, accessory suppliers and garment factories

Terms and Definitions

Section II Company Profile and Key Financial Indicators

I. Company Information

Stock abbreviation	BYLF	Stock code	002832	
Stock exchange on which the shares are listed	Shenzhen Stock Exchange			
Chinese name of the Company	比音勒芬服饰股份有限公司			
Abbreviation of Chinese name of the Company	比音勒芬			
English name of the Company (if any)	BIEM.L.FDLKK Garment Co.,	Ltd.		
Abbreviation of English name of the Company (if any)	BIEM			
Legal Representative of the Company	Xie Bingzheng			
Registered address	No. 608 East Xingye Avenue, Nancun Town, Panyu District, Guangzhou City			
Postal code of registered address	511442			
Historical changes of the Company's registered address	Date of first registration: January 2, 2003; Registered address: Room 3001, Tianyu Garden, No. 138 Linhe Middle Road, Tianhe District, Guangzhou; Date of registration change: November 28, 2007; Registered address: All of No. 309 Xingye Avenue, Nancun Town, Panyu District, Guangzhou; Date of registration change: March 18, 2020; Registered address: No. 608 East Xingye Avenue, Nancun Town, Panyu District, Guangzhou.			
Office address	No. 608 East Xingye Avenue, Nancun Town, Panyu District, Guangzhou			
Postal code of office address	511442			
Company website	www.biemlf.com			
Email	investor@biemlf.com			

II. Contact Persons and Contact Methods

	Secretary to the Board	Representative of securities affairs
Name	Chen Yang	Chen Haihua
Address	No. 608 East Xingye Avenue, Nancun Town, Panyu District, Guangzhou	No. 608 East Xingye Avenue, Nancun Town, Panyu District, Guangzhou
Tel	020-39952666	020-39952666
Fax	020-39958289	020-39958289
Email	investor@biemlf.com	investor@biemlf.com

III. Information Disclosure and Location for Inspection of Documents

Website of the stock exchange on which the annual report is published	Shenzhen Stock Exchange (http://www.szse.cn)
Name and website of the media on which the annual report is	Securities Times, Shanghai Securities News, China Securities

published	Journal, Securities Daily, and http://www.cninfo.com.cn
Location for inspection of the annual report	Shenzhen Stock Exchange, Office of the Board of Directors

IV. Historical Changes of the Company's Registration Information

Unified Social Credit Code	914401017462725710
Changes in the Company's main businesses since listing (if any)	None
Changes of controlling shareholder (if any)	None

V. Other Relevant Information

CPA firm engaged by the Company

Name	Huaxing Certified Public Accountants LLP	
Office address	Floor 7-9, Block B, Zhongshan Building, No. 152 Hudong Road, Gulou District, Fuzhou City, Fujian Province	
Name of signing accountants Chen Danyan, He Ting		

Sponsor engaged by the Company to fulfill continuous supervision obligation during the reporting period

 $\hfill \square Applicable \quad {\begin{subarray}{c} \hline \end{subarray}} Not applicable \end{subarray}$

Financial advisor engaged by the Company to fulfill continuous supervision obligation during the reporting period

 \square Applicable \square Not applicable

VI. Main Accounting Data and Financial Indicators

Whether the Company needs to perform retrospective adjustment or restatement of accounting data for previous years

□ Yes ⊠No

	2022	2021	Changes over last year	2020
Revenue (RMB)	2,884,841,760.82	2,719,989,257.14	6.06%	2,303,326,211.84
Net profit attributable to shareholders of the listed company (RMB)	727,597,822.61	624,541,483.00	16.50%	498,822,424.55
Net profit attributable to shareholders of the listed company after deducting non- recurring profit and loss (RMB)	670,578,894.32	580,283,266.50	15.56%	463,280,686.95
Net cash flow from operating activities (RMB)	942,236,033.82	897,523,638.07	4.98%	636,849,599.20
Basic earnings per share (RMB/share)	1.28	1.15	11.30%	0.95
Diluted earnings per share (RMB/share)	1.28	1.15	11.30%	0.94
Weighted average return on equity	19.35%	21.73%	-2.38%	22.97%
	End of 2022	End of 2021	Changes over the end	End of 2020

			of last year	
Total assets (RMB)	5,578,885,921.48	4,862,956,852.42	14.72%	3,748,598,697.97
Net assets attributable to shareholders of the listed company (RMB)	4,130,033,512.93	3,245,441,596.49	27.26%	2,416,825,789.61

The lower of the net profits before and after deducting the non-recurring profit and loss in the most recent three accounting years is all negative, and the audit report of the most recent year shows that the Company's ability to continue operations is uncertain

 \square Yes \blacksquare No

The lower of the net profits before and after deducting the non-recurring profit and loss is negative

 \square Yes \square No

VII. Difference in Accounting Data under Domestic and International Accounting Standards

1. Net profit and net asset differences under International Financial Reporting Standards (IFRS) and Chinese Accounting Standards (CAS)

□ Applicable ☑Not applicable

There is no such differences during the reporting period

2. Net profit and net asset differences under foreign accounting standards and Chinese Accounting Standards (CAS)

 $\hfill \square Applicable \quad \boxdot Not applicable$

There is no such differences during the reporting period

VIII. Major Financial Indicators by Quarter

Unit: RMB

	Q1	Q2	Q3	Q4
Revenue	810,420,572.37	502,820,028.70	911,552,297.05	660,048,862.70
Net profit attributable to shareholders of the listed company	212,692,757.27	82,131,719.86	278,666,725.94	154,106,619.54
Net profit attributable to shareholders of the listed company after deducting non- recurring profit and loss	201,656,919.76	63,812,113.24	268,496,069.34	136,613,791.98
Net cash flows from operating activities	466,607,840.66	50,446,630.57	273,682,048.04	151,499,514.55

Whether there are significant differences between the above-mentioned financial indicators or its total number and the relevant financial indicators disclosed in the Company's quarterly reports and semi-annual report

 \square Yes \blacksquare No

IX. Non-recurring Items and Amounts

☑ Applicable □ Not applicable

Item	Amount in 2022	Amount : 2021	A mount in 2020	Description
Item	Amount in 2022	Amount in 2021	Amount in 2020	Description
Gains or losses from the disposal of non- current asset (including the write-off that accrued for impairment of assets)	1,757,902.41	-411,065.65	-54,727.43	
Governmental grants reckoned into current profits/losses (excluding grants enjoyed in quota or ration according to national standards, which are closely relevant to the Company's normal business)	23,247,374.45	14,577,835.79	19,663,426.38	
Gains or losses from debt restructuring		104,009.33		
Gains or losses from changes in fair value of financial assets and financial liabilities held for trading, and investment income from the disposal of financial assets and financial liabilities held for trading and available-for-sale financial assets, excluding the effective hedging business related to the normal operation of the Company	5,219,168.76	3,424,832.00	425,333.33	
Reversal of write-down for receivables whose impairment was tested individually		1,944,412.53		
Other non-operating revenue and expenses except for the aforementioned items	441,307.62	-4,924,109.89	-980,592.68	
Other profit and loss items that qualify the definition of non- recurring profit and	39,121,856.42	38,711,860.90	24,501,459.48	

Unit: RMB

loss				
Less: Influence of income tax	12,768,681.37	9,169,558.51	8,013,161.48	
Total	57,018,928.29	44,258,216.50	35,541,737.60	

Details of other profit and loss items that qualify the definition of non-recurring profit and loss:

 \square Applicable \square Not applicable

During the reporting period, the Company had RMB 39,121,856.42 of other profit and loss items that qualify the definition of non-recurring profit and loss, which were the income from wealth management products.

Descriptions where the Company defines any non-recurring profit and loss items listed in the No. 1 Explanatory Announcement on Information Disclosure of Companies Offering Securities to the Public—Non-recurring Profit and Loss as recurring profit and loss items during the reporting period

 \Box Applicable \square Not applicable

The Company did not define any non-recurring profit and loss items listed in the No. 1 Explanatory Announcement on Information Disclosure of Companies Offering Securities to the Public—Non-recurring Profit and Loss as recurring profit and loss items during the reporting period.

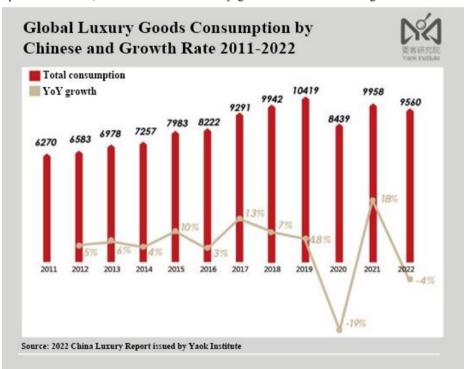
Section III Discussion and Analysis of the Management

I. Status of the Industry to Which the Company Belongs during the Reporting Period

The Company shall comply with the information disclosure requirements on the textile and garment-related industries as stipulated in the SZSE Guidelines No. 3 for the Self-discipline and Supervision of Listed Companies — Industry Information Disclosure.

1. With the continued recovery of the global luxury goods market, the domestic luxury goods market is growing strongly.

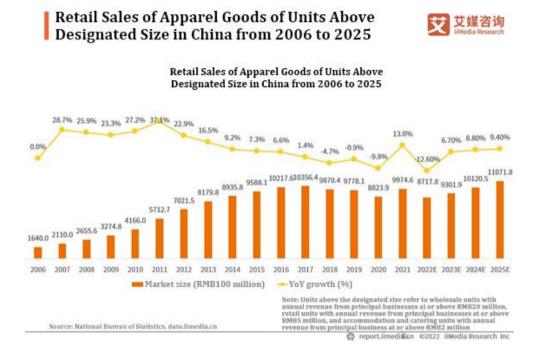
In 2022, the global luxury goods market showed continued recovery and reached a value of RMB2.545 trillion, an increase of 17% year-on-year. The fast growth has been especially represented in leading luxury brands, with the average market size up by more than 30% compared with 2019. Pursuant to the *2022 China Luxury Report* published by Yaok Institute, a professional research and consulting organization in the field of China's high-end consumption, the Chinese luxury market (i.e. at home and abroad) reached RMB956 billion in 2022, contributing a 38% share of the global luxury market. Chinese people remain the most important force in global luxury consumption. Meanwhile, the domestic sales of luxury goods demonstrated a strong momentum.



2. Chinese garment companies are developing towards the high-end and brand-oriented trend, and there is broad room for high-end brands and brands with high quality/price ratio.

China has experienced several decades of fast economic development, and the consumption level of Chinese residents has improved significantly, laying a solid foundation for the development of the garment industry. According to the *Investigation and Analysis Report on the Development and Consumption Trend of China's Garment Industry 2022-23* recently released by the iiMedia Research, the retail sales of apparel goods of enterprises above designated size in China reached RMB997.46 billion in 2021. Under the boost of the *Outline of the 14th Five-Year Plan for Textile Industry* and other policies to promote the development and consumption of the clothing industry, sales of the clothing market improved significantly in 2021. Pursuant to data of the

National Bureau of Statistics, the cumulative retail sales of apparel goods of enterprises above designated size were RMB189.48 billion in January and February 2023, up by 6.4% year-on-year; the growth rate is 14.1 percentage points higher than that of 2022. In the future, China's garment companies will continue to develop towards a high-end and branded trend and will be further recognized by consumers. It is expected that the retail sales will reach RMB1.10718 trillion in 2025.



In addition, with enhanced comfort and design, domestic upmarket menswear brands are increasingly accepted by the market, so they have accelerated the pace to open up more stores. With the gradual recovery, there will be huge market space for domestic upmarket menswear brands with strong product quality, high brand recognition, and continuously upgraded channel formats.

3. With the rise of outdoor sports, high-end outdoor apparel brands experience a massive surge.

In recent years, under the influence and boost of various factors, short-distance tours around the local area have been booming, driving the surge of outdoor sports such as mountaineering, hiking, cycling, Frisbee, camping, and land surfing. The camping industry registered a growth rate of 22.2% and 62.5% in 2020 and 2021, respectively. In 2022, the camping market grew 18.6% to RMB35.46 billion. According to the *Report on China's Camping Industry Status and Consumption Behavior 2021-22* published by iiMedia Research, the core market size of China's camping economy is expected to reach RMB248.32 billion in 2025, which will drive the entire market size to RMB1.44028 trillion.

In November 2022, the Ministry of Culture and Tourism of the P.R.C., in joint efforts with other departments, promulgated the *Guiding Opinions on Promoting the Healthy and Orderly Development of Camping Tourism and Leisure*, which proposes an objective of RMB3 trillion for the outdoor sports industry in 2025, thereby hitting the "accelerator" for outdoor activities.

Data of LeadLeo Research Institute shows that China's new middle class has swollen from 53 million in 2010 to 400 million. According to a survey conducted by DT Finance, 86% of the new middle class participates in outdoor activities in daily life, of which 66.2% are regular outdoor goers. As a result, with the rise of outdoor sports and the increase of the new middle class, the concept of high-quality and refined consumption will drive the massive surge of upmarket outdoor apparel brands.



4. As Gen Z appears on the horizon, casual wear, sports wear and "China-chic" styles enjoy high popularity.

In accordance with the *Investigation and Analysis Report on the Development and Consumption Trend of China's Garment Industry 2022-23* released by the iiMedia Research, the young and middle-aged and Gen Z constitute the main consumers of China's garment industry, accounting for 84.8% in total. The top three apparel styles preferred by Chinese consumers are casual wear, sportswear, and what's trending in the season, taking up 59.5%, 45.6% and 29.0%, respectively.

As the per capita disposable income of Chinese residents and the proportion of urban population increase year by year, a higher proportion of Gen Z lives in cities, who are characterized by better material conditions, greater spending power, higher values and stronger brand viscosity. They have a greater acceptance of "China-chic" brands. "China-chic" products are embedded with the attributes of traditional Chinese cultural IPs, which have attracted a large number of new-generation consumers, with increasingly higher influence in the apparel industry.

During the reporting period, there were no significant changes to national taxation, import and export policies that would exert a significant impact on the Company against the industry to which the Company belongs.

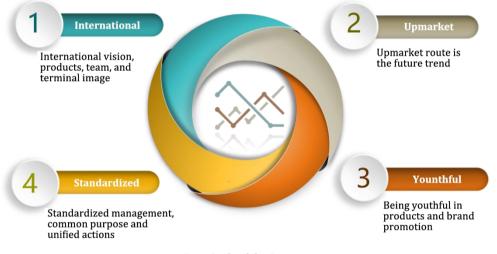


II. Principal Businesses of the Company during the Reporting Period

The Company shall comply with information disclosure requirements on the textile and garment-related industries as stipulated in the SZSE Guidelines No. 3 for the Self-discipline and Supervision of Listed Companies — Industry Information Disclosure.

(I) Principal Businesses

BIEM.L.FDLKK Garment Co., Ltd. mainly engages in garment research and design, brand promotion and digital operation, marketing network construction and supply chain management. Adhering to the positioning of a high-end fashion sportswear brand, the Company focuses on its principal businesses. The Company has established a core value of "one dedication and three haves", i.e. dedication to principal business and continuous innovation, and having passion, resilience and responsibility, and has defined being "international, upmarket, youthful and standardized" as its goals in the current stage. It is dedicated to meeting the multi-scenario dressing needs of the elites for the pursuit of a refined and beautiful life, with a brand design concept of "three highs and one innovation", i.e. "high quality, high taste, high technology and innovative spirit". Upholding the mission of "continuously creating values for consumers", the Company aims to build a century-old, world-renowned clothing group.



Four Gaols of the Company

The Company focuses on the garment sector and implements a multi-brand strategy. Priority is given to the cultivation of core competitiveness, so as to build a leading brand in the sector. Currently, the Company owns three brands: BIEM.L.FDLKK, Golf Fashion and CARNAVALDE VENISE.



Focusing on high-end casual sportswear market



Focusing on high-end fashion sportswear market



Focus						travel
	aj	ppa	arel	marl	κet	

1. BIEM.L.FDLKK brand

The BIEM.L.FDLKK brand targets at the segment combining golf and fashionable and casual life. Continuous product innovation, brand power enhancement, and channel expansion have driven the high growth of the brand. The Company intends to build it into

an upmarket casual sportswear brand. The BIEM.L.FDLKK brand comprises Life series, Fashion series, and Palace Culture series.

(1) Life series



BIEM.L.FDLKK Life series

The Life series adopt internally-renowned fabrics and accessories, ultimate craftsmanship and brilliant designs to ensure high quality and high taste. The series target at consumers who are keen on casual, comfortable, low-key and luxurious clothing, and pay attention to their own image and influence.

(2) Fashion series



BIEM.L.FDLKK Fashion series

The Fashion series integrate elements of international trends and use high-quality fabrics and acme tailoring to ensure the fashion sense and quality of the products. The series target at young consumers with a taste for personality and accessible luxury.

(3) Palace Culture series co-branded with the Forbidden City




BIEM.L.FDLKK Palace Culture series

The Palace culture of the Forbidden City is a symbol of nobility and classics, which has withstood the changes of the times with endless new vitality. Golf is the representative of aristocratic culture. The Company combines the design essence and spiritual charm of the two and gives them a new taste and charm with quality craftsmanship, to show the national confidence of contemporary Chinese people. Under continued, in-depth cooperation with the Palace culture of the Forbidden City and the intangible cultural heritage of Su embroidery, the Company has successively launched a series of co-branded products, including "Zhen Dou Yi Ni" (the Emperor is at your service), "Tian Guan Ci Fu" (heaven official's blessing), "Fu Lu Shou" (three gods of fortune, prosperity and longevity), "Feng Tian Cheng Yun" (Mandate from Heaven), "Rui Hu You Fu" (tiger sending blessing), and "Yu Tu Chao Yuan" (rabbit paying respect to the moon at the beginning of the New Year). These joint products bring trendy clothes with signature Chinese styles to consumers.

2. Golf Fashion brand

The Golf Fashion brand is positioned as a high-end fashion sportswear. Using the world's leading functional fabrics and integrating characteristics of golf and other outdoor sports into design, the products boast both functionality and comfort. Target consumers are enthusiasts of golf and other outdoor sports who value sports, fashion and functionality.



Golf Fashion brand

The Golf Fashion brand is derived from the Company's high-end fashion series and adheres to the style of being "young, fashionable and innovative". Under the leadership of the new Korean designer, the fashion sense of the brand has been improved and SKUs have been enriched. The Company has opened separate stores for the Golf Fashion brand, which will further enhance the consumption experience of high-end consumers for fashionable sportswear.

3. CARNAVAL DE VENISE brand

The CARNAVAL DE VENISE brand () is positioned to tap the blue ocean market of vacation and travel apparel, focusing on matching clothes for families and couples. Focusing on a segmented market, the products can satisfy the multi-scenario dressing needs of middle-class consumers in high-quality travels. It is hoped that when people think of vacation travel apparel, CARNAVAL DE VENISE would be the first to pop up in their minds.

During the reporting period, the CARNAVAL DE VENISE brand () furthered cooperation with Snoopy and added the Doraemon series, a well-known Japanese IP. In the future, the Company will launch more designer joint series and



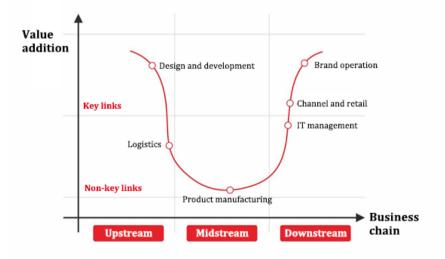
cross-brand joint series, to meet the demands of middle-class consumers for themed and cultural products.

CARNAVAL DE VENISE (^{CARMAL CE VENI}) 2023 Spring/Summer Collection

(II) Business models of the Company

1. Operation model: committed to high value-added links on the business chain such as product design and development and brand operation

As the operator of a domestic high-end fashion sportswear brand, the Company adopts the "dumbbell" business model; that is, it focuses on the core upstream links with high value addition such as product design and development, brand operation, development and control of sales channels, and outsources links of low value addition such as production, transportation and distribution. Such a business model takes on the "U-shaped smile curve" with division of labor in the industry chain as the horizontal axis and value addition as the vertical axis.

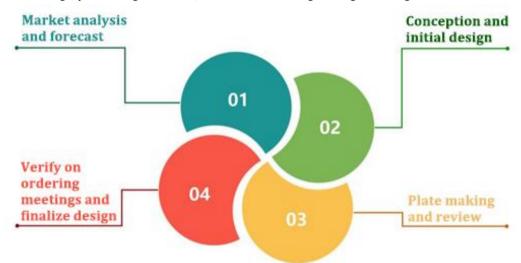


U-shaped smile curve

2. Design and development model: building high-end, differentiated products with ingenuity and craftsmanship

Adhering to the product design and development concept of "three highs and one innovation", i.e. high quality, high taste, high technology, and innovative spirit, the Company improves the taste and cultural connotations of products through fabric innovation, process innovation, plate innovation, and crossover design innovation. It strives to offer consumers with high-value products and meet their differentiated demands in consumption upgrading.

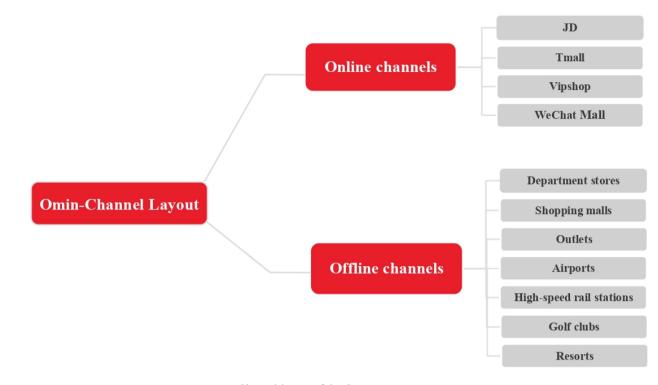
The product design and development process of the Company mainly comprises four stages: market data analysis and forecast, conception and initial design, plate making and review, verification on ordering meetings and design finalization



3. Sales model: online + offline omni-channel layout

The Company mainly adopts a sales model of direct sales plus franchise, and it boasts obvious advantages in offline channels. The stores of the Company are divided into company-operated stores and franchise stores. Currently, the Company mainly sets up company-operated stores in the first- and second-tier cities and franchise stores in other cities.

Meanwhile, the Company makes active deployments in digital new retail channels, and has opened flagship stores on Tmall, JD and Vipshop. Livestream shopping and recommendations on Xiaohongshu (Little Red Book), TikTok and WeChat mini-programs are also utilized to tap customers with high stickiness and products with high repurchase rates. An omni-channel layout has been built with the integration of offline and online channels.



Channel layout of the Company

(III) Status of the Company in the industry

1. Taking up the largest market share for five consecutive years, T-shirts have become a super category of the Company.

According to a statistical survey on T-shirt sales of national large-scale retail enterprises conducted by the China General Chamber of Commerce and the China National Commercial Information Center, the comprehensive market share (weighted average of market share by volume and market coverage) of BIEM T-shirts dwarfed other brands of the same category for five consecutive years (2018-2022). Judging from the sales volume for five consecutive years, T-shirts have become a super category of the Company.




From 2022 onwards, the Company started to tap the advantages of the category and implemented strategic upgrading under the driving of a single category, with a view to building itself into the "T-shirt Expert". This could facilitate the further open-up of market space. In accordance with data of the *Report on Market Panoramic Survey of China's T-shirt Industry and Investment Evaluation 2020-2025* published by ACADEMIA SINICA, billions of T-shirts are sold each year worldwide. As a major consumption market of T-shirts, China consumes more than 3 billion T-shirts annually. When China's per capita GDP exceeded US\$3,000, people would raise higher demands for apparels' quality and taste. Therefore, high-end T-shirts will occupy greater



market space.

2. Golf Fashion series rank first in overall market share for six consecutive years (2017-2022).

According to a statistical survey on national large-scale retail enterprises conducted by the China General Chamber of Commerce and the China National Commercial Information, the Company's Golf Fashion series ranked the first in comprehensive market share (weighted average of market share by volume and market coverage) among the same category in 2022, which has been maintained for five consecutive years (2017-2022).



In 2022, the Company opened independent stores and initiated independent operations for high-end sports series. Positioned as high-end fashion sportswear, the Golf Fashion series aim to provide high-value experience to enthusiasts of golf and other outdoor sports who value fashion and functionality. Opening independent stores for the series could further enhance the experience of high-end consumers toward fashion sportswear.

3. Continue to sponsor the China National Golf Team and firmly occupy the leading position in the domestic professional golf apparel market.

The Company and the China National Golf Team embarked on a journey of partnership in 2013. Now, eight years later, the two

parties have renewed the sponsorship for another eight years. The Company continuously provides professional training and competition uniforms for the national team with constant innovations and the craftsmanship spirit. The uniforms have witnessed Chinese national confidence and Chinese brand confidence in international competitions such as the Olympic Games and the World Cup. This is our way of contributing to China's golf industry. In 2022, BIEM.L.FDLKK researched and designed uniforms for the national team to help them prepare for the Hangzhou Asian Games. Next, the Company will design new five-star uniforms for the national team to help them compete in the Paris 2024 Olympics and win glory for the country.



Themed photos featuring the China National Golf Team and BIEM.L.FDLKK products shot at the 73th anniversary of the founding of the People's Republic of China

Celebrating the motherland's birthday in the name of youth and passion, and demonstrating the national responsibility of a highend sportswear brand

III. Analysis of Core Competitiveness

(I) Competitiveness in respect of brand: differentiated brand positioning + golf gene + multi-brand strategy

In terms of brand positioning, the Company has accurately grasped the form and spirit of the golf sport and golf apparel. The products give a distinct golf visual cognition to consumers. The Company, with the spirit of craftsmanship, has showcased the "sunshine, healthy, and self-confidence" culture of the golf sport in its products. By advocating the healthy and slow life concept of golf, it has formed a unique brand tonality in terms of brands, products, styles and culture with differentiated positioning. Golf culture has become the cultural gene of the Company's brands. After years of accumulation, the Company has forged an image of a differentiated "big brand" in the minds of consumers.

Through the multi-brand development and differentiated market positioning strategy, the Company continues to focus on quality segmented markets. The BIEM.L.FDLKK brand has formed a comprehensive and quality product system that comprises the Life series, Fashion series and Palace Culture series. The brand provides fashionable and trendy products with signature Chinese

elements to meet the differentiated needs of consumers in different scenarios.

The Golf Fashion brand targets at the professional golf apparel segment and digs deep into potentials of the high-end casual sportswear market with professional, youthful and fashionable products.

The CARNAVAL DE VENISE brand () focuses on the vacation travel market. The Company intends to build a new brand worth tens of billions that would pop up in the minds of consumers whenever they think of vacation travel apparel.



BIEM.L.FDLKK Brand Ambassador-Wu Zun

(II) Competitiveness in respect of products : innovation driven + three "highs" + proficient design and development team

Products are the core of brands while quality is the lifeline of brands. Adhering to the product design and development philosophy of "three highs and one innovation", i.e. high quality, high taste, high technology, and innovative spirit, the Company strives to offer "three highs" products to consumers through innovation and pursuit of high-quality fabrics, bright colors, novel styles and fine workmanship. In order to ensure product quality, the Company insists on strictly selecting high-grade and high-performance fabrics and maintains stable cooperative relations with renowned fabric suppliers in Italy, South Korea and Japan that are also partners of international top brands. Technical and R&D staff of the Company regularly communicated with fabric suppliers. Sometimes, joint efforts are made to conduct targeted development based on style characteristics of the Company's products.

The Company is equipped with a high-quality design and development team, who have years of experience in the design of luxury brands and golf apparel series of international well-known brands. They are highly proficient in aspects like design concepts, color application, process design and performance, fabric processing and grasping, etc. When it comes to design, priority is given to the use of new technologies, new techniques and high-tech fabrics. Under the guidance of cross-border design concepts, sports elements, leisure elements and fashion elements are fused to achieve the unity of functionality and aesthetics. Each year, the Company's design department will come up with over a thousand designs, which is a testimony to its strong R&D and design capabilities. Up to now, the Company has 143 invention patents and utility model patents. In the future, the Company will continue to increase investment in research and development and continuously improve the competitive edges of its products through fabric innovation, plate optimization, design breakthroughs and cultural empowerment.

(III) Competitiveness in respect of channels: quality offline channels + digital new retail

The Company has built a marketing network with coverage of all models featuring "quality offline channels + digital new retail". Wherein, the quality offline channels have covered high-end department stores, shopping centers, airports, high-speed rail hubs and golf courses throughout the country. As of December 31, 2022, the Company's marketing network has made presence in 31 provinces, autonomous regions and municipalities, including core business districts, high-end department stores, airports, wellknown golf clubs, etc. The number of stores at the end of 2022 reached 1191, up by 91 compared with the end of 2021, of which 579 were company-operated stores and 612 were franchise stores.

Moreover, in terms of digital new retail, the Company actively deploys online channels and carries out in-depth cooperation with e-commerce platforms. Through livestreaming platforms, it steers quality VIP customers from offline to online. An "offline + online" channel layout could provide consumers with more choices and more convenient services.

(IV) Competitiveness in respect of marketing: integrated marketing + precision marketing

The Company, closely focusing on main target consumer groups, implements integrated marketing from commodity planning, product design, terminal visual image, and window advertising to product display, brand endorsement and planning of marketing activities. As products of the Company are positioned at high end, the Company has analyzed the habits of target consumer groups and adopted a series of new media marketing measures thereupon. A matrix of measures including celebrity endorsement, sports competition sponsorship, entertainment marketing, event marketing, and contribution to public welfare activities were implemented, to continuously enhance brand awareness and reputation.



(V) Competitiveness in respect of management: long-term stable team + experienced management

The Company boasts a management team with rich experiences, consistent philosophy, aggressiveness, dedication and perseverance. They have a deep and thorough understanding of China's golf apparel culture and market. Core executives have been granted shares of the Company, thereby guaranteeing the stability and sustained development of the management. Meanwhile, with years of experience in the industry, the management has a rather clear idea about the Company's positioning, development strategies and management improvement. The Company has established a business process catering to brand and corporate operations, a terminal management system with strong control, a supply chain system with fast responses, and a standardized decision-making and execution mechanism over years of development. All these could ensure its healthy and fast development.

IV. Analysis of Principal Businesses

1. Overview

(I) Financial performances

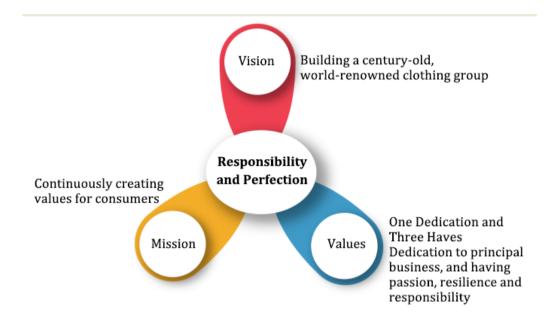
During the reporting period, the Company recorded a total revenue of RMB2.885 billion, an increase of 6.06% over the previous year. The operating profit and total profit were RMB855 million and RMB856 million, respectively, up by 15.93% and 16.78%, respectively, over the previous year. In addition, the Company posted a net profit attributable to shareholders of the listed company of RMB728 million and basic earnings per share of RMB1.28, a YoY increase of 16.5% and 11.30%, respectively. Overall, the Company maintained steady growth during the reporting period.



(II) Operations

1. Strengthen the construction of corporate culture and gradually internalize "responsibility and perfection" into behavior guidelines and standards.

Adhering to the vision of "building a century-old, world-renowned clothing group" and the mission of "continuously creating values for consumers", the Company has established a corporate value of "one dedication and three haves", i.e. dedication to principal business and continuous innovation, and having passion, resilience and responsibility. In addition, it has defined its core culture as "responsibility and perfection". During the reporting period, the Company continued to strengthen the construction of corporate culture and gradually internalized "responsibility and perfection" into behavior guidelines and standards, thereby laying the foundation for its long-term development.



BIEM.L.FDLKK Corporate Culture

2. Focus on T-shirts and build the "first T-shirt brand" that would pop up in the minds of consumers whenever they think of T-shirts.

During the reporting period, based on its own advantages, the Company has launched a strategic upgrade plan of driving development with a single category. By introducing the new slogan "BIEM.L.FDLKK, T-shirt Expert", the Company focuses on the T-shirt category and hopes to build itself into the "first T-shirt brand" that would pop up in the minds of consumers whenever they think of that category. This could help the Company to further open up market space. In 2022, the Company launched an integrated marketing campaign for collared T-shirts and the T-shirt Festival activity. Through such activities as the creation of bestsellers, brand festivals, and online-offline integrated marketing, collared T-shirts have become a top-selling item of the Company. According to the statistical data of China General Chamber of Commerce and the China National Commercial Information Center, T-shirts of the Company have taken up the first place in comprehensive market share (weighted average of market share by volume and market coverage) for five consecutive years (2018-2022). T-shirt has become a super category of the Company.



3. Establish the Golf BU to seize the high-end fashion sports wear market.

With the rise of outdoor sports and the support of a series of state policies, the domestic upmarket sportswear market has become a new opportunity. During the reporting period, the Company spun off the original high-end sports series into the Golf Fashion brand and established the Golf BU accordingly with independent operations. Positioning at a style of being "young, fashionable and innovative", the Golf Fashion brand aims to offer high-value experience for golf enthusiasts who value sports, fashion and functionality.

4. Continue to team up with the Forbidden City and explore the Palace Culture IP to shape the core of brand culture.

During the reporting period, the Company continued to co-brand with the Forbidden City to further explore the Palace Culture IP. On August 23, 2022, BIEM.L.FDLKK and Mr. Zhang Xue, the inheritor of intangible cultural heritage Su embroidery craft, concluded a 12-year agreement to jointly create trending high-end products with Chinese cultural characteristics. In the autumn of 2022, the two parties added another series to the Palace Culture IP — "Rui Hu You Fu" (tiger sending blessing).



The Company, through continued cooperation with the Palace Culture IP of the Forbidden City and Mr. Zhang Xue, intends to launch trendy clothes with oriental charm under the inspiration of the traditional culture and Palace elements. The clothes become a language to tell the story of "China-chic" such that consumers can feel the charm of traditional Chinese culture. In addition, this could help shape the cultural core of the Company's brands.

5. Build products of "three highs" quality and differentiation with craftsmanship spirit.

The Company continued to invest highly into product research and development during the reporting period. Efforts have been made to integrate international high-quality fabric resources, introduce outstanding R&D and design talents both at home and abroad, and foster a designer team with an international horizon. With craftsmanship, every product is endowed with "high quality, high taste and high-tech content". The Company strives to create scarce, differentiated and high-end products through constant innovations and pursues excellence in every piece of clothes by pooling resources throughout the world.

In the winter of 2022, the Company again teamed up with French design master SAFA SAHIN and jointly launched the Dad Shoes 2.0 series. As a continuation of the classics but with innovations, the new series adopt contrasting colors and splicing designs of different materials and bring a new wearing experience to consumers.

In 2022, the Company continued to upgrade the monogram patters and incorporated golf and green flag elements into its signature "BG" letters. There are infinite possibilities for the combinations of golf elements and the "BG" letters. By fusing brand features and classic imprinting techniques, combined with exquisite weaving details and matching sports style tailoring, the products can inherit the classics while setting trend with subtle changes. The Company intends to build the series into a super symbol of high-end brands that can continuously inject new cultural genes into brands.



BIEM.L.FDLKK x SAFA SAHIN Dad Shoes

6. Continue to consolidate brand power, enhance brand awareness and reputation, and demonstrate the glamor of a national brand.

In 2022, in order to deepen the core of brand culture and enhance brand influence, the Company conducted strategic upgrade. A variety of initiatives were taken, such as focusing on the core category of T-shirts, defining the new slogan of "BIEM.L.FDLKK, T-shirt Expert", and implementing a multi-pronged approach including event promotion, advertising, entertainment marketing, event marketing, etc.

(1) Event promotion: promoting brand influence through multiple channels and dimensions

1) Mr. Xie Bingzheng, Chairman of the Board, was invited to a program of CCTV Finance and told the story behind the growth of both revenue and net profit in eleven consecutive years.

On May 20, 2022, Chairman of the Company Mr. Xie Bingzheng appeared on "Finance Interview · Reading Financial Reports", a program of CCTV Finance. Being aired on the national authoritative media has further elevated the credibility and authority of the Company.



2) Strengthen the construction of culture -based brand spirit.

During the reporting period, the Company joined forces with the Forbidden City and Mr. Zhang Xue, the inheritor of intangible cultural heritage Su embroidery, and created the Palace Culture series under the inspiration of the traditional culture and Palace

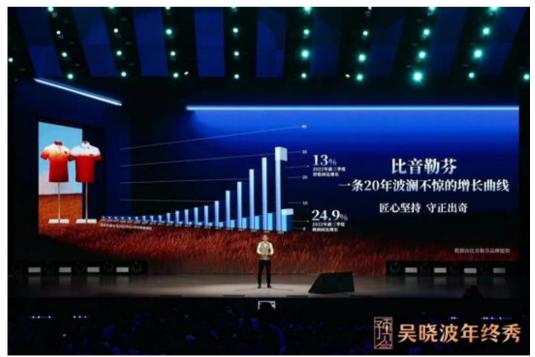


elements. The clothes become a language to tell the story of "China-chic". Meanwhile, the Company cemented a 12-year agreement with Mr. Zhang Xue, to convey the beauty of traditional Chinese culture with works and craftsmanship of masters.

3) Hold fast to tradition while being innovative, win over time and achieve high growth across cycles with long-term

insistence.

On December 30, 2022, Wu Xiaobo, a well-known financial expert, made an in-depth analysis of BIEM.L.FDLKK in his year-end show, believing that the reason for BIEM.L.FDLKK's high growth across cycles in 20 years was long-term insistence on tradition and innovation.



4) Strengthen bonds with VIPs using emotion as the link.

The Company launched the country's first salon themed on the intangible cultural heritage Su embroidery in 2022. Mr. Zhang Xue,

the inheritor of Su embroidery, was invited to the site to demonstrate the skills and techniques of Su embroidery. Such activities could create exclusive royal cultural experience and thereby deepen the core of its cultural spirit.



5) Enhance consumer experience and brand stickiness with creative activities.

In the first half of 2022, the Company held the "Making Leather by Hand" activity in stores across the country. A variety of VIP activities at terminal stores have enhanced consumer loyalty.



(2) Entertainment marketing: comprehensively consolidating brand awareness and reputation via the matrix of celebrities and KOLs

During the reporting period, the Company carried out in-depth cooperation with a number of celebrities including Wang Yaoqing, Wu Xuanyi, Wu Zun, Li Xiaoran, and Liu Mintao, and worked with well-known fashion media such as *Shang Cheng Shi* and *Voyage* to improve brand awareness and disseminate the elite dressing culture. The linkages of multiple dimensions including celebrity matrix communication, celebrity endorsement, and celebrity street style photos have enhanced brand reputation and popularity.


1) Promote brand influence through the matrix communication of celebrities.



2) Promote brand recognition through recommendations of KOLs from various dimensions and channels especially knowledge KOLs and dressing KOLs.

During the reporting period, the Company further improved the KOL matrix on social media platforms such as Xiaohongshu and

TikTok. Diversified topics on social media and a large number of UGC contents could attract the attention of more users, especially the young people.



3) Enhance brand influence and popularity through cooperating with popular films and TV drams such as *The Lion's* Secret.



(3) Enhance brand exposure by increasing advertising efforts.

In 2022, the Company increased advertising efforts on high-speed rail. Through screens at railway stations and on trains, the Company is able to convey its brand concepts and cultural values to hundreds of millions of users, thereby increasing brand exposure.



(4) Event marketing: digging deep in the golf category and further consolidating brand positioning

The Company has continuously consolidated its brand status by helping the national team prepare for international events such as

Hangzhou Asian Games and cooperating with a number of well-known domestic amateur events.



2. Revenue and cost

(1) Composition of revenue

					Unit: RMB		
	202	22	202				
	Amount	Proportion in revenue	Amount	Proportion in revenue	YoY changes		
Total revenue	2,884,841,760.82	100%	2,719,989,257.14	100%	6.06%		
By industry							
Garment and apparel	2,884,841,760.82	100.00%	2,719,989,257.14	100.00%	6.06%		
By product							
Tops	1,262,647,306.22	43.77%	1,155,253,965.36	42.47%	9.30%		
Bottoms	613,119,968.34	21.25%	577,413,010.84	21.23%	6.18%		
Jackets	761,869,806.27	26.41%	760,953,959.00	27.98%	0.12%		
Others	247,144,658.56	8.57%	226,323,052.12	8.32%	9.20%		
Revenue from other businesses	60,021.43	0.00%	45,269.82	0.00%	32.59%		
By region							
Northeast China	285,802,804.81	9.91%	257,702,259.73	9.47%	10.90%		
North China	455,529,568.34	15.79%	438,055,235.73	16.11%	3.99%		
East China	558,880,108.12	19.37%	509,188,940.50	18.72%	9.76%		
South China	571,773,995.27	19.82%	599,071,826.19	22.02%	-4.56%		
Central China	234,916,443.89	8.14%	199,039,149.25	7.32%	18.03%		
Northwest China	132,822,171.31	4.60%	140,100,579.39	5.15%	-5.20%		
Southwest China	477,160,024.28	16.54%	454,255,647.71	16.70%	5.04%		
E-commerce	167,956,644.80	5.82%	122,575,618.64	4.51%	37.02%		
By sales model							
Online sale	167,956,644.80	5.82%	122,575,618.64	4.51%	37.02%		
Direct sale	1,779,943,248.67	61.70%	1,914,079,312.33	70.37%	-7.01%		
Franchise sale	936,941,867.35	32.48%	683,334,326.17	25.12%	37.11%		

(2) Industries, products, regions or sales models that accounted for over 10% of the Company's revenue or operating profit

 \square Applicable \square Not applicable

The Company shall comply with information disclosure requirements on the textile and garment-related industries as stipulated in the SZSE Guidelines No. 3 for the Self-discipline and Supervision of Listed Companies — Industry Information Disclosure.

Unit: RMB

	Revenue	Cost of revenue	Gross profit margin	YoY changes of revenue	YoY changes of cost of revenue	YoY changes of gross profit margin		
By industry								
Garment and apparel	2,884,841,760.82	652,016,624.24	77.40%	6.06%	2.82%	0.71%		
By product	By product							
Tops	1,262,647,306.22	253,822,996.18	79.90%	9.30%	5.60%	0.71%		
Bottoms	613,119,968.34	124,278,398.85	79.73%	6.18%	6.74%	-0.11%		
Jackets	761,869,806.27	183,833,850.51	75.87%	0.12%	-3.40%	0.88%		
Others	247,144,658.56	90,081,378.70	63.55%	9.20%	3.48%	2.01%		
Revenue from	60,021.43		100.00%	32.59%				

other businesses						
By region						
Northeast China	285,802,804.81	68,013,238.57	76.20%	10.90%	3.24%	1.76%
North China	455,529,568.34	90,796,796.40	80.07%	3.99%	3.56%	0.08%
East China	558,880,108.12	108,188,132.90	80.64%	9.76%	1.80%	1.51%
South China	571,773,995.27	140,865,110.31	75.36%	-4.56%	1.02%	-1.36%
Central China	234,916,443.89	52,149,408.42	77.80%	18.03%	9.32%	1.77%
Northwest China	132,822,171.31	25,617,061.98	80.71%	-5.20%	-10.50%	1.14%
Southwest China	477,160,024.28	104,956,701.00	78.00%	5.04%	6.65%	-0.34%
E-commerce	167,956,644.80	61,430,174.66	63.42%	37.02%	2.13%	12.49%
By sales model						
Online sale	167,956,644.80	61,430,174.66	63.42%	37.02%	2.13%	12.49%
Direct sale	1,779,943,248.67	318,595,594.74	82.10%	-7.01%	-11.87%	0.99%
Franchise sale	936,941,867.35	271,990,854.84	70.97%	37.11%	27.98%	2.07%

Where the statistical standards for the Company's principal business data were adjusted in the reporting period, and, if yes, principal business data of the Company in the recent year after being adjusted as per the new statistical standards

 \Box Applicable \square Not applicable

Whether the Company has physical stores and sales terminals

 $\boxdot Yes \ \square \ No$

Distribution of physical stores

Type of store	Number of stores	Area of stores	Number of new stores opened in the period	Number of stores closed in the period	Reason for close	Brands involved
Company- operated stores	579	86,458	84	37	Mainly due to expiration of contract, adjustment of stores, etc.	BIEM.L.FDLK K, CARNAVAL DE VENISE
Franchise stores	612	100,313	80	36	Mainly due to expiration of contract, adjustment of stores, etc.	BIEM.L.FDLK K, CARNAVAL DE VENISE

Total area and efficiency of company-operated stores

Top 5 stores by revenue

No.	Name of store	Date of opening	Revenue (RMB)	Sales per square meter (RMB)
1	Store 1	November 14, 2007	40,309,759.25	44,100
2	Store 2	July 01, 2012	31,413,278.76	99,700
3	Store 3	April 27, 2007	19,995,361.06	121,200
4	Store 4	April 01, 2015	19,320,246.90	149,800
5	Store 5	March 01, 2003	18,646,838.05	79,000
Total			129,685,484.02	73,700

Where there were new stores of the listed company

 $\boxdot Yes \square No$

The Company had 1191 terminal sales stores by the end of the reporting period, an increase of 91 compared with the end of 2021. It is expected that the new stores will not have a significant impact on the Company's business operations.

Whether the Company disclosed top 5 franchise stores

□ Yes ⊠No

(3) Whether the Company's goods sales income is greater than the labor service income

 \square Yes \square No

Industry	Item	Unit	2022	2021	YoY changes
	Sales volume	Pieces	4,328,824	3,681,850	17.57%
Garment and	Production volume				
apparel	Inventory				
	Garment	Garment (RMB)	2,884,841,760.82	2,719,989,257.14	6.06%

Reasons for YoY changes of relevant data over 30%

 \square Applicable \square Not applicable

(4) Performance of major sales contracts and major procurement contracts already signed by the Company as of the end of the reporting period

 \Box Applicable \square Not applicable

(5) Composition of cost of revenue

By industry and product

Unit: RMB

	2022		2021			
Industry	lustry Item	Amount	Proportion in cost of revenue	Amount	Proportion in cost of revenue	YoY changes
Garment and apparel	Garment and apparel	652,016,624.24	100.00%	634,160,601.71	100.00%	2.82%

Unit: RMB

		2022		20		
Product	Item	Amount	Proportion in cost of revenue	Amount	Proportion in cost of revenue	YoY changes
Garment and apparel	Tops	253,822,996.18	38.93%	240,366,386.18	37.90%	5.60%
Garment and apparel	Bottoms	124,278,398.85	19.06%	116,434,061.13	18.36%	6.74%
Garment and apparel	Jackets	183,833,850.51	28.19%	190,307,785.69	30.01%	-3.40%
Garment and apparel	Others	90,081,378.70	13.82%	87,052,368.71	13.73%	3.48%

(6) Whether there are changes to the consolidated scope during the reporting period

 $\boxdot Yes \ \square \ No$

Newly established holding subsidiary/second-tier subsidiary

Name of company	Reason of change	Date of establishment	Period of consolidation	Nature of company
Guangzhou Houde Zaiwu Industrial Investment Fund Partnership (Limited Partnership)	Newly established in the period	December 07, 2022	2022	Holding subsidiary
Hong Kong Carritt Limited	Newly established in the period	December 30, 2022	2022	Holding second-tier subsidiary
Hong Kong Plentiful Shiny Limited	Newly established in the period	December 30, 2022	2022	Holding second-tier subsidiary

(7) Whether there are significant changes or adjustments to the Company's businesses, products or services during the reporting period

□ Applicable ☑Not applicable

(8) Major customers and suppliers

Major customers of the Company

Total sales to the top five customers (RMB)	348,841,370.03
Proportion of sales to top five customers in total annual sales	12.09%
Proportion of sales to related parties among the top five customers in total annual sales	0.00%

Information of the top five customers of the Company

No.	Name of customer	Sales amount (RMB)	Proportion in total annual sales
1	Customer 1	92,110,487.08	3.19%
2	Customer 2	79,433,798.08	2.75%
3	Customer 3	61,192,252.59	2.12%
4	Customer 4	59,344,906.93	2.06%
5	Customer 5	56,759,925.35	1.97%
Total		348,841,370.03	12.09%

Other description of major customers

 \Box Applicable \square Not applicable

Major suppliers of the Company

Total purchase amount from the top five suppliers (RMB)	280,226,619.42
Proportion of the total purchase amount from the top five suppliers in total annual purchase amount	33.53%
Proportion of purchase amount from related parties among the top five suppliers in total annual purchase amount	0.00%

Information of the top five suppliers of the Company

No.	Name of supplier	Purchase amount (RMB)	Proportion in total annual purchase amount
1	Supplier 1	64,828,936.32	7.76%
2	Supplier 2	58,473,428.24	7.00%

3	Supplier 3	56,419,104.70	6.75%
4	Supplier 4	53,425,803.61	6.39%
5	Supplier 5	47,079,346.55	5.63%
Total		280,226,619.42	33.53%

Other description of major suppliers

 \Box Applicable \square Not applicable

3. Expenses

				Olit. Rivib
	2022	2021	YoY changes	Description of significant changes
Selling expenses	1,036,372,556.97	1,041,052,486.14	-0.45%	
Administrative expenses	195,632,058.12	156,267,574.26	25.19%	
Finance expenses	-7,782,554.63	21,805,535.69	-135.69%	Mainly owing to the decrease in interest expense due to the conversion of convertible bonds into shares in the current period
R&D expenses	100,182,947.69	83,388,128.67	20.14%	

The Company shall comply with the information disclosure requirements on the textile and garment-related industries as stipulated in the SZSE Guidelines No. 3 for the Self-discipline and Supervision of Listed Companies — Industry Information Disclosure.

Unit: RMB

Item	Amount incurred in the current period	Amount incurred in the prior period	YoY changes of selling expenses	Reason of change
Employee benefits	296,637,808.88	292,614,931.34	1.37%	
Store operating expenses	287,914,059.48	359,724,699.13	-19.96%	
Depreciation of right-of-use assets	208,991,072.66	175,539,936.53	19.06%	
Decoration and renovation expenses	107,756,159.43	84,303,737.40	27.82%	
Advertising fee	73,427,178.68	78,889,887.30	-6.92%	
Office and business travel expenses	20,388,057.96	20,281,804.02	0.52%	
Transportation expenses	12,078,098.60	10,068,692.80	19.96%	
E-commerce service fees	13,620,502.48	8,659,135.65	57.30%	Mainly owing to the growth of online business
Others	15,559,618.80	10,969,661.97	41.84%	Mainly owing to the increase in sales scale
Total	1,036,372,556.97	1,041,052,486.14	-0.45%	

Unit: RMB

4. Other information required by guidelines for information disclosure of textile and garment related industries

The Company shall comply with the information disclosure requirements on the textile and garment-related industries as stipulated in the SZSE Guidelines No. 3 for the Self-discipline and Supervision of Listed Companies — Industry Information Disclosure.

(1) Production capacity

The Company's own production capacity Capacity utilization rate had a YoY change of more than 10% □ Yes ☑No Whether there is overseas production capacity □ Yes ☑No

(2) Sales models and channels

Product sales channels and actual operation methods

The Company adopts an omni-channel sales model of "direct sale + franchise" and "online + offline" that cover high-end department stores, shopping centers, airports, high-speed rail hubs and golf courses across the country and Tmall flagship stores.

Offline channels are classified into company-operated stores and franchise stores.

Direct sale refers to the model where the Company sets up counters or stores in high-end shopping malls, airports with large passenger flow, well-known golf clubs, hotels, etc. in first- and second-tier cities to sell products. Direct sale can be divided into joint operation and non-joint operation models. Under the joint operation model, the Company signs a joint operation agreement with the shopping mall, airport or golf club, under which the other party provides the venue and collection services while the Company provides products and sales management. The two parties share the sales revenue according to the agreed proportion. Under the non-joint operation model, the Company signs a lease agreement with the provider of the business premise and obtains the use of premise via payment of rent. The Company is responsible for product and sales management.

As for the franchise model, the franchise signs a franchise contract with the Company to acquire the franchise qualification of BIEM brands. The franchise is responsible for acquiring business premises as well as daily operation and management of stores, while enforcing product pricing, price adjustment and other policies formulated by the Company. Under the franchise model, products of the Company are sold to the franchisee in the form of buyouts, which are then sold externally through franchise stores. The franchisee bears benefits and risks associated with their operations.

For online sales, the main channels include Tmall, JD, Vipshop, and other third-party platforms. The Company opens official flagship shops on these platforms and pays a certain amount of platform fee or certain share of the sales according to the sales volume on the platform.

Unit: RMB

Sales channel	Revenue	Cost of revenue	Gross profit margin	YoY changes of revenue (%)	YoY changes of cost of revenue (%)	YoY changes of gross profit margin (%)
Online sale	167,956,644.80	61,430,174.66	63.42%	37.02%	2.13%	12.49%

Direct sale	1,779,943,248. 67	318,595,594.74	82.10%	-7.01%	-11.87%	0.99%
Franchise sale	936,941,867.35	271,990,854.84	70.97%	37.11%	27.98%	2.07%

(3) Franchise and distribution

Whether sales revenue of franchisees and distributors accounted for more than 30%

 $\boxdot Yes \ \square \ No$

Franchise is a business model with franchise rights as the core. Under the franchise model, the Company signs a franchise contract with enterprises or individuals up to certain certifications, granting them the right to run the Company's branded clothes by opening franchise stores within a certain period of time and region, while the Company provides corresponding guidance and support. The franchise is responsible for the management and operation of the terminal store, bears channel expenses, and directly purchases goods from the Company and sells them to consumers at retail prices. As at the end of the reporting period, the Company had 612 franchise stores.

Currently, the Company's sales to franchisees are mainly achieved through two modes: order and replenishment, with order as the primary mode and replenishment as a supplement. The order mode refers to the mode where the franchisee attends the order meeting and place orders; the replenishment mode refers to the mode where the franchisee places a supplementary order according to the sales situation after the product is launched.

Under the franchise model, the Company recognizes sales revenue when the goods are delivered to the franchisee and receives the confirmation receipt from the franchisee. In the event that the franchisee picks up goods by itself, the handover of the goods by the Company to the carrier is regarded as having been confirmed by the franchisee. The Company has formulated replacement policies for franchisees. It makes reasonable estimates of the replacement rate of goods based on the replacement ratio agreed in the replacement policy and the actual historical replacement conditions. The estimated replacement revenue offsets the sales revenue of the period and is included in other current liabilities; the estimated replacement cost offsets the sales cost of the period and is included in other current liabilities; the estimated replacement cost offsets the sales cost of the period and is included in other current liabilities; the estimated replacement cost offsets the sales cost of the period and is included in other current liabilities; the estimated replacement cost offsets the sales cost of the period and is included in other current liabilities; the estimated replacement cost offsets the sales cost of the period and is included in other current liabilities; the estimated replacement cost offsets the sales cost of the period and is included in other current liabilities; the estimated replacement cost offsets the sales cost of the period and is included in other current liabilities; the estimated replacement cost offsets the sales cost of the period and is included in other current liabilities; the estimated replacement cost offsets the sales cost of the period and is included in other current liabilities; the estimated replacement cost offsets the sales cost of the period and is included in other current liabilities; the estimated cost offsets the sales cost of the period and is included in other current liabilities; the estimated cost offsets the sales cost of the period and is included in other current liabilities;

Top 5 franchisees

No.	Name of franchisee	Cooperation start time	Whether a related party	Total sales (RMB)	Level of franchisee
1	Franchisee 1	September 01, 2006	No	38,056,865.62	Level 1
2	Franchisee 2	December 01, 2007	No	30,350,937.02	Level 1
3	Franchisee 3	August 01, 2019	No	23,318,115.10	Level 1
4	Franchisee 4	October 01, 2011	No	22,922,104.01	Level 1
5	Franchisee 5	December 01, 2013	No	14,649,261.06	Level 1
Total				129,297,282.81	

(4) Online sales

Whether sales revenue of online sales accounted for more than 30%

 \square Yes \blacksquare No

Whether the Company had self-built sales platform

 \square Yes \blacksquare No

Whether the Company cooperated with third-party sales platforms

 \square Yes \square No

Whether the Company opened or closed online sales channels

 \square Applicable \square Not applicable

Name of channel	Main brands	Main product categories	Channel status	Reason for close	Opening time	Operation conditions during opening
Taobao	BIEM.L.FDLKK	Garment and apparel	Open		May 20, 2022	Normal operation
TikTok	BIEM.L.FDLKK Female Garment Flagship Shop	Garment and apparel	Open		August 01, 2022	Normal operation
Taobao	CARNAVAC DE VENISE	Garment and apparel	Open		December 01, 2022	Normal operation

Explanation of the impact on the current and future development of the Company

By adding online channels and carrying out in-depth cooperation with e-commerce platforms, the Company could offer more choices to the shopping experience of consumers and further optimize channels and diversify traffic.

(5) Agent operation

Whether agent operation was involved

 \square Yes \square No

Name of partner	Main content of cooperation	Fee payment
Partner 1	Provide operation services for the	Agency fee is paid based on a certain
	Company on TikTok	percentage of the actual sales amount

(6) Inventory

Particulars of inventory

Main product	Days of inventory turnover	Quantity	Aging	YoY changes of inventory balance	Reason
Garment	388	4,424,372	Within 1 year: RMB460.4254 million 1-2 years: RMB208.0606 million 2-3 years: RMB110.1252 million Over 3 year: RMB66.4065 million	Balance at the end of the year increased by RMB85.3910 million or 12.93% over the end of previous year.	Mainly owing to the increase in sales scale during the period

Provision for inventory write-down

Methods for recognition of the net realizable value of inventories and inventory write-down

Inventories at the end of the reporting period are measured at the lower of cost and net realizable value. If the net realizable value of inventories at the end of the reporting period is lower than the book cost, the difference is set aside as inventory write-down.

Net realizable value is the estimated selling price in the ordinary course of business less the estimated costs of completion, the estimated costs necessary to make the sale, and related taxes and fees.

1. Basis for determining the net realizable value of inventories: For materials held for production, if the net realizable value of finished product using the material is higher than its cost, the material is still measured at cost. However, when a decline in the price of materials indicates that the cost of the finished product exceeds net realizable value, the material is written down to net realizable value. For inventories held to satisfy sales contracts or service contracts, their net realizable value is based on the contract price. If the sales contracts are less than the inventory quantities held, the net realizable value of the excess part is based on general selling prices.

2. Methods for determining inventory write-down: At the end of the reporting period, the Company determines the net realizable value of out-of-season clothes as the estimated selling price less selling cost and related taxes and fees. If the net realizable value is lower than the book cost, the difference is set aside as inventory write-down. The reversed inventory write-down during the reporting period is for inventories sold in the current period but with write-down already recognized in the previous period.

For specific inventory write-downs, please refer to "Section X Financial Report" --> "VII. Notes to Items of the Consolidated Financial Statements" --> "6. Inventory".

Inventories of terminal channels such as franchisees or distributors

(7) Brand building

Whether the Company was involved in the production and sales of branded clothing, apparel and household textile products \Box Yes \Box No

Own brands

Name of brand	Name of trademark	Main product types	Characteristics	Target consumers	Price range	Main sales area	City level
BIEM.L.FD LKK	BIEM.L.FD LKK	Casual sportswear	High-end, combination of leisure and sports	Middle class and above- income groups who advocate a healthy, sunny and comfortable lifestyle	1500-8000	China	1st-4th tier cities
CARNAVAL DE VENISE	CARNAVAL DE VENISE	Outdoor travel apparel	Matching outfits for families, parents- children, and couples, catering to different outdoor travel scenarios	Middle- class consumers who pursue high-quality travels	300-2000	China	1st-4th tier cities

Marketing and operation of each brand during the reporting period

The Company focuses on the garment sector and implements a multi-brand strategy. Priority is given to the cultivation of core competitiveness, so as to build a leading brand in the sector. Currently, the Company owns three brands: BIEM.L.FDLKK, Golf Fashion and CARNAVAL DE VENISE.

The BIEM.L.FDLKK brand targets at the segment combining golf and fashionable and casual life. Continuous product innovation, brand power enhancement, and channel expansion have driven the high growth of the brand. The Company intends to build it into an upmarket casual sportswear brand. The BIEM.L.FDLKK brand comprises Life series, Fashion series, and Palace Culture series. The Golf Fashion brand is positioned as a high-end fashion sportswear. Using the world's leading functional fabrics and integrating characteristics of golf and other outdoor sports into design, the products boast both functionality and comfort. Target consumers are enthusiasts of golf and other outdoor sports who value sports, fashion and functionality.

The CARNAVAL DE VENISE brand is positioned to tap the blue ocean market of vacation and travel apparel, focusing on matching clothes for families and couples. Focusing on a segmented market, the products can satisfy the multi-scenario dressing needs of middle-class consumers in high-quality travels. It is hoped that when people think of vacation travel apparel, CARNAVAL DE VENISE would be the first to pop up in their minds.

During the reporting period, based on its own advantages, the Company has launched a strategic upgrade plan of driving development with a single category. By introducing the new slogan "BIEM.L.FDLKK, T-shirt Expert", the Company focuses on the T-shirt category and hopes to build itself into the "first T-shirt brand" that would pop up in the minds of consumers whenever they think of that category. This could help the Company to further open up market space. In 2022, the Company launched the integrated marketing campaign for collared T-shirts and the T-shirt Festival activity. Through activities such as the creation of bestsellers, brand festivals, and online-offline integrated marketing, collared T-shirts have become a top-selling item of the Company.

The Company continued to co-brand with the Forbidden City to further explore the Palace Culture IP. On August 23, 2022, BIEM.L.FDLKK and Mr. Zhang Xue, the inheritor of intangible cultural heritage Su embroidery craft, concluded a 12-year agreement to jointly create trending high-end products with Chinese culture characteristics. In the autumn of 2022, the two parties added another series to the Palace Culture IP — "Rui Hu You Fu" (tiger sending blessing).

During the reporting period, the CARNAVAL DE VENISE brand furthered cooperation with Snoopy and added the Doraemon series, a well-known Japanese IP. In the future, the Company will launch more designer joint series and cross-brand joint series, to meet the demands of middle-class consumers for theme and culture.

In 2022, in order to deepen the core of brand culture and enhance brand influence, the Company conducted strategic upgrade. A variety of efforts were taken, such as focusing on the core category of T-shirts, defining the new slogan of "BIEM.L.FDLKK, T-shirt Expert", and implementing a multi-pronged approach including event promotion, advertising, entertainment marketing, event marketing, etc.

Trademark ownership disputes, etc. in which the Company was involved

 \Box Applicable \square Not applicable

(8) Others

Whether the Company was engaged in clothing design related businesses

 \square Yes \square No

Number of self-owned designers	79	Number of contracted designers	7
Operation of the built designer platform	Not applicable		

Whether the Company organized order meetings

 \square Yes \square No

5. R&D investment

 \square Applicable \square Not applicable

Name of main R&D project	Project purpose	Project progress	Intended goals	Expected impact on the future development of the Company
Design, development and research on clothes with multi-functional composite blended materials	Promote the Company's innovative product design, innovative fabric research and development, innovative process research and development, and research and development of standards for innovative function testing; under the research and development concept of "three high and one innovation" — high quality, high taste, high technology and innovative spirit, comprehensively elevate features, performances and images of products and strengthen brand awareness, so that the Company's products could continue to lead the market.	Ongoing	Master the key technologies of functional clothes with multi-functional composite blended materials	Maintain a leading position in the high- end fashion sportswear sector, continuously expand market boundaries, consolidate market competitiveness and brand influence of the Company's products, and lay the foundation for building a century-old brand.

Information on R&D personnel of the Company

	2022	2021	Change ratio		
Number of R&D personnel	207	205	0.98%		
Proportion of R&D personnel	6.26%	6.47%	-0.21%		
Educational structure of R&D personnel					
University graduates	80	76	5.26%		

Master	6	7	-14.29%			
College graduates	71	70	1.43%			
Others	50	52	-3.85%			
Age structure of R&D personne	Age structure of R&D personnel					
Under 30	41	42	-2.38%			
30~40	119	117	1.71%			
40~50	43	42	2.38%			
Above 50	4	4	0.00%			

R&D investment of the Company

	2022	2021	Change ratio
Amount of R&D investment (RMB)	100,182,947.69	83,388,128.67	20.14%
Proportion of R&D investment in total revenue	3.47%	3.07%	0.40%
Amount of capitalized R&D investment (RMB)	0.00	0.00	0.00%
Proportion of capitalized R&D investment in total R&D investment	0.00%	0.00%	0.00%

Reason for and impact of marked changes in the composition of the Company's R&D personnel

□ Applicable ☑Not applicable

Reason for marked changes in the proportion of R&D investment in total revenue over the last year

 \Box Applicable \square Not applicable

Reason for marked changes in the proportion of capitalized R&D investment and its reasonable explanation

□ Applicable ☑Not applicable

6. Cash flow

Unit: RMB

Item	2022	2021	YoY changes
Subtotal of cash inflow from operating activities	2,988,994,363.45	2,794,084,680.61	6.98%
Subtotal of cash outflow from operating activities	2,046,758,329.63	1,896,561,042.54	7.92%
Net cash flow from operating activities	942,236,033.82	897,523,638.07	4.98%
Subtotal of cash inflow from investing activities	5,233,116,445.27	3,170,817,478.89	65.04%
Subtotal of cash outflow from investing activities	5,916,079,305.06	3,354,579,606.23	76.36%
Net cash flow from investing activities	-682,962,859.79	-183,762,127.34	-271.66%
Subtotal of cash outflow from financing activities	218,200,364.75	225,027,351.47	-3.03%
Net cash flow from financing activities	-218,200,364.75	-225,027,351.47	3.03%
Net increase in cash and cash	41,072,809.28	488,734,159.26	-91.60%

	1	
equivalents		

Major influencing factors for significant YoY changes in relevant data

 \square Applicable \square Not applicable

(1) During the reporting period, the cash inflow from investing activities recorded an increase of 65.04% compared with the same period of the previous year, mainly owing to the increase in the redemption of mature wealth management products in the current period;

(2) During the reporting period, the cash outflow from investing activities recorded an increase of 76.36% compared with the same period of the previous year, mainly owing to the increase in the purchase of wealth management products and the payment of the land purchase price in the current period;

(3) During the reporting period, the net cash flow from investing activities recorded a decrease of 271.66% compared with the same period of the previous year, mainly owing to the increase in the purchase of wealth management products and the payment of the land purchase price in the current period;

(4) During the reporting period, the net increase in cash and cash equivalents recorded a decrease of 91.6% compared with the same period of the previous year, mainly owing to the increase in the purchase of wealth management products and the payment of the land purchase price in the current period.

Reason for significant differences between the net cash flow from operating activities and the net profit of the year during the reporting period

 \Box Applicable \square Not applicable

V. Analysis of Non-principal Businesses

 \square Applicable \square Not applicable

Unit: RMB

	Amount	Proportion in total profit	Explanation of reason	Whether it is sustainable
Investment income	39,390,949.38	4.60%		Yes
Profit and loss from changes in fair value	4,950,075.80	0.58%		Yes
Asset impairment	-99,445,469.97	-11.62%		Yes
Non-operating revenue	3,017,693.32	0.35%		No
Non-operating expense	2,681,429.95	0.31%		No
Credit impairment loss	2,269,925.82	0.27%		Yes

VI. Analysis of Assets and Liabilities

1. Significant changes in the composition of assets

Unit: RMB

End of	f 2022	Beginning	g of 2022	Dramation	Description of
Amount	Proportion in total assets	Amount	Proportion in total assets	Proportion changes	significant changes

Monetary funds	1,144,693,949. 57	20.52%	1,082,712,218. 58	22.26%	-1.74%	
Accounts receivable	252,544,886.96	4.53%	279,717,057.14	5.75%	-1.22%	
Inventory	745,605,174.25	13.36%	660,214,219.41	13.58%	-0.22%	
Property, plant and equipment	461,506,954.62	8.27%	244,337,754.20	5.02%	3.25%	Mainly owing to the transfer of the intelligent storage center from construction in progress to property, plant and equipment
Construction in process	70,114,185.76	1.26%	148,165,548.36	3.05%	-1.79%	
Right-of-use assets	332,568,088.84	5.96%	407,448,654.74	8.38%	-2.42%	
Contract liabilities	168,876,645.17	3.03%	140,669,127.30	2.89%	0.14%	
Lease liabilities	141,295,857.16	2.53%	217,323,756.45	4.47%	-1.94%	
Other current assets	364,286,702.97	6.53%	830,640,713.41	17.08%	-10.55%	Mainly owing to the decrease in purchased structured deposits
Investment in other equity instruments	10,499,383.76	0.19%	98,099,300.47	2.02%	-1.83%	
Intangible assets	129,012,724.85	2.31%	119,548,729.29	2.46%	-0.15%	
Long-term deferred expenses	111,489,073.31	2.00%	105,243,120.55	2.16%	-0.16%	
Other payables	90,368,389.42	1.62%	55,878,486.28	1.15%	0.47%	
Bonds payable			284,554,163.11	5.85%	-5.85%	Mainly owing to the conversion of convertible bonds into shares
Assets held for sale	137,859,613.49	2.47%			2.47%	Mainly owning to the reclassification of the other equity instrument investments in Fast Fashion (Guangzhou) Co., Ltd.

High proportion of overseas assets

 $\hfill \square \hfill Applicable \hfill \square \hfill Not applicable$

2. Assets and liabilities measured at fair value

Unit: RMB

Item	Opening balance	Profit or loss from changes in fair value of the period	Accumulated changes in fair value included in equity	Write- down in the period	Amount purchased in the period	Amount sold in the period	Other changes	Closing balance
Financial ass	ets							
1. Financial assets held for trading (excluding derivative financial assets)	634,763,81 8.96	3,992,979.9 1			2,360,000,0 00.00	1,620,000,0 00.00		1,378,756,7 98.87
4. Investment in other equity instruments	98,099,300. 47		1,500,083.29				- 89,100,000. 00	10,499,383. 76
5. Assets held for sale			48,570,000.0 0				89,100,000. 00	137,670,00 0.00
Total	732,863,11 9.43	3,992,979.9 1	50,070,083.2 9		2,360,000,0 00.00	1,620,000,0 00.00		1,526,926,1 82.63
Financial liabilities	0.00							0.00

Other changes

Other changes herein refer to the reclassification of the investment in Fast Fashion (Guangzhou) Co., Ltd. From other equity

instruments to assets held for sale.

Whether there were significant changes to measurements of the Company's main assets during the reporting period

 \square Yes \blacksquare No

3. Restriction of asset rights at the end of the reporting period

Item	Book value at the end of the period (RMB)	Reason for restriction
Monetary funds	28,568,760.06	Security deposits for bank acceptance bills and project performance guarantees
Total	28,568,760.06	

VII. Analysis of Investment

1. Overview

□ Applicable ☑Not applicable

2. Major equity investment during the reporting period

□ Applicable ☑Not applicable

3. Major non-equity investment during the reporting period

□ Applicable ☑Not applicable

4. Financial asset investment

(1) Security investment

 \square Applicable \square Not applicable

Unit: RMB

Security type	Security code	Securi ty abbrev iation	Initial investm ent cost	Meas urem ent mod el	Book value at the begin ning of the period	Profit or loss from chang es in fair value of the period	Accu mulat ed chang es in fair value includ ed in equity	Amou nt purch ased in the period	Amou nt sold in the period	Profit or loss during the period	Book value at the end of the period	Accou nting subjec t	Source of fund
Domesti c and foreign stocks	000564	ST Daji	1,338,98 6.96	Meas ured at fair value	1,338, 986.9 6	425,8 11.00			812,0 00.00	425,8 11.00	952,7 97.96	Finan cial assets held for tradin g	Debt repaym ent by the mall
Total			1,338,98 6.96		1,338, 986.9 6	425,8 11.00	0.00	0.00	812,0 00.00	425,8 11.00	952,7 97.96		

(2) Derivative investment

□ Applicable ☑Not applicable

The Company did not invest in derivatives during the reporting period.

5. Use of proceeds

☑ Applicable □Not applicable

(1) Overall use of proceeds

☑ Applicable □Not applicable

Year of raising	Method of raising	Total amount of proceeds raised	Amount of proceeds used in the period	Cumulative amount of proceeds used	Amount of proceeds whose use was changed in the period	Cumulati ve amount of proceeds whose use was changed	Proporti on of cumulati ve proceeds whose use was changed in total proceeds raised	Amount of unused proceeds	Purpose and whereab outs of unused proceeds	A mount of proceeds that have been idle for over two years
2016	IPO	62,407.7	10,340.88	62,443.03	0	22,412	35.91%	3,787.22	Deposite d in regulator y banks	0
2020	Converti ble bonds	67,872.93	15,348.79	41,874.97	13,900	13,900	20.48%	28,405.4 1	Wealth manage ment products , deposite d in regulator y banks	0
Total		130,280.6 3	25,689.67	104,318	13,900	36,312	27.87%	32,192.6 3		0
				Description or	n overall use o	of proceeds				

Unit: RMB10,000

(1) Proceeds raised in IPO: Under "CSRC Approval [2016] No. 2860" issued by China Securities Regulatory Commission, BIEM.L.FDLKK Garment Co., Ltd. issued 26,670,000 RMB-denominated ordinary shares (A shares) to the public, each having a par value of RMB1.00 and an issue price of RMB26.17. The total capital raised was RMB697,953,900.00, and the net amount was RMB624,077,000.00 after deducting the issuance fees of RMB73,876,900.00 (tax exclusive). The raised proceeds were received in full amount on December 20, 2016, for which GP Certified Public Accountants (Limited Liability Partnership) had verified and presented the *Capital Verification Report* (GP Verification Doc. [2016] No. G14002150538) As of December 31, 2022, RMB624,430,321.13 of the proceeds had been used and RMB37,872,239.17 had not been used (including interest income less service charge).

(2) Proceeds raised through convertible bonds: Under "CSRC Approval [2020] No. 638" issued by China Securities Regulatory Commission, BIEM.L.FDLKK Garment Co., Ltd. issued a total of RMB689 million convertible bonds to the general public, each having a par value of RMB100. The total capital raised was RMB689,000,000.00, and the net amount was RMB678,729,339.62 after deducting the underwriting fee, sponsor fee and other issuance fees of RMB10,270,660.38 (tax exclusive). The raised proceeds were received in full amount on June 19, 2020, for which Zhongxinghua Certified Public Accountants (Limited Liability Partnership) had verified and presented the *Capital Verification Report* (ZXH Verification Doc. [2020] No. 410005). As of December 31, 2022, RMB418,749,741.54 of the proceeds had been used and RMB284,054,111.84 had not been used (including interest income less service charge).

(2) Projects committed with proceeds raised

☑ Applicable □Not applicable

Committed investment projects and use of over- raised funds	Whether committ ed projects have been changed (includin g partial change)	Total committ ed investme nt at raising	Total investme nt after adjustme nt (1)	Amount invested in the period	Cumulat ive amount invested as of the end of the period (2)	Investme nt progress as of the end of the period (3) = (2)/(1)	Date for the project is ready for intended use	Benefits realized in the period	Whether expected benefits are achieved	Whether project feasibility changed significant ly
Committed inv		iect								
Marketing	estinent pro	jeet								
network construction project	Yes	52,053.8 2	29,641.8 2	0	29,641.8 2	100.00%	Decemb er 31, 2019	21,318.1 4	Yes	No
Information system improvemen t project	No	5,383.88	5,383.88	0	5,384.03	100.00%	Decemb er 31, 2019		Not applicabl e	No
Supplementi ng working capital	No	5,000	5,000	0	5,000	100.00%			Not applicabl e	No
BIEM.L.FD LKK intelligent storage center	Yes	0	22,412	10,340.8 8	22,417.1 8	100.00%	Decemb er 31, 2022		Not applicabl e	No
Marketing network construction and upgrading project	Yes	30,972.9 3	17,072.9 3	9,706.81	13,167.8 3	77.13%	June 30, 2023	751.34	Yes	No
Supply chain park project	Yes	14,000	27,900	5,192.66	6,933.2	24.85%	June 30, 2024		Not applicabl e	No
R&D design center project	No	4,000	4,000	449.32	2,873.94	71.85%	June 30, 2023		Not applicabl e	No
Supplementi ng working capital	No	18,900	18,900	0	18,900	100.00%			Not applicabl e	No
Subtotal of committed investment projects		130,310. 63	130,310. 63	25,689.6 7	104,318			22,069.4 8		
Investment dir	ection of over	er-raised fun	ıds							
None										
Repaying bank loans (if any)		0	0	0	0	0.00%				
Supplementi ng working capital (if any)		0	0	0	0	0.00%				

Subtotal of										
investment										
direction of		0	0	0	0			0		
over-raised										
funds										
Total		130,310.	130,310.	25,689.6	104,318			22,069.4		
Explain the		63	63	7	10 1,0 10			8		
situation and										
reasons for										
failure to										
achieve the	TT1 (/ 1	,. ,	1		ı		1.4			1
planned		-					-		-	cause, under
progress and	-				ompany has	been advan	cing the inv	estment pro	ject cautiou	sly, so as to
expected		estment risks	-							
benefits by		•			-		-		-	have made
project	-	-	-	-	-		~ -			ng long-term
(including	-	-	-				B139 millio	n from the p	roceeds in J	uly 2022, so
"whether		f reaching the		-						
expected		-			-		-			esses slowly,
benefits are	and the in	stallation ar	d commissi	ioning of so	me equipm	ent have be	en postpone	ed since the	equipment	arrived late,
achieved"	resulting in	n slowdown	of the projec	t.						
and the										
reason for										
choosing										
"not										
applicable")										
Description										
of										
significant	N									
changes in	None									
project										
feasibility										
Amount,										
purpose and										
progress of	Not applica	able								
use of over-	- · · · · · · · · · · · · · · · · · · ·									
raised funds										
Changes in	Applicable									
implementat		in previous y								
ion locations	In July 20	17, the 17th	meeting of	the Second	Board of Di	rectors de lit	perated and	approved the	e Proposal	on Changing
of projects										ions of some
invested	stores und	der the "ma	rketing net	work constr	ruction proj	ect". Speci	fic location	s of stores	were adju	sted by the
with raised								ot change the	e use of rais	ed proceeds,
proceeds	nor would	it cause any	substantial i	mpact on the	e implementa	ation of the	project.			
	Applicable									
Adjustments		in previous y								
to		-								es across the
implementat	-	-	• •		~~ -			-		October 25,
1 1 1	2018 the 6	6th meeting of	of the Third	Board of Di	rectors and t	he 5th meet	ing of the Th	nird Board of	f Supervisor	s deliberated
ion methods									_	
of projects	and appro	ved the Prop	posal on Ac	ljusting the	Number of		er the Marke	eting Netwo		tion Project,
of projects invested	and appro which stat	ved the <i>Prop</i> ed to increase	posal on Ad se the numb	<i>ljusting the</i> er of stores	Number of under the m	narketing ne	er the Marke	eting Networ ruction proje	ect from 224	<i>tion Project</i> , to no more
of projects invested with raised	and appro which stat than 400 u	ved the <i>Prop</i> ed to increase under the pres	<i>posal on Ac</i> se the numb nise of not c	<i>ljusting the</i> er of stores changing the	Number of under the m total invest	narketing ne ment amoun	er the Market twork constr t, investmen	eting Networ ruction proje at purpose an	ect from 224 id implemen	<i>tion Project</i> , to no more tation entity.
of projects invested	and appro which stat than 400 u Specific in	ved the <i>Prop</i> ed to increase inder the pren inplementation	bosal on Ac se the numb nise of not c n decisions	<i>djusting the</i> er of stores changing the will be made	Number of under the n total invest e by the man	narketing ne ment amoun nagement ac	er the Market twork constr t, investmen	eting Networ ruction proje at purpose an	ect from 224 id implemen	<i>tion Project</i> , to no more
of projects invested with raised	and appro which stat than 400 u Specific in	ved the <i>Prop</i> ed to increase inder the presentation plementation oved by the 2	bosal on Ac se the numb nise of not c n decisions	<i>djusting the</i> er of stores changing the will be made	Number of under the n total invest e by the man	narketing ne ment amoun nagement ac	er the Market twork constr t, investmen	eting Networ ruction proje at purpose an	ect from 224 id implemen	<i>tion Project</i> , to no more tation entity.

investments for projects planned with raised funds and their exchange	 (1) Proceeds raised in IPO: In April 2017, upon deliberation and approval at the 16th meeting of the Second Board of Directors, in accordance with the <i>Authentication Report of Having Used Self-raised Funds to Invest in Projects Planned with Raised Proceeds in Advance</i> issued by GP Certified Public Accountants LLP (GP Special Doc. [2017] No. G17003810041), independent directors, the Board of Supervisors and the sponsor expressed their consent to exchange the Company's self-raised funds that had invested in the projects planned under raised proceeds in advance at an amount of RMB99,223,778.79 on February 28, 2017 with the raised proceeds. (2) Proceeds raised through convertible bonds: On September 25, 2020, upon deliberation and approval at the 28th meeting of the Third Board of Directors, in accordance with the <i>Authentication Report of Exchanging the Self-raised Funds That Have Been Used for Projects Planned with the Raised Proceeds and Issuance Fees with Raised Proceeds</i> issued by Huaxing Certified Public Accountants LLP (HX Audit Doc. [2020] No. GD-280), independent directors, the Board of Supervisors and the sponsor expressed their consent to exchange the Company's self-raised funds that had invested in the projects in advance at an amount of RMB11,826,344.79 and self-owned funds that had been used to pay for issuance fees at an amount of RMB2,470,660.38 with the raised proceeds at an amount of RMB14,297,005.17.
Temporary replenishme nt of working capital with idle proceeds	Not applicable
Amount of proceed balance after project implementat ion and reasons	Not applicable
Unused proceeds and their whereabouts	The Company convened the 13th meeting of the Fourth Board of Directors and the 10th meeting of the Fourth Board of Supervisors on August 29, 2022 and the 2022 Second Extraordinary General Meeting on October 10, 2022. The meetings deliberated and approved the <i>Proposal on Using Idle Proceeds and Idle Self-owned Funds for Cash Management</i> , which agreed to use no more than RMB400 million of temporarily idle proceeds for cash management under the premise of not affecting the progress of the investment projects and daily operations of the Company. The above cash management quota is valid for 12 months from the date of approval by the general shareholder meeting, and, within the validity period, the funds may be used on a rolling basis. Independent directors and the sponsor all expressed their consent. As of December 31, 2022, the Company had used RMB270 million idle proceeds are still stored in the special account for the raised proceeds.
Problems or other situations in the use and disclosure of proceeds	None

(3) Changing the use of proceeds

☑ Applicable □Not applicable

Unit: RMB10,000

Project after change	Original committed project	Total amount of proceeds to be invested in project	Amount actually invested in the period	Cumulative amount invested as of the end of the period (2)	Investment progress as of the end of the period (3) = (2)/(1)	Date for the project is ready for intended	Benefits realized in the period	Whether expected benefits are achieved	Whether feasibility of the project after change had any
----------------------------	----------------------------------	---	--	---	---	---	--	--	--

		after change (1)				use			significant changes		
Supply chain park project	Marketing network constructi on and upgrading project	27,900	5,192.66	6,933.2	24.85%	June 30, 2024		Not applicable	No		
Total		27,900	5,192.66	6,933.2			0				
	the change, d cedures and in by project)		the Use of Proceeds 12th Meet Superviso Use of So the impace planned to issuance of project" to issuance of reaching t	f Some Raised (Announcement ting of the Four rs on July 15, 20 <i>me Raised Proc</i> t of economic o adjust the use of convertible of the "R&D des of convertible he intended use	Announcement of Proceeds and the Proceeds and the the No.: 2022-050 the Board of Dir D22, which delife eeds and Postpoor downturn as we of a portion of the bonds from the sign center projection bonds. Meanwell of both of the a	<i>he Postpond</i> 6) on July ectors and to berated and <i>boning the Pr</i> rell as strate the proceeds "marketing ect", anothe hile, the Co bove project	ement of the 16, 2022. The the 9th Meet approved the <i>oject Investe</i> egic develop s at RMB139 g network c r intended in company plar ts.	Projects Inv ne Company ing of the Fo Proposal on d with the Pr ment needs, 0 million raise onstruction a vestment pro ns to extend	ested with the convened the ourth Board of <i>Changing the</i> <i>oceeds</i> . Under the Company ed through the and upgrading ject under the the time for		
planned prog	of failure to a gress or expec (by project)		The "supply chain park project" is behind the expected schedule mainly because relevant departments have made adjustments to the planning of the plot, resulting in slow construction progress. Meanwhile, considering long-term development and planning, the Company added an investment of RMB139 million from the proceeds in July 2022, so the time of reaching the intended use is adjusted accordingly.								
~	of significant y of the project	-	None								

VIII. Major Assets and Equity Sales

1. Sales of major assets

 \Box Applicable \square Not applicable

The Company did not sell major assets during the reporting period.

2. Sales of major equities

 \Box Applicable \square Not applicable

IX. Major Holding and Joint-stock Companies

□ Applicable ☑Not applicable

The Company had no major holding and joint-stock companies that should be disclosed during the reporting period.

X. Structured Entities Controlled by the Company

□ Applicable ☑Not applicable

XI. Outlook of the Company's Future Development

(I) Future outlook

As many internationally-renowned clothing brands have started to make layout in the Chinese market, BIEM.L.FDLKK will officially compete with international peers on the same stage in the future. Along with changes in market competition, the Company will fight for the right of say in the international arena on behalf of Chinese upmarket apparel brands. The Company will go all out and strive to transform from a pioneer to a leader in China's high-end apparel segment.

1. Upgrading ways of thinking and actions

The Company will upgrade its ways of thinking and actions from domestic competition to international competition and from product sales to brand marketing, with a focus on being international, high-end, youthful, and standardized.

2. Upgrading product R&D

The Company will continue to step up R&D efforts and strengthen technological innovation and patent R&D with a R&D concept of "three highs and one innovation", i.e. "high quality, high taste, high technology and innovative spirit", so as to create products with competitive edges in the international market.

3. Upgrading marketing management

The Company will carefully study the marketing management experience of international brands, optimize operation management and expand marketing ideas in combination with its corporate strategies. It will strive to improve performance of single stores, strengthen the idea of creating hot-selling items, and build BIEM.L.FDLKK into the first brand that would pop up in the minds of consumers when they think of T-shirts.

4. Upgrading brand building

The Company will continue to increase advertising efforts, integrate global marketing channels, and further improve brand awareness and reputation through a series of new channels and models for brand promotion. It will strengthen the cultural connotations for its brands, build signature brand culture, and tell a good brand story, to comprehensively enhance brand equity.

5. Upgrading brand image

In terms of brand image upgrading, the Company will build the new look of terminal stores via design and display upgrades. It will optimize the online web design and comprehensively shape a brand vision of being international, high-end and youthful.

6. Upgrading services

As for brand service upgrading, the Company will comprehensively improve the soft power of competition by elevating the images and qualities of all employees and comprehensively improving store services.

7. Upgrading organizational management

The Company will build an excellent corporate culture with "responsibility and perfection" at the core. In order to attract more outstanding talents and create a team with international vision and competitiveness, it will improve career development channels and training mechanisms and introduce a talent competition mechanism with both promotion and demotion incentives.

8. Upgrading digital technologies

The Company will step up efforts in digital construction and achieve process streamline, cost reduction and high synergy through big data and AI innovation, which could greatly improve its operating efficiency as well as profitability and lay the foundation for international development.

(II) Potential risks faced by the Company and countermeasures

1. Risks of production outsourcing

The Company adopts the brand operation model; i.e. it focuses on links with higher added value such as design in the upstream as well as brand operation and sales channel construction in the downstream of the business chain, and outsources production. The outsourcing of production allows the Company to effectively reduce operating costs while enhancing core competitiveness. At present, the garment industry chain in China boasts obvious advantages and there are many garment factories with high manufacturing level to choose from. Meanwhile, for products with special requirements, the Company will choose some factories overseas (such as South Korea) for production to ensure product quality. The Company has taken a variety of measures to strengthen and improve product quality. Despite so, there is still the risk that production processes of the factories are not up to the quality requirements of the Company or production arrangement could not meet delivery schedule which result in delayed supply, thereby affecting the promotion and sales of the Company's products. Countermeasures: The Company may take measures such as establishing a factory selection, inspection and evaluation system, dispatching quality specialists to factories, inspecting their warehouses, entrusting third-parties to conduct special tests, etc.

2. Management risks brought by marketing network expansion

Products of the Company are sold through company-operated stores and franchise stores. The expansion of marketing network is an important way for the Company to increase market share and improve business performance. In recent years, with steady business development, store expansion has maintained a rapid growth rate. Although the Company has accumulated strong experience in channel expansion and management, possesses certain high-quality channel resources, has established a sound talent cultivation mechanism, and is equipped with strong store replication capabilities, along with the availability of proceeds raised through this offering and the unfolding of investment projects, the scale of the Company will grow rapidly and the marketing network will be further expanded. The rapid growth of the number of stores will raise more demanding requirements on the Company's management and operation. If the Company's talent reserve, HR management, selection of suitable locations for new stores and performance management cannot adapt to its development, the profitability of the Company in the future will be impacted to a certain extent. Countermeasures: The Company may take measures such as analyzing the effectiveness of opening a certain store through big data researches, establishing a talent reserve and iteration system, and improving the performance appraisal system.

3. Risks of large inventory balance

For high-end clothing brands, inventory usually takes up a high proportion in total assets while the turnover rate is low, which is consistent with their business models. This is also the case for the Company. Despite the fact that inventories of the Company have remained at a reasonable level required for normal production and operation, and the aging is mostly within 2 years, if there are changes in the market environment or the competition is intensified in future years, it may lead to inventory backlog or impairment.

This will cause adverse effects to operations of the Company. Countermeasures: The Company may take measures such as diversifying channel layout, strengthening digital management through the data middle platform, etc.

XII. Reception of Researches, Communications, Interviews and Other Activities

 \square Applicable \square Not applicable

Reception time	Reception location	Reception method	Type of reception object	Reception object	Main content discussed and information provided	Index of the basic situation of the survey
April 27, 2022	Online platform (http://rs.p5w.n et)	Others	Others	Online investors	For details, please refer to the IR Activity Record Form (No. 2022-001)	CNINFO (http://www.cni nfo.com.cn).
September 22, 2022	Online platform (http://rs.p5w.n et)	Others	Others	Online investors	For details, please refer to the IR Activity Record Form (No. 2022-002)	CNINFO (http://www.cni nfo.com.cn).

Section IV Corporate Governance

I. Basic Information of Corporate Governance

During the reporting period, the Company has constantly improved its corporate governance structure and optimized its internal management systems in strict compliance with requirements of the *Company Law*, the *Securities Law*, the *Code of Corporate Governance for Listed Companies*, the *Rules Governing the Listing of Shares on Shenzhen Stock Exchange*, and other relevant laws, administrative regulations and normative rules promulgated by China Securities Regulatory Commission (CSRC) and Shenzhen Stock Exchange (SZSE).

(I) Shareholders and general meeting of shareholders

The Company has formulated the *Rules of Procedure for the General Meetings of Shareholders* and implemented them strictly. During the reporting period, the Company convened three general meetings of shareholders. The calling and convening procedures, notifications, authorizations and delegations, resolutions, deliberations and announcements of the general meeting of shareholders are all compliant with relevant laws and regulations. In addition, all the meetings conducted voting both on site and via Internet, so that all shareholders, especially minority shareholders, can fully exercise their rights.

(II) Directors and the Board of Directors

The Board of Directors of the Company currently comprises seven directors, among which three are independent directors. The number and composition of the Board of Directors meet requirements of laws, regulations, and the *Articles of Association*. The Company organized the directors to attend relevant training activities of regulatory authorities. Further study and familiarity with relevant laws and regulations has effectively improved the capabilities of directors to perform their duties. Independent directors of the Company have fulfilled their duties in a serious and responsible manner. They are responsible for safeguarding the overall interests of the Company, with a special focus on the protection of the legitimate interests of minority shareholders, and expressing independent opinions on material and important matters.

(III) Supervisors and the Board of Supervisors

The Board of Supervisors of the Company comprises three supervisors, among which one is an employee representative supervisor. The number and composition of the Board of Supervisors meet requirements of laws, regulations, and the *Articles of Association*. All supervisors earnestly perform their duties as per requirements of the *Rules of Procedure of the Board of Supervisors* and other relevant regulations, to supervise the decision-making procedures and resolutions of the Board of Directors and the Company's legal operations and to effectively oversee the legality and compliance of directors, managers and other senior executives of the Company in their duty performance.

(IV) Relationship between controlling shareholders and the Company

The controlling shareholder of the Company is a natural person, Mr. Xie Bingzheng, who is also the actual controller and the Chairman of the Company. Mr. Xie strictly regulates his behaviors in accordance with relevant requirements on listed companies. All major business decisions of the Company have been made in line with standardized operating procedures, and there are no

circumstances of damaging the interests of the Company and other shareholders. The Company is independent from the controlling shareholder in terms of business, personnel, assets, institution, finance, etc. and has independent and complete business systems and independent operation capabilities.

(V) Other stake holders

The Company fully respects and safeguards the legitimate rights and interests of all stakeholders including shareholders, employees, suppliers and customers. While creating the optimal profits, the Company strives to achieve a balance of interests among the society, shareholders, employees and other relevant parties, to jointly promote its continual, sustainable development.

(VI) Information disclosure and transparency

The Board of Directors has designated the Secretary to the Board in accordance with provisions of the *Measures of the Company on Information Disclosure Management*, who is responsible for investor relations management and daily information disclosure and for receiving visits and consultations from shareholders. The Company strives to disclose information in a fair, timely, accurate and complete manner such that all shareholders may learn about information of the Company timely and fairly.

Whether there were significant differences between the Company's actual status of corporate governance and requirements of laws, administrative regulations and CSRC normative documents on the governance of listed companies

\square Yes \blacksquare No

There were no significant differences between the Company's actual conditions and requirements of laws, administrative regulations and CSRC normative documents on listed company governance.

II. The Company's Independence from Its Controlling Shareholders in terms of Business, Personnel, Finance, Organization, Business, etc.

During the reporting period, the Company operates in strict compliance with the *Company Law* and the *Articles of Association*. It is entirely independent from the controlling shareholder in terms of business, personnel, assets, institution, finance, etc. and has independent and complete business systems and independent operation capabilities.

(I) In respect of business

The Company is equipped with independent R&D design, procurement, marketing and supply systems. It faces the market and operates independently, without any reliance on the controlling shareholder and other related parties for production and operation. Its businesses are also independent from the controlling shareholder and other related parties.

(II) In respect of personnel

The Company has set up an independent HR Dept. with independent personnel files, recruitment, appointment and dismissal systems, and appraisal, reward and punishment rules in accordance with relevant state laws and regulations. All employees are recruited through standard recruitment procedures and have signed a labor contract with the Company. Directors, supervisors and senior management of the Company have been elected and appointed in strict accordance with provisions of the *Company Law* and the *Articles of Association*. Senior management of the Company including the Chairman, General Manager, Deputy General Manager, Chief Financial Officer and Board Secretary serve full-time in the Company. They do not hold any positions other than directors and supervisors in the controlling shareholder or actual controller or other companies controlled by them, nor do they receive remuneration from the controlling shareholder or actual controller or other companies controlled by them. Finance

personnel of the Company do not moonlight in the controlling shareholder or actual controller or other companies controlled by them.

(III) In respect of assets

The Company legally owns the ownership or use rights of lands, properties, and trademark patents, and other assets relating to its current businesses. The property rights of assets between the Company and its shareholders are clearly defined. There is no situation where assets, equities or reputation of the Company are used as guarantees for debts of shareholders, or where controlling shareholder and related parties embezzle funds, assets and other resources of the listed company.

(IV) In respect of institution

The Company has established and improved an independent and complete organizational structure in line with the needs of its own business development, with clear division of labor as well as coordination and cooperation among units and departments. Functional departments are completely independent from the controlling shareholder and actual controller in respects of personnel, office sites and management systems. The Company has put in place a relatively complete corporate governance structure in accordance with relevant laws. General meetings of shareholders, the Board of Directors and the Board of Supervisors operate standardly in strict accordance with the *Company Law* and the *Articles of Association*. Moreover, the Company is also equipped with an independent director system. Office premises of the Company are independent of those of the shareholder units, without any co-working or mixed operation.

(V) In respect of finance

The Company has set up an independent finance department equipped with full-time financial personnel, and also established an independent accounting system and a standardized financial management system in accordance with the *Accounting Law of the People's Republic of China* and the *Accounting Standards for Business Enterprises* and is able to make decisions relating to financial matters independently. The Company opens independent bank accounts and files for tax returns and performs taxation obligations independently. There is no shared bank account with the controlling shareholder or actual controller or other companies controlled by them.

III. Horizontal Competition

 \Box Applicable \square Not applicable

IV. Annual General Meeting and Extraordinary General Meetings Held during the Reporting Period

1. Shareholder meetings during the reporting period

Session of meeting	Туре	Ratio of investor participation	Date of convening	Date of disclosure	Resolutions of the meeting
2021 Annual General Meeting of Shareholders	Annual general meeting	47.20%	May 13, 2022	May 14, 2022	Deliberated and approved all proposals. Details can be found in the <i>Announcement on</i>

					Resolutions of 2021 Annual General Meeting of Shareholders (Announcement No.: 2022-047) on CNINFO (http://www.cninfo .com.cn).
2022 First Extraordinary General Meeting	Extraordinary general meeting of shareholders	47.40%	August 02, 2022	August 03, 2022	Deliberated and approved all proposals. Details can be found in the Announcement on Resolutions of 2022 First Extraordinary General Meeting (Announcement No.: 2022-060) on CNINFO (http://www.cninfo .com.cn).
2022 Second Extraordinary General Meeting	Extraordinary general meeting of shareholders	45.64%	October 12, 2022	October 13, 2022	Deliberated and approved all proposals. Details can be found in the Announcement on Resolutions of 2022 Second Extraordinary General Meeting (Announcement No.: 2022-074) on CNINFO (http://www.cninfo .com.cn).

2. Extraordinary general meetings of shareholders proposed to be convened by preferred shareholders whose voting rights were resumed

 \Box Applicable \square Not applicable

V. Particulars of Directors, Supervisors and Senior Management

1. Basic information

Name	Position	Position status	Gende r	Age	Start date of term of office	End date of term of office	Numb er of shares held at the beginn ing of the	Increase of shares during the period	Decrea se of shares during the period	Other changes (shares)	Numb er of shares held at the end of the period	Reaso n for change	
------	----------	--------------------	------------	-----	---------------------------------------	-------------------------------------	--	---	--	------------------------------	---	--------------------------	--

							period			
Xie Bingzheng	Chairm an	Incumbe nt	Male	54	Februa ry 15, 2015	Januar y 28, 2024	216,17 0,800		216,17 0,800	
Shen Jindong	Director and General Manage r	Incumbe nt	Male	48	Februa ry 15, 2015	Januar y 28, 2024	19,652 ,000		19,652 ,000	
Tang Xinqiao	Director , Deputy General Manage r, and Chief Financi al Officer	Incumbe nt	Femal e	50	Februa ry 15, 2015	Januar y 28, 2024	5,895, 600		5,895, 600	
Chen Yang	Director , Deputy General Manage r, and Board Secretar y	Incumbe nt	Male	43	Februa ry 15, 2015	Januar y 28, 2024				
Xu Xiaoxia	Indepen dent Director	Incumbe nt	Femal e	60	Januar y 26, 2018	Januar y 28, 2024				
Xie Qing	Indepen dent Director	Incumbe nt	Male	58	Januar y 29, 2021	Januar y 28, 2024				
Zeng Yamin	Indepen dent Director	Resigne d	Femal e	44	Januar y 29, 2021	August 02, 2022				
He Chunhai	Indepen dent Director	Incumbe nt	Male	52	August 02, 2022	Januar y 28, 2024				
Shi Minqiang	Chairm an of the Board of Supervi sors	Incumbe nt	Male	41	Februa ry 15, 2015	Januar y 28, 2024				
Cao Yong	Supervi sor	Incumbe nt	Male	49	Februa ry 15, 2015	Januar y 28, 2024				
Zhou Cancan	Employ ee Represe ntative Supervi sor	Incumbe nt	Femal e	51	Januar y 26, 2018	Januar y 28, 2024				
	Deputy	Incumbe	Femal	44	Januar	Januar				

Jin Fenlin	General Manage r	nt	e		y 22, 2017	y 28, 2024						
Lu Haibo	Deputy General Manage r	Incumbe nt	Male	48	Octobe r 17, 2022	Januar y 28, 2024						
Total							241,71 8,400	0	0	0	241,71 8,400	

Whether there was any resignation of directors and supervisors or dismissal of senior management within their term of office during the reporting period

 \square Yes \square No

During the reporting period, Ms. Zeng Yamin resigned from the independent director of the Company due to personal reasons.

After resignation, she no longer holds any position in the Company.

Changes in directors, supervisors and senior management of the Company

 \square Applicable \square Not applicable

Name	Position	Туре	Date	Reason
Zeng Yamin	Independent Director	Resigned	August 02, 2022	Resignation due to personal reasons
He Chunhai	Independent Director	Elected	August 02, 2022	Elected by the general meeting of shareholders
Lu Haibo	Deputy General Manager	Appointed	October 17, 2022	Appointed by the board of directors

2. Main working experience

Professional background, main working experience and main current responsibilities of the Company's in-service directors, supervisors and senior management

(I) Directors

Mr. Xie Bingzheng, born in 1969, is of Chinese nationality and has no permanent residency abroad. Mr. Xie holds an EMBA degree from Jinan University. He is a National Textile Industry Model Worker, the Vice Chairman of China Golf Association, Vice President of China National Garment Association, Vice President of China Fashion Color Association, Vice President of China Textile Planning Research Association, and Vice President of Guangzhou Federation of Industry & Commerce. He started to serve as the Executive Director (Legal Representative) of the Company in October 2007 and has been the Chairman of the Company ever since February 2012.

Mr. Shen Jindong, born in 1975, is of Chinese nationality and has no permanent residency abroad. Mr. Shen holds an EMBA degree from Jinan University. He is Vice President of Guangdong Association of Garment and Garment Article Industry. He became the Executive Deputy General Manager of the Company in March 2003 and has been the director and General Manager of the Company since February 2012. Ms. Tang Xinqiao, born in 1973, is of Chinese nationality and has no permanent residency abroad. She has a college degree and is an assistant accountant. Ms. Tang acted as the Deputy General Manager and Chief Financial Officer of the Company from December 2006 and currently serves as the director, Deputy General Manager, and Chief Financial Officer of the Company.

Mr. Chen Yang, born in 1980, is of Chinese nationality and has no permanent residency abroad. Mr. Chen holds a master's degree. He once worked as the Director of the Alumni Services Office, School of Business Administration, South China University of Technology and the General Manager of Jiangshan Dijing Golf Club. He became the Deputy General Manager and Board Secretary of the Company in September 2011 and currently serves as the director, Deputy General Manager and Board Secretary of the Company.

Mr. Xie Qing, born in 1965, is of Chinese nationality and has no permanent residency abroad. He is a senior economist with a master's degree. He once acted as the Vice President of China National Garment Association, the Deputy Director of the Economy and Information Technology Bureau of Xinjiang Uygur Autonomous Region (Aid Xinjiang Program), the Deputy Director-General of the Industry and Information Technology Department of Xinjiang Uygur Autonomous Region (Aid Xinjiang Program), and the Vice President of China Textile Enterprise Association. He has been serving as the Deputy Director of the Planning Department (Industry Development Department), China National Textile and Apparel Council since October 2015 and as the Executive Vice President of China Textile Enterprise Association since December 2020. Currently, he is an independent director of the Company.

Ms. Xu Xiaoxia, born in 1963, is of Chinese nationality and has no permanent residency abroad. She holds a master's degree. Ms. Xu once worked as an engineer in Shantou AD Photographic Material Research Institute, the Deputy General Manager of the Electromechanical Equipment Company of Guangdong Shantou International Industrial Group, the Assistant to the Dean and Director of the Training Center of the School of Business Administration, South China University of Technology. Currently, she serves as the Executive Director of the Research and Consultancy Center for Guangdong Small and Medium-Sized Firms, School of Business Administration, South China University of Baibu Youth (Guangzhou) Management Consulting Co., Ltd. She has part-timed as a director of Guangdong Industrial Finance Holding Company since September 2018 and the manager of the Huada Capital Management (Guangdong) Co., Ltd. since March 2022. Currently she is an independent director of the Company.

Mr. He Chunhai, born in 1971, is of Chinese nationality and has no permanent residency abroad. He has a bachelor degree and is a certified public accountant, with expertise in accounting and auditing. He used to be the PM of Guangdong Kangyuan Certified Public Accountants Co., Ltd., the Senior Manager of Zhonghe Zhengxin Certified Public Accountants Co., Ltd., and the Senior Manager and Partner of Tianjian Zhengxin Certified Public Accountants Co., Ltd. Currently, he is the Partner of ShineWing Certified Public Accountants (LLP) and part-times as the independent director of Higold Group Co., Ltd. Currently, he is an independent director of the Company.

(II) Supervisors

Mr. Shi Minqiang, born in 1982, is of Chinese nationality and has no permanent residency abroad. Mr. Shi has a master's degree. He joined the Company in October 2011 and currently serves as the Chairman of the Board of Supervisors.

Mr. Cao Yong, born in 1974, is of Chinese nationality and has no permanent residency abroad. Mr. Cao has a master's degree. He once worked in Bank of China Guangdong Branch. He served as the Investment Director of the Investment Department,

Guangzhou Jinan Investment Co., Ltd. between September 2010 and August 2022 and part-timed as a director of Guangdong Zhongyao Kiln Stock Co., Ltd. between August 2017 and August 2022. Currently he is a supervisor of the Company.

Ms. Zhou Cancan, born in 1972, is of Chinese nationality and has no permanent residency abroad. She holds a college degree and has been working in the Company since 2008. Currently she is a supervisor of the Company.

(III) Senior management

Mr. Shen Jindong is the General Manager of the Company. For details on his resume, please refer to the above "(I) Directors".

Ms. Tang Xinqiao is the Deputy General Manager and Chief Financial Officer of the Company. For details on her resume, please refer to the above "(I) Directors".

Mr. Chen Yang is the Deputy General Manager and Board Secretary of the Company. For details on his resume, please refer to the above "(I) Directors".

Ms. Jin Fenlin, born in 1979, is of Chinese nationality and has no permanent residency abroad. Ms. Jin holds a master's degree and is currently the Executive Director of China Fashion Color Association. She joined the Company in 2008 and currently serves as the Deputy General Manager of the Company.

Mr. Lu Haibo, born in 1975, is of Chinese nationality and has no permanent residency abroad. He holds a doctorate in management. Mr. Lu once served as the Partner of Jiangsu U-Choice Consulting Co., Ltd., the Senior Partner of Shanghai Baiyan Enterprise Management Consulting Co., Ltd., the Deputy Director of Human Resources of Suzhou Broadcasting System, and the Vice President of Human Resources of Sanpower Group. He joined the Company in 2022 and currently serves as the Deputy General Manager of the Company.

Positions in shareholder entities

 \Box Applicable \square Not applicable

Positions in other entities

 \square Applicable \square Not applicable

Name	Name of other entity	Position held in other entity	Start date of term of office	End date of term of office	Whether receiving remuneration and allowance from other entity
Xie Qing	Planning Department (Industry Development Department), China National Textile and Apparel Council	Deputy Director	October 01, 2015		No
Xie Qing	China Textile Enterprise Association	Executive Vice President	December 01, 2020		Yes
Xu Xiaoxia	Research and Consultancy Center for Guangdong Small and Medium-Sized Firms, South	Executive Director	January 01, 2022		Yes

China University				
of Technology				
		September 01		
Management	Managing Director	-		No
Consulting Co.,		2021		
Ltd.				
Guangdong		September 01		
Industrial Finance	Director	-		No
Holding Company		2018		
Huada Capital				
Management	Managan	March 01 2022		Na
(Guangdong) Co.,	Manager	March 01, 2022		No
Ltd.				
ShineWing				
Certified Public	Partner	August 01, 2011		Yes
	Independent			
	-	January 17, 2017		Yes
	•	June 23, 2020		Yes
-	Director	June 23, 2020		105
	Independent	September 01		
	-	-		Yes
+	2 100101	2020		
-				
-				
	Director	February 25, 2021		No
		-		
Management Co				
-				
Ltd.				
Ltd. Guangdong				
Ltd. Guangdong Quality Energy	Director	July 25, 2018		No
Ltd. Guangdong Quality Energy Beverage Co., Ltd.	Director	July 25, 2018		No
Ltd. Guangdong Quality Energy Beverage Co., Ltd. Guangzhou		July 25, 2018		No
Ltd. Guangdong Quality Energy Beverage Co., Ltd. Guangzhou Chuanqi	Executive Director			No
Ltd.GuangdongQuality EnergyBeverage Co., Ltd.GuangzhouChuanqiIntelligent	Executive Director and General	July 25, 2018 April 26, 2019		No
Ltd. Guangdong Quality Energy Beverage Co., Ltd. Guangzhou Chuanqi Intelligent Technology Co.,	Executive Director			
Ltd.GuangdongQuality EnergyBeverage Co., Ltd.GuangzhouChuanqiIntelligentTechnology Co.,Ltd.	Executive Director and General			
Ltd. Guangdong Quality Energy Beverage Co., Ltd. Guangzhou Chuanqi Intelligent Technology Co.,	Executive Director and General			
Ltd.GuangdongQuality EnergyBeverage Co., Ltd.GuangzhouChuanqiIntelligentTechnology Co.,Ltd.	Executive Director and General Manager			No
Ltd.GuangdongQuality EnergyBeverage Co., Ltd.GuangzhouChuanqiIntelligentTechnology Co.,Ltd.Guangzhou Wanqi	Executive Director and General	April 26, 2019		
Ltd.GuangdongQuality EnergyBeverage Co., Ltd.GuangzhouChuanqiIntelligentTechnology Co.,Ltd.Guangzhou WanqiBusiness	Executive Director and General Manager	April 26, 2019 September 07,		No
Ltd.GuangdongQuality EnergyBeverage Co., Ltd.GuangzhouChuanqiIntelligentTechnology Co.,Ltd.Guangzhou WanqiBusinessManagement Co.,	Executive Director and General Manager	April 26, 2019 September 07,		No
Ltd.GuangdongQuality EnergyBeverage Co., Ltd.GuangzhouChuanqiIntelligentTechnology Co.,Ltd.Guangzhou WanqiBusinessManagement Co.,Ltd.	Executive Director and General Manager Supervisor	April 26, 2019 September 07, 2021		No
Ltd.GuangdongQuality EnergyBeverage Co., Ltd.GuangzhouChuanqiIntelligentTechnology Co.,Ltd.Guangzhou WanqiBusinessManagement Co.,Ltd.Guangzhou WanyeBusiness	Executive Director and General Manager	April 26, 2019 September 07,		No
Ltd.GuangdongQuality EnergyBeverage Co., Ltd.GuangzhouChuanqiIntelligentTechnology Co.,Ltd.Guangzhou WanqiBusinessManagement Co.,Ltd.Guangzhou WanyeBusinessManagement Co.,Ltd.	Executive Director and General Manager Supervisor	April 26, 2019 September 07, 2021		No
Ltd.GuangdongQuality EnergyBeverage Co., Ltd.GuangzhouChuanqiIntelligentTechnology Co.,Ltd.Guangzhou WanqiBusinessManagement Co.,Ltd.Guangzhou WanyeBusinessManagement Co.,Ltd.Guangzhou WanyeBusinessManagement Co.,Ltd.	Executive Director and General Manager Supervisor	April 26, 2019 September 07, 2021		No
Ltd.GuangdongQuality EnergyBeverage Co., Ltd.GuangzhouChuanqiIntelligentTechnology Co.,Ltd.Guangzhou WanqiBusinessManagement Co.,Ltd.Guangzhou WanyeBusinessManagement Co.,Ltd.	Executive Director and General Manager Supervisor	April 26, 2019 September 07, 2021	August 01, 2022	No
	of TechnologyBaibu Youth(Guangzhou)ManagementConsulting Co.,Ltd.GuangdongIndustrial FinanceHolding CompanyHuada CapitalManagement(Guangdong) Co.,Ltd.Shine Wing	of TechnologyBaibu Youth (Guangzhou)Management (Guangdong Industrial Finance Holding CompanyManaging DirectorGuangdong Industrial Finance Holding CompanyDirectorHuada Capital Management (Guangdong) Co., Ltd.ManagerKanagement (Guangdong) Co., Ltd.PartnerShineWing Certified Public Accountants (LLP)PartnerHainan Strait Shipping Co., Ltd.Independent DirectorGMG International Tendering Co., Ltd.Independent DirectorHigold Group Co., Ltd.Independent DirectorManager DirectorIndependent DirectorGMG International Tendering Co., Ltd.Independent DirectorMingchuang Private Equity Securities Investment FundDirector	of TechnologyImage of TechnologyImage of TechnologyBaibu Youth (Guangzhou) Management Consulting Co., Ltd.Managing DirectorSeptember 01, 2021Guangdong Industrial Finance Holding CompanyDirectorSeptember 01, 2018Huada Capital Management (Guangdong) Co., Ltd.ManagerMarch 01, 2022Huada Capital Management (Guangdong) Co., Ltd.ManagerMarch 01, 2022Shine Wing Certified Public Accountants (LLP)PartnerAugust 01, 2011Hainan Strait Shipping Co., Ltd.Independent DirectorJanuary 17, 2017GMG International Tendering Co., Ltd.Independent DirectorJune 23, 2020Higold Group Co., Ltd.Independent DirectorSeptember 01, 2020Guangzhou Nanyue Mingchuang Private Equity Securities Investment FundDirectorFebruary 25, 2021	of TechnologyAnaging DirectorSeptember 01, 2021Baibu Youth (Guangzhou) Management Consulting Co., Ltd.Managing DirectorSeptember 01, 2021Guangdong Industrial Finance Holding CompanyDirectorSeptember 01, 2018Huada Capital Management (Guangdong) Co., Ltd.ManagerMarch 01, 2022Huada Capital Management (Guangdong) Co., Ltd.ManagerMarch 01, 2022ShineWing Certified Public Accountants (LLP)PartnerAugust 01, 2011Hainan Strait Shipping Co., Ltd.Independent DirectorJanuary 17, 2017GMG International Tendering Co., Ltd.Independent DirectorJune 23, 2020GMG Group Co., Ltd.Independent DirectorSeptember 01, 2020Guangzhou Nanyue Mingehuang Private Equity

Penalties by regulatory authorities on the Company's directors, supervisors and senior management both incumbent and resigned during the reporting period over the past three years

 \Box Applicable \square Not applicable

3. Remuneration of directors, supervisors and senior management

Procedures and basis for determining the remuneration of directors, supervisors and senior management and actual payment

For the remuneration and appraisal of directors, the Remuneration and Review Committee proposes the program, which is then submitted to the general meeting of shareholders for approval. For the remuneration and appraisal of supervisors, the Board of Supervisors proposes the program, which is then submitted to the general meeting of shareholders for approval. For the remuneration and appraisal of senior management, the Remuneration and Review Committee proposes the program, which is then submitted to the Board of Directors for approval.

The annual allowance for independent directors is determined after being reviewed and approved by the general meeting of shareholders. The standard is RMB60,000/year for each independent director, which is paid monthly.

During the reporting period, remunerations of directors, supervisors and senior management of the Company are reasonable and paid in time, which are consistent with requirements of regulatory authorities and relevant regulations of the Company. Remuneration of directors, supervisors and senior management of the Company during the reporting period

Unit: RMB10,000

Name	Position	Gender	Age	Position status	Total remuneration before tax received from the Company	Whether receiving remuneration from related parties of the Company
Xie Bingzheng	Chairman	Male	54	Incumbent	107.93	No
Shen Jindong	Director and General Manager	Male	48	Incumbent	115.33	No
Tang Xinqiao	Director, Deputy General Manager, and Chief Financial Officer	Female	50	Incumbent	108.41	No
Chen Yang	Director, Deputy General Manager, and Board Secretary	Male	43	Incumbent	74.96	No
Xu Xiaoxia	Independent Director	Female	60	Incumbent	6	No
Xie Qing	Independent Director	Male	58	Incumbent		No
Zeng Yamin	Independent Director	Female	44	Resigned	3.54	No
He Chunhai	Independent Director	Male	52	Incumbent	2.46	No
Shi Minqiang	Chairman of the Board of Supervisors	Male	41	Incumbent	32.45	No
Cao Yong	Supervisor	Male	49	Incumbent	2.4	No
Zhou Cancan	Employee Representative Supervisor	Female	51	Incumbent	43.11	No

Jin Fenlin	Deputy General Manager	Female	44	Incumbent	50.62	No
Lu Haibo	Deputy General Manager	Male	48	Incumbent	119.67	No
Total					666.88	

VI. Performance of Duties by Directors during the Reporting Period

1. Board meetings during the reporting period

Session of meeting	Date of convening	Date of disclosure	Resolutions of the meeting		
8th Meeting of the Fourth Board of Directors	January 13, 2022	January 15, 2022	No proposal was rejected at the meeting. For details, please refer to the announcement on CNINFO (http://www.eninfo.com.en).		
9th Meeting of the Fourth Board of Directors	January 24, 2022	January 25, 2022	No proposal was rejected at the meeting. For details, please refer to the announcement on CNINFO (http://www.eninfo.com.en).		
10th Meeting of the Fourth Board of Directors	March 09, 2022	March 10, 2022	No proposal was rejected at the meeting. For details, please refer to the announcement on CNINFO (http://www.cninfo.com.cn).		
11th Meeting of the Fourth Board of Directors	April 15, 2022	April 16, 2022	No proposal was rejected at the meeting. For details, please refer to the announcement on CNINFO (http://www.cninfo.com.cn).		
12th Meeting of the Fourth Board of Directors	July 15, 2022	July 16, 2022	No proposal was rejected at the meeting. For details, please refer to the announcement on CNINFO (http://www.cninfo.com.cn).		
13th Meeting of the Fourth Board of Directors	August 29, 2022	August 30, 2022	No proposal was rejected at the meeting. For details, please refer to the announcement on CNINFO (http://www.eninfo.com.en).		
14th Meeting of the Fourth Board of Directors	October 17, 2022	October 18, 2022	No proposal was rejected at the meeting. For details, please refer to the announcement on CNINFO (http://www.eninfo.com.en).		
15th Meeting of the Fourth Board of Directors	December 30, 2022	December 31, 2022	No proposal was rejected at the meeting. For details, please refer to the announcement on CNINFO (http://www.cninfo.com.cn).		

2. Directors' attendance to Board me	etings and genera	l meetings of shareholders
--------------------------------------	-------------------	----------------------------

Directors' attendance to Board meetings and general meetings of shareholders									
Name of director	Number of Board meetings required to attend during the reporting period	Number of Board meetings attended in person	Number of Board meetings attended via communicati on methods	Number of Board meetings attended by proxy	Number of absence	Any failure in attending in person for two consecutive meetings	Number of general shareholder meetings attended		
Xie Bingzheng	8	6	2	0	0	No	3		
Shen Jindong	8	7	1	0	0	No	3		
Tang Xinqiao	8	7	1	0	0	No	3		
Chen Yang	8	6	2	0	0	No	3		
Xu Xiaoxia	8	6	2	0	0	No	3		
Xie Qing	8	1	7	0	0	No	3		
Zeng Yamin	5	2	3	0	0	No	2		
He Chunhai	3	2	1	0	0	No	1		

Explanation of failure in attending in person for two consecutive meetings

Not applicable

3. Objections by directors to the Company's relevant matters

Whether directors raised objections to relevant matters of the Company

□ Yes ⊠No

Directors did not raise objections to relevant matters of the Company during the reporting period.

4. Other descriptions on directors' performance of duty

Whether opinions from directors were adopted

 $\boxdot Yes \ \square \ No$

Description on whether opinions from directors were adopted

During the reporting period, all the directors of the Company performed their duties faithfully and diligently in strict accordance with the *Company Law*, the *Securities Law*, the *Rules Governing the Listing of Shares on Shenzhen Stock Exchange* and other relevant laws and regulations. They paid attention to the Company's standardized operations and reviewed various matters of the Company scientifically and prudently, and put forward valuable, professional suggestions regarding operations and development of the Company according to actual situations of the Company. Efforts were also made to actively protect the legitimate rights and interests of the Company and all shareholders.

VII. Particulars of the Special Committees under the Board of Directors during the Reporting Period

Name of committee	Members	Number of meetings convened	Date of convening	Contents	Important opinions and suggestions	Other situations of duty	Specifics of objections
-------------------	---------	-----------------------------------	-------------------	----------	--	--------------------------------	-------------------------------

					raised	performance	(if any)
Strategy Committee	Xie Bingzheng, Shen Jindong, Tang Xinqiao, Chen Yang, Xu Xiaoxia, Xie Qing, Zeng Yamin	1	April 15, 2022	Discussed and reviewed the Proposal on the Strategic Planning of Branches in 2022 and the Proposal on the 2021 Work Report of the General Manager	The meeting reviewed operations in 2021 and put forward prospects for 2022.	None	None
Remuneration and Review Committee	Xu Xiaoxia, Shen Jindong, Zeng Yamin	1	April 15, 2022	Reviewed the remuneration program for directors in 2022; reviewed the remuneration program for senior management in 2022	Participants raised no objection to the proposals, and all proposals were approved at the meeting.	None	None
Nomination Committee	Xie Qing, Xie Bingzheng, Xu Xiaoxia	2	July 15, 2022	Proposal on By-election of Independent Directors	After fully reviewing and considering the qualifications of the proposed candidates based on the principle of professional experience diversification and competence complementatio n of board members, the meeting agreed to submit the proposal to the Board of Directors for review and approval.		
Nomination Committee	Xie Qing, Xie Bingzheng, Xu Xiaoxia	2	October 17, 2022	Proposal on Appointing the Deputy General Manager of the Company	After considering that qualifications of the candidates were up to requirements on senior management of listed companies and requirements of		

					the post, the	
					meeting agreed to submit the proposal to the Board of Directors for review and approval.	
Audit Committee	Zeng Yamin, Chen Yang, Xu Xiaoxia	Yang, 2	March 09, 2022	Proposal on Corrections to Accounting Errors in Previous Periods; discussed and reviewed the 2021 Internal Audit Work Report of the Company	The meeting agreed to submit the proposal to the Board of Directors for review and approval.	
			April 11, 2022	Reviewed the 2021 Audit Report presented by the CPA firm; reviewed the 2021 Internal Control Self- evaluation Report; reviewed the 2022 First Quarter Report; reviewed the Internal Audit Work Report of 2022 Q1.	Participants raised no objection to the proposals, and all proposals were approved at the meeting.	
Audit Committee	He Chunhai, Chen Yang, Xu Xiaoxia	3	August 29, 2022	Reviewed the Company's 2022 Semi- Annual Report; reviewed the Proposal on the Continued Engagement of the CPA Firm in 2022; reviewed the Special Report on the Deposit and Use of Proceeds in H1 2022; listened to the Company's	Participants raised no objection to the proposals, and all proposals were approved at the meeting.	

	internal audit work report in Q2 2022		
October 17, 2022	Reviewed the 2022 Third Quarter Report; listed to the Company's internal audit work report in Q3 2022	Participants raised no objection to the proposals, and all proposals were approved at the meeting.	
December 30, 2022	Reviewed and deliberated the Company's internal audit work plan in 2023	All the proposals were agreed.	

VIII. Work of the Board of Supervisors

Whether the Board of Supervisors discovered risks in supervisory activities during the reporting period

 \square Yes \square No

The Board of Supervisors had no objections to supervised events during the reporting period.

IX. Employees of the Company

1. Number, profession composition and education level of employees

Number of in-service employees of the Parent Company at the end of the reporting period	533
Number of in-service employees of the major subsidiaries at the end of the reporting period	2,769
Total number of in-service employees at the end of the reporting period	3,302
Total number of employees receiving remuneration in the reporting period	3,302
Number of retired employees whose expenses are borne by the Parent Company and its major subsidiaries	7
Composition	of professions
Type of profession	Number of persons
Sales staff	2,756
Administrative staff	164
Operation staff	303
R&D and design staff	79
Total	3,302
Educati	on level
Type of education level	Number of persons
Postgraduates and above	15

University graduates	226
College graduates	760
Technical school graduates and lower	2,301
Total	3,302

2. Remuneration policy

Remunerations of the Company should be performance-oriented and encourage and give full play to the initiatives and innovations of employees internally, and remain competitive externally. The Company pays attention to both performance and position values, and adopts a flexible remuneration structure for different sequences of positions. The remuneration base and total amount are dynamically managed in line with the business performance of the Company. Adhering to the value proposition of people-oriented, remuneration policy of the Company should be able to enhance the cohesion and competitiveness of the Company, to promote its sustainable, smooth and fast development.

3. Training program

The Company values the growth of every employee and has set up different training programs for employees and managers based on their different professional sequence and management level. Moreover, targeted courses have been developed in combination with the results of survey on annual training needs, to ensure the scientific nature and effectiveness of the curriculum. Catering to different trainees, the Company has forged a series of classic training programs like the "National New Product Tour Training", "National Store Management Training" and "Orientation Training". The E-learning platform developed by the Company features pocket courses and short teaching videos, which could satisfy the learning needs of all employees throughout the country anyt ime, anywhere.

The Company has established the BIEM.L.FDLKK Business Academy targeting at mid-level managers and backbone employees. Combining offline and CEIBS online platform, the program aims to tap the potentials of employees by strengthening their strategic management, project management and process management capabilities and solidifying their work abilities. It could help them identify key capabilities and practical design with a focus on business pain points, stimulate their awareness of learning and innovation, and solidify their work abilities.

4. Labor outsourcing

 \Box Applicable \square Not applicable

X. Profit Distribution of the Ordinary Shares and Conversion of Capital Reserve to Share Capital of the Company

Formulation, implementation or adjustment of profit distribution policies of ordinary shares especially the cash dividend plan in the reporting period

 \square Applicable \square Not applicable

The Company implemented profit distribution in strict accordance with relevant requirements of the *Articles of Association* in the reporting period.

During the reporting period, the Board of Directors and the general shareholder meeting deliberated and approved the 2021 profit distribution plan on April 15 and May 13, 2022, respectively, which is: Distribute a cash dividend of RMB3.0 (tax inclusive) for every 10 shares to all shareholders based on the total share capital of 570,707,084 shares as at the end of March 31, 2022, with a

total amount of RMB171,212,125.20. The plan was completed in July 2022.

Special explanation on cash dividend policy			
Whether the policy complies with provisions of the <i>Articles of Association</i> or requirements of the resolutions made on the shareholders' general meeting:	Yes		
Whether dividend standards and ratio are definite and clear:	Yes		
Whether relevant decision-making procedure and mechanism are well-established:	Yes		
Whether independent directors have performed duties and played their roles properly:	Yes		
Whether minority shareholders have sufficient opportunities to express opinions and requests, and whether their legitimate rights and interests were sufficiently protected:	Yes		
Where the cash dividend policy undergoes any adjustment or change, whether the conditions and procedures are compliant and transparent:	Not applicable		

The Company gained profits in the reporting period and the retained profit of the Parent Company for holders of ordinary shares was positive, but no plan of cash dividend was proposed

\Box Applicable \square Not applicable

Profit distribution and conversion of capital reserve to share capital during the reporting period

\square Applicable \square Not applicable

Number of bonus shares for every 10 shares	0		
Amount of dividend for every 10 shares (RMB) (tax included)	3.00		
Basis of the shares for distribution proposal	570,707,084		
Amount of cash dividends (RMB) (tax included)	171,212,125.20		
Cash dividend amount in other ways (such as share repurchase) (RMB)	0.00		
Total amount of cash dividends (including other ways) (RMB)	171,212,125.20		
Distributable profit (RMB)	2,338,994,313.31		
Proportion of total cash dividends (including other ways) in distributable profit	100%		
Cash dividend of the reporting period			
If the Company is in the growth period and there are major capital expenditure arrangements, when the profit is distributed, the proportion of cash dividends in this profit distribution should be at least 20%.			
Details of the profit distribution proposal or s	hare conversion proposal from capital reserve		
The Company plans to distribute a cash dividend of RMB3.0 (tax inclusive) for every 10 shares to all shareholders based on a total			
share capital of 570,707,084 shares as at December 31, 2022, with a total amount of RMB171,212,125.20; no bonus shares will be			
issued and no capital reserve will be converted into share capital;	the remaining undistributed profits will be carried forward to the		
next year. Where there are any changes to the Company's total share capital after the announcement of the profit distribution			
proposal and before the equity registration date for actual implementation, the Company will maintain the same distribution ratio			

per share and adjusts the total distribution amount accordingly.

XI. Implementation of the Stock Incentive Plan, Employee Stock Ownership Plan, and Other Employee Incentives of the Company

 \square Applicable \square Not applicable

1. Equity incentive

None

Equity incentives granted to directors and senior management during the reporting period

 \Box Applicable \square Not applicable

Performance appraisal and incentives of senior management

None

2. Implementation of the employee stock ownership plan

 \square Applicable \square Not applicable

All valid employee stock ownership plans during the reporting period

Scope of employees	Number of entitled employees	Total number of shares held	Changes	Proportion to the total share capital of the listed company	Source of funds for implementing the plan
 Directors (excluding independent directors), supervisors and senior management of the Company; Other core and backbone employees 	851	6,494,626	None	1.14%	Self-raised funds by employees and borrowed funds from the controlling shareholder

Shareholdings of directors, supervisors and senior management in the Employee Stock Ownership Plan during the reporting period

Name	Position	Number of shares held at the beginning of the reporting period	Number of shares held at the end of the reporting period	Proportion to the total share capital of the listed company
Shen Jindong	Director and General Manager	413,590	0	0.00%
Tang Xinqiao	Director, Deputy General Manager, and Chief Financial Officer	241,187	0	0.00%
Chen Yang	Director, Deputy General Manager, and Board Secretary	55,500	0	0.00%
Jin Fenlin	Deputy General Manager	47,234	0	0.00%
Shi Minqiang	Chairman of the Board of Supervisors	44,872	0	0.00%
Zhou Cancan	Employee	35,425	0	0.00%

Representative Supervisor				
Changes in asset management institution during the repo	orting period			
□ Applicable ☑Not applicable				
Changes in equity due to disposal of shares by holders du	luring the reporting perio	d		
□ Applicable ⊠Not applicable				
Exercise of shareholder rights during the reporting period				
None				
Other situations of the employee stock ownership plan de	luring the reporting perio	d and explanation		
□ Applicable ☑Not applicable				
Changes in the members of the management committee of	of the employee stock or	wnership plan		
□ Applicable ⊠Not applicable	□ Applicable ☑Not applicable			
Financial impact of the employee stock ownership plan of treatment	on the listed company du	uring the reporting period a	nd related accounting	
□ Applicable ☑Not applicable				
Termination of employee stock ownership plan during th	Termination of employee stock ownership plan during the reporting period			
\square Applicable \square Not applicable				

On May 13, 2022, the Company issued the Announcement on the Completion of the Sale of the Phase III Employee Stock Ownership Plan and Termination of the Plan. All the 6,494,626 shares under the Plan were sold through centralized bidding. Accordingly, the Phase III Employee Stock Ownership Plan was terminated. For details, please refer to the announcement on CNINFO (http://www.cninfo.com.cn).

3. Other employee incentives

 \Box Applicable \square Not applicable

XII. Construction and Implementation of Internal Control Systems during the Reporting Period

1. Internal control construction and implementation

The Company has put in place a relatively complete corporate governance structure and a relatively sound internal control system, which are consistent with the Company's management requirements and development needs and compliant with relevant laws, regulations and securities regulatory requirements. Various internal systems of the Company were well implemented and further revised and optimized in 2022, and have basically achieved the overall goal of internal control. They have played a positive role in controlling and preventing operation and management risks, protecting the legitimate rights and interests of investors, and promoting the standardized operation and healthy development of the Company. As of December 31, 2022, the design and operations of the Company's internal control system are effective, without any major defects.

The internal control system should be continuously improved with the expansion of the Company's businesses and scale. The Company will continue to optimize the building of the internal control system, and strengthen the awareness of standardized operation and internal supervision mechanism, so as to promote its sustainable, stable and healthy development.

2. Particulars of material internal control defects detected during the reporting period

 \square Yes \square No

XIII. Management and Control of the Company for Subsidiaries during the Reporting Period

Name of company	Integration plan	Integration progress	Problems in integration	Solutions taken	Solution progress	Subsequent solution plan
Not applicable	Not applicable	Not applicable	Not applicable	Not applicable	Not applicable	Not applicable

XIV. Self-assessment Report on Internal Control or Internal Control Audit Report

1. Self-assessment report on internal control

Disclosure date of the self-assessment report on internal control	April 28, 2023		
Disclosure index of the self-assessment report on internal control	CNINFO (http://www.cninfo.com.cn)		
Percentage of total assets of units included in the assessment scope to the Company's total assets in its consolidated financial statements	100.00%		
Percentage of total revenue of units included in the assessment scope to the Company's revenue in its consolidated financial statements	100.00%		
	Defect identification criteria		
Category	Financial report	Non-financial report	
Qualitative criteria	Material defect: (1) The internal control is invalid; (2) Directors, supervisors and senior management have committed fraud and caused serious losses and severe adverse impacts to the company; (3) Significant errors in the current financial reports were identified by the certified public accountants but not by internal control; (4) The internal control and supervision conducted by the company's audit committee and internal auditing units are invalid; (5) There exist one or a combination of control defects that may cause the company to materially deviate from the objectives of internal control. Major defect: (1) The company fails to select and apply	Material defect: Its probability of occurrence is high or the defect severely reduces work efficiency or effectiveness, or severely increases the uncertainty of effects or causes severe deviations from expected objectives. Major defect: Its probability of occurrence is relatively high or the defect significantly reduces work efficiency or effectiveness, or significantly increases the uncertainty of effects or causes obvious deviations from expected objectives. General defect: Its probability of occurrence is low or the defect reduces work efficiency or effectiveness, or increases the uncertainty of effects or	

Quantitative criteria	accounting policies based on generally accepted accounting standards; (2) There are no anti-fraud procedures and control mechanism for significant non-routine or special transactions or the mechanism is not implemented, while there is no compensatory control; (4) There are one or multiple defects in the control of the financial reporting process at the end of the period such that the authenticity and completeness of the prepared financial reports could not be reasonably guaranteed. General defect: Other internal control defects than material defects and major defects. Quantitative criteria take revenue and total assets as measurement indicators. (1) In respect of revenue: General defect: The misstated amount in the financial report arising from the defect alone or in combination with other defects is less than 1% of revenue; Major defect: The misstated amount is between 1% (inclusive) and 2% of the revenue; Material defect: The misstated amount is more than 2% (inclusive) of revenue. (2) In respect of total assets: General defect: The misstated amount in the financial report arising from the defects is less than 0.5% of total assets; Major defect: The misstated amount is between 0.5% (inclusive) and 1% of total assets; Material defect: The	causes deviations from expected objectives.
	misstated amount is more than 1% (inclusive) of total assets.	
Number of material defects in financial reports		0
Number of material defects in non- financial reports		0
Number of major defects in financial reports		0
Number of major defects in non-financial		0

2. Internal Control Audit Report

☑ Applicable □Not applicable

Audit Opinions in the Internal Control Audit Report	
We believe that the Company has maintained effective internal control over financial reporting in all material aspects in accordance with requirements of the <i>Basic Norms for the Internal Control of Enterprises</i> and other relevant control standards as at December 31, 2022.	
Disclosure of the Internal Control Audit Report Disclosed	

Disclosure date of the Internal Control Audit Report	April 28, 2023
Disclosure index of the Internal Control Audit Report	2022 Internal Control Audit Report on CNINFO
Type of opinion of the Internal Control Audit Report	Standard unqualified
Whether there were material defects in non-financial reports	No

Whether the CPA firm issued an Internal Control Audit Report with qualified opinions

□ Yes ⊠No

Whether opinions of the Internal Control Audit Report issued by the CPA firm were consistent with the self-assessment report of the Board

 \square Yes \square No

XV. Rectification of Detected Problems in the Corporate Governance Special Action of Listed Companies

Not applicable

Section V Environmental and Social Responsibilities

I. Main Environmental Protection Issues

Whether the listed company and its subsidiaries are the key pollution discharge units published by the environmental protection department

□ Yes ⊠No

Administrative penalties due to environmental issues during the reporting period

Name of company or subsidiary	Reason of penalty	Violation	Penalty result	Impact on production and operation of the listed company	Rectification measures of the Company
Not applicable	Not applicable	Not applicable	Not applicable	Not applicable	Not applicable

Other environmental information to be disclosed with a reference to key pollutant discharge units

Not applicable

Measures taken to reduce carbon emissions during the reporting period and their effects

 \Box Applicable \square Not applicable

Reason for not disclosing other environmental information

Not applicable

The Company shall comply with information disclosure requirements on the textile and garment-related industries as stipulated in the SZSE Guidelines No. 3 for the Self-discipline and Supervision of Listed Companies — Industry Information Disclosure.

Occurrence of environmental accidents of the listed company

Not applicable

II. Corporate Social Responsibilities

(1) Corporate governance and investor protection

Pursuant to the *Company Law*, the *Securities Law* and relevant regulatory requirements of China Securities Regulatory Commission and Shenzhen Stock Exchange, the Company has defined a governance structure with general shareholder meetings as the organ of authority, the Board of Directors as the decision-making body and the Board of Supervisors as the supervisory body, and has formulated their rule of procedure and decision-making procedure. Moreover, the *Articles of Association of the Company* is at the center of the Company's governance system, which is continuously revised and improved according to new requirements.

The Company attaches great importance to the protection of rights and interests of investors and has formulated the *Rules of Procedures of the General Meeting of Shareholders* and the *Investor Relations Management System*, to regulate the elections of directors and supervisors, ensure full exercise of power by shareholders, and safeguard the interests of minority shareholders.

(2) Protection of employee rights and interests

Adhering to the principle of people-oriented, the Company actively provides employees with a development platform and environment to realize their self-worth. In addition, the Company has established a sound and harmonious corporate culture that facilities the common development of the Company and employees, such that employees can share the Company's operating results. Pursuant to the *Labor Law* and other relevant laws and regulations, the Company has put in place a sound HR system and offers a safe and comfortable workplace environment to employees. It listens to voices of the employees, pays close attention to their health, safety and satisfaction, and actively carries out trainings to improve the overall quality of the workforce.

(3) Relationship with other stakeholders

The Company actively builds and develops the strategic partnership with suppliers and customers and provides quality products and services to customers under the principles of "voluntariness, equality and mutual benefit". It strengthens communication and cooperation with suppliers to achieve win-win and strictly controls product quality to protect the interests of consumers. The sound communication and coordination with relevant stakeholders to build a platform of trust and cooperation can properly guarantee the rights and interests of all parties. In terms of social welfare undertakings, the Company actively fulfills its corporate social responsibilities and creates values for stakeholders and the society as a whole.

III. Efforts Regarding Poverty Alleviation and Rural Revitalization

The Company did not engage in any poverty alleviation and rural revitalization work during the reporting period.

Section VI Significant Events

I. Implementation of Commitments

1. Commitments fulfilled by actual controllers, shareholders, related parties, purchasers, or the Company within the reporting period and commitments not fulfilled by the end of the reporting period

Cause of commitment	Undertaking party	Type of commitment	Content of commitment	Time of commitment	Term of commitment	Fulfillment of commitment
Commitments made during IPO or refinancing	Xie Bingzheng, Feng Lingling, Shen Jindong, Tang Xinqiao	Commitment to share reduction	They promise that during their term as a director, supervisor and senior management of the Company, they will not transfer more than 25% of the total shares they hold in the Company each year; if they leave office, they will not transfer any shares within six months after leaving office; within 12 months upon the expiration of the aforesaid 6 months after reporting for leaving office, the number of shares sold through stock exchange listing will not exceed 50% of the total number of shares they hold in the Company.	December 23, 2016	During the term when they serve as the director, supervisor and senior management and within a specific period after reporting for leaving office	Ongoing normally
	Xie Bingzheng, Feng Lingling	Not-to-compete commitment	They have presented the <i>Letter of</i> <i>Commitment to Avoid</i> <i>Horizontal</i> <i>Competition</i> , promising not to compete with the Company in the same business sector.	January 15, 2013	During the period when they act as the controlling shareholder and actual controller of the Company and within three years after they no longer act as the controlling shareholder and actual controller	Ongoing normally
Whether commitments	Yes					

are fulfilled on time	
If there are commitments not fulfilled within the specified period of time, specify reasons for failure to do so and follow-up work plans	Not applicable

2. If there are assets or projects of the Company which have profit forecast while the reporting period is still in the forecast period, the Company should state whether the assets or projects could still achieve the profit forecast and explain reasons

□ Applicable ☑Not applicable

II. Appropriation of Funds for Non-operating Purposes by Controlling Shareholder and Its Related Parties

 \square Applicable \square Not applicable

During the reporting period, the Company did not have any funds appropriated for non-operating purposes by the controlling shareholder and its related parties.

III. External Guarantee in Violation of Prescribed Procedures

 \Box Applicable \square Not applicable

During the reporting period, there was no external guarantee in violation of prescribed procedures.

IV. Explanation by the Board of Directors of the "Non-standard Audit Report" of the Latest Period

 \Box Applicable \square Not applicable

V. Explanation by the Board of Directors, the Board of Supervisors, and Independent Directors (if any) of the "Non-standard Audit Report" for the Reporting Period Issued by the CPA Firm

□ Applicable ☑Not applicable

VI. Changes in Accounting Policies and Estimates Compared with the Financial Report of Last Fiscal Year or Correction of Significant Accounting Errors

☑ Applicable □Not applicable

(1) Implementation of the Interpretation No. 15 to Accounting Standards for Business Enterprises

In December 2021, the Ministry of Finance issued the *Interpretation No. 15 to Accounting Standards for Business Enterprises* (Cai Kuai [2021] No. 35) (hereinafter referred to as the "Interpretation No."), which stipulated that contents regarding "accounting treatment for the external sales of products or by-products before they reach intended use or produced during the research and development process" and "judgment of loss contracts" shall be implemented from January 1, 2022.

The Company started to implement the provisions regarding "accounting treatment for the external sales of products or byproducts before they reach intended use or produced during the research and development process" and "judgment of loss contracts" from January 1, 2022. The above changes in accounting policies have no impact on the Company's financial statements. (2) Implementation of the *Interpretation No. 16 to Accounting Standards for Business Enterprises*

In November 2022, the Ministry of Finance issued *the Interpretation No. 16 to Accounting Standards for Business Enterprises* (Cai Kuai [2022] No. 31) (hereinafter referred to as the "Interpretation No. 16"), which stipulated that contents regarding "accounting treatment for the dividends of financial instruments classified as equity instruments by the issuer" and "accounting treatment for the change of cash-settled share-based payment transaction to equity-settled shared-based payment transaction" shall come into force as of the date of issuance.

The Company started to implement the provisions regarding "accounting treatment for the dividends of financial instruments classified as equity instruments by the issuer" and "accounting treatment for the change of cash-settled share-based payment transaction to equity-settled shared-based payment transaction" as of the date of issuance. The above changes in accounting policies have no impact on the Company's financial statements.

VII. Changes in the Scope of Consolidated Statements Compared with the Financial Report of Last Year

\square Applicable \square Not applicable

In December 2022, three new companies were incorporated into the consolidated scope due to business needs, including one holing subsidiary Guangzhou Houde Zaiwu Industrial Investment Fund Partnership (Limited Partnership) and two second-tier subsidiaries of Hong Kong Carritt Limited and Hong Kong Plentiful Shiny Limited.

VIII. Engagement and Dismissal of CPA Firm

CPA firm engaged

Name of the domestic CPA firm	Huaxing Certified Public Accountants LLP
Remuneration for the domestic CPA firm (RMB 10,000)	150
Consecutive years of auditing service provided by the domestic CPA firm	3 years
Name of domestic certified public accountants	Chen Danyan, He Ting
Consecutive years of auditing service provided by domestic certified public accountants	1 year, 2 years

Whether the CPA firm was changed in the reporting period

□ Yes ⊠No

Appointment of CPA firm, financial advisor or sponsor for internal control audit

☑ Applicable □Not applicable

During the reporting period, the Company hired Huaxing Certified Public Accountants LLP to provide internal control audit services for the Company, with a service fee of RMB400,000.

IX. The Company Facing Delisting after the Disclosure of the Annual Report

 \Box Applicable \square Not applicable

X. Matters relating to Bankruptcy and Restructuring

 \square Applicable \square Not applicable

No bankruptcy and restructuring-related matters of the Company happened during the reporting period.

XI. Material Litigations and Arbitrations

 \Box Applicable \square Not applicable

There were no material litigations or arbitrations during the reporting period.

XII. Penalties and Rectifications

 \Box Applicable \square Not applicable

No penalties and rectifications of the Company occurred during the reporting period.

XIII. Integrity Records of the Company and its Controlling Shareholder and Actual Controller

 \Box Applicable \square Not applicable

XIV. Material Related Party Transactions

1. Related party transactions relating to daily operations

 \Box Applicable \square Not applicable

The Company had no related party transactions relating to daily operations during the reporting period.

2. Related party transactions relating to acquisition and sale of assets or equities

 \Box Applicable \square Not applicable During the reporting period, there was no related party transaction relating to acquisition and sale of assets or equities.

3. Related party transactions relating to joint outbound investment

 \Box Applicable \square Not applicable

During the reporting period, there was no related party transaction relating to joint outbound investment.

4. Related party transactions relating to credits and debts

□ Applicable ☑Not applicable

During the reporting period, there was no related party transaction relating to credits and debts.

5. Transactions with related party financial companies

\square Applicable \square Not applicable

The Company did not have deposit, loan, credit or other financial business transactions with financial companies that have related related parties.

6. Transactions between financial companies controlled by the Company and related parties

\Box Applicable \square Not applicable

Financial companies controlled by the Company did not have deposit, loan, credit or other financial business transactions with related parties.

7. Other significant related party transactions

□ Applicable ☑Not applicable

During the reporting period, there were no other significant related party transactions.

XV. Significant Contracts and Their Performance

1. Custody, contracting and leasing matters

(1) Custody

□ Applicable ☑Not applicable
 During the reporting period, there was no custody.

(2) Contracting

□ Applicable ⊠Not applicable During the reporting period, there was no contracting.

(3) Leasing

☑ Applicable □Not applicable

Description of leasing matters

For details on leasing matters, please refer to "Section X Financial Report --> XVI. Other Significant Matters --> 2. Leases".

Projects whose profits or losses brought to the Company reached more than 10% of the total profits of the Company during the reporting period

 \Box Applicable \square Not applicable

During the reporting period, there were no leasing projects whose profits or losses brought to the Company reached more than 10% of the total profits of the Company during the reporting period.

2. Material guarantees

□ Applicable ☑Not applicable

During the reporting period, the Company did not have material guarantees.

3. Entrusting others to manage cash assets

(1) Entrusted wealth management

 \square Applicable \square Not applicable

Overview of entrusted wealth management during the reporting period

Unit: RMB10,000

Specific type	Source of entrusted wealth management funds	Incurred amount of entrusted wealth management	Undue balance	Amount overdue but not recovered	Amount overdue but not recovered with impairment having been accrued
Wealth management product of bank	Proceeds raised	38,000	17,000	0	0
Wealth management product of securities company	Proceeds raised	10,000	10,000	0	0
Wealth management product of bank	Self-owned fund	120,000	120,000	0	0
Wealth management product of securities company	Self-owned fund	10,000	10,000	0	0
Total		178,000	157,000	0	0

Explanation of high-risk entrusted wealth management with large individual amount or low safety and poor liquidity

 \Box Applicable \square Not applicable

Entrusted wealth management is expected to fail to recover the principal or there are other circumstances that may lead to impairment

 \Box Applicable \square Not applicable

(2) Entrusted loans

 \Box Applicable \square Not applicable

There were no entrusted loans during the reporting period.

4. Other significant contracts

 \square Applicable \square Not applicable

There were no other significant contracts during the reporting period.

XVI. Other Significant Events

\Box Applicable \square Not applicable

There were no other significant matters that need to be explained during the reporting period.

XVII. Significant Events of Subsidiaries of the Company

☑ Applicable □Not applicable

On December 1, 2022, the Company issued the Announcement on Transferring Shares of Guangzhou BIEM.L.FDLKK Ejam Equity Investment Partnership (Limited Partnership) and Exiting the Partnership. According to the Company's development strategy and the future planning of Fast Fashion (Guangzhou) Co., Ltd., the Company, upon negotiations, signed the Partnership Share Transfer Agreement with 19 transferees, including Beijing Qianchenhui Trading Co., Ltd., Liang Xiaofen, Yue Minglei, etc. In accordance with the agreement, the Company transferred 99.01% of the equities it held in the partnership to the above transferees at a price of RMB137.67 million. After the transfer, the Company no longer holds any equities in the partnership. For details, please refer to the announcement issued on CNINFO (www.cninfo.com.cn).

Section VII Changes in Shareholding and Information of

Shareholders

I. Changes in Share Capital

1. Changes in shares

									Unit: share
	Before	e change		Increase/de	crease (+, -) of t	his change		After	change
	Quantity	Percentage	New shares issued	Bonus shares	Shares transferred from surplus reserve	Others	Subtotal	Quantity	Percentage
I. Restricted shares	181,289,7 00	32.94%				-900	-900	181,288,8 00	31.77%
1. Shares held by the state									
2. Shares held by state- owned legal person									
3. Shares held by other domestic sharehold ers	181,289,7 00	32.94%				-900	-900	181,288,8 00	31.77%
Inclu ding: Shares held by domestic legal persons									
Shar es held by domestic natural persons	181,289,7 00	32.94%				-900	-900	181,288,8 00	31.77%
4. Shares held by									

foreign sharehold ers							
Inclu ding: Shares held by foreign legal persons							
Shar es held by foreign natural persons							
II. Unrestrict ed shares	369,037,0 12	67.06%		20,381, 272	20,381,27 2	389,418,2 84.00	68.23%
1. RMB- denomina ted ordinary shares	369,037,0 12	67.06%		20,381, 272	20,381,27 2	389,418,2 84.00	68.23%
2. Domestic listed foreign shares							
3. Overseas listed foreign shares							
4. Others							
III. Total number of shares	550,326,7 12	100.00%		20,380, 372	20,380,37 2	570,707,0 84	100.00%

Explanation on changes in shares

 \square Applicable \square Not applicable

1. Lock-up shares of senior management held by directors of the Company are lifted at a ratio of 25% of the shares held by them at

the end of the previous year for each year during their term as a director.

2. During the reporting period, 20,380,372 shares were converted from "BYZZ" convertible bonds, leading to the increase of the

Company's total share capital.

Approval of changes in shares

The Company convened the 16th meeting of the Third Board of Directors on September 10, 2019 and the 2019 Third Extraordinary General Meeting of Shareholders on September 27, 2019. The meetings deliberated and approved the *Proposal on the Public Offering of Convertible Bonds* and other relevant proposals.

Under the approval of "CSRC Approval [2020] No. 638", the Company issued 6.89 million convertible bonds to the general public, with a par value of RMB100.00 each and a total amount of RMB689 million. Under the approval of "SZSE Listing [2020] No. 604", the Company listed the convertible bonds worth RMB689 million on Shenzhen Stock Exchange from July 15, 2020, with an abbreviation of "BYZZ" and a bond code of "128113". In accordance with relevant provisions of the laws, regulations and the *Prospectus for the Public Offering of Convertible Bonds by BIEM.L.FDLKK Garment Co., Ltd.*, the convertible bonds can be converted into shares of the Company starting from December 21, 2020.

Transfer of title of changed shares

☑ Applicable □Not applicable

Convertible bonds can be converted into shares of the Company and are therefore directly credited to the securities accounts of shareholders.

Impact of share changes on basic earnings per share and diluted earnings per share, net assets per share attributable to ordinary shareholders of the Company, and other financial indicators in last year and the latest period

☑ Applicable □Not applicable

The conversion of convertible bonds into shares of the Company would reduce basic earnings per share, diluted earnings per share, and net assets per share attributable to ordinary shareholders of the Company.

Other contents considered necessary by the Company or required to be disclosed by the securities regulatory authority

 $\hfill \square Applicable \quad \begin{tabular}{ll} \hline \end{tabular} Not applicable \end{tabular}$

2. Changes in restricted shares

☑ Applicable □Not applicable

Unit: share

Shareholder's name	Number of restricted shares at the beginning of the period	Increase in restricted shares during the period	Number of shares released from selling restrictions during the period	Number of restricted shares at the end of the year	Reason for selling restrictions	Date of lifting selling restrictions
Xie Bingzheng	162,129,000	0	900	162,128,100	Lock-up shares of senior management	Subject to relevant provisions on lock-up shares of senior management
Shen Jindong	14,739,000	0	0	14,739,000	Lock-up shares of senior management	Subject to relevant provisions on lock-up shares of senior management
Tang Xinqiao	4,421,700	0	0	4,421,700	Lock-up shares of senior	Subject to relevant

					management	provisions on lock-up shares of senior management
Total	181,289,700	0	900	181,288,800		

II. Issuance and Listing of Securities

1. Issuance of securities (excluding preference shares) during the reporting period

 \Box Applicable \square Not applicable

2. Changes in total shares and shareholder structure as well as changes in asset and liability structure of the Company

 \square Applicable \square Not applicable

The convertible bonds issued by the Company (bond abbreviation: BYZZ; bond code: 128113) can be converted into company shares starting from December 21, 2020. As of December 31, 2022, the convertible bonds had converted into a total of 46,637,374 shares, and the Company's total share capital increased to 570,707,084 shares after the conversion.

3. Internal employee shares

 \square Applicable \square Not applicable

III. Information of Shareholders and Actual Controllers

1. Total number of shareholders

Unit: share

Total number of ordinary shareholders at the end of the reporting period	8,373	Total number of ordinary shareholders at the end of the month preceding the disclosure date of the annual report	8,769	Total number of preferred shareholders whose voting rights were resumed at the end of the reporting period (if any) (see Note 8)	0		whose voting esumed at the onth e disclosure mual report	0
	SI	hareholdings of sl	nareholders v	vith more than 5%	6 or the top	10 shareholders		
			Shares				Pledged, mar	ked or frozen
Name of shareholder	Nature of shareholder	Shareholding percentage (%)	held at the end of the reporting period	Increase/decr ease during the reporting period	Number of restricted shares	Number of unrestricted shares	Share status	Quantity
Xie Bingzheng	Domestic natural	37.88%	216,170, 800	0	162,128, 100	54,042,700		

	person							
	Domestic							
Feng	natural	3.44%	19,652,0	0	0	19,652,000		
Lingling		5.4470	00	0	0	19,032,000		
	person				_			
G1 I: 1	Domestic	2.440/	19,652,0	0	14,739,0	4.012.000		
Shen Jindong	natural	3.44%	00	0	00	4,913,000		
	person							
CCB -								
Guotai								
Health	Others	2.61%	14,920,7	9,752,783	0	14,920,781		
Equity	Others	2.0170	81	9,152,105	Ŭ	11,920,701		
Investment								
Fund								
National								
Social			13,200,2					
Security	Others	2.31%	15,200,2	1,199,910	0	13,200,289		
Fund			89					
Portfolio 103								
ICBC - GF								
Steady								
Growth			11,800,0	000.000				
Securities	Others	2.07%	00	800,000	0	11,800,000		
Investment								
Fund								
Taiping Life								
Insurance								
Company								
Limited -								
Traditional -			10,073,2					
General	Others	1.77%	10,073,2 80	8,123,280	0	10,073,280		
Insurance			80					
Product -								
022L-CT001								
SZ Hana Kana								
Hong Kong	Foreign		0.040.26					
Securities	legal	1.73%	9,848,36	-8,402,254	0	9,848,367		
Clearing Co.,	person		7					
Ltd.	*							
National								
Social			9,300,00					
Security	Others	1.63%),500,00 0	7,300,000	0	9,300,000		
Fund			0					
Portfolio 115								
ICBC - ZO								
Value Hybrid			9,114,91					
Securities	Others	1.60%	9,114,91 1	1,221,900	0	9,114,911		
Investment			1					
Fund								
Strategic invest	tors or							
general legal po								
becoming top t								
shareholders du		None						
placement of ne								
any) (see Note 3)								
Description on		Via Dia a la co	ad East 1		ad and SC			
relationship or		Xie Bingzheng a	ind Feng Lir	iging, as husba	nu and wife, a	re persons acti	ng in concert.	
acting-in-conce	rt							

arrangements among the above shareholders			
Description on entrusting/being entrusted with voting rights and waver of voting rights by the aforementioned shareholders	None		
Description on special repurchase account among top 10 shareholders (if any) (see Note 10)	None		
	Top 10 shareholders not subject to selling restrictions		
Name of shareholder	Number of unrestricted shares held at the end of reporting period	Type of Type of shares	shares Quantity
Xie Bingzheng	54,042,700.00	RMB- denominated ordinary shares	54,042,700. 00
Feng Lingling	19,652,000.00	RMB- denominated ordinary shares	19,652,000. 00
CCB - Guotai Health Equity Investment Fund	14,920,781.00	RMB- denominated ordinary shares	14,920,781. 00
National Social Security Fund Portfolio 103	13,200,289.00	RMB- denominated ordinary shares	13,200,289. 00
ICBC - GF Steady Growth Securities Investment Fund	11,800,000.00	RMB- denominated ordinary shares	11,800,000. 00
Taiping Life Insurance Company Limited - Traditional - General Insurance Product - 022L- CT001 SZ	10,073,280.00	RMB- denominated ordinary shares	10,073,280. 00
Hong Kong Securities Clearing Co., Ltd.	9,848,367.00	RMB- denominated ordinary shares	9,848,367.0 0
National Social Security Fund Portfolio 115	9,300,000.00	RMB- denominated ordinary shares	9,300,000.0 0
ICBC - ZO Value Hybrid Securities Investment Fund	9,114,911.00	RMB- denominated ordinary shares	9,114,911.0 0
National Social Security Fund Portfolio 118	8,812,199.00	RMB- denominated	8,812,199.0 0

		ordinary shares	
Description on the related relationship or persons acting-in-concert among the top ten ordinary shareholders without selling restrictions and between the top ten ordinary shareholders without selling restrictions and the top ten ordinary shareholders	Xie Bingzheng and Feng Lingling, as husband and wife, are persons at to the Company whether other shareholders are related parties or perso stipulated in the <i>Administrative Measures on Acquisition of Listed Com</i>	ns acting in conc	
Description on the top 10 ordinary shareholders' participation in margin trading and securities lending business (if any) (see Note 4)	None		

Whether the top ten ordinary shareholders and the top ten shareholders without selling restrictions conducted any transactions with agreements to repurchase during the reporting period

□ Yes ⊠No

The Company's top ten ordinary shareholders and top ten ordinary shareholders without selling restrictions did not conduct any transactions with agreements to repurchase during the reporting period.

2. Controlling shareholder of the Company

Nature of controlling shareholder: natural person holding

Type of controlling shareholder: natural person

Name of controlling shareholder	Nationality	Whether having obtained the right of abode in other countries or regions
Xie Bingzheng	Chinese	No
Feng Lingling	Chinese	No
Main occupation and position	Xie Bingzheng is the Chairman of the Com R&D Center of the Company.	pany; Feng Lingling is the Head of the
Equity interests in other controlled and invested companies whose shares were listed in the PRC or overseas during the reporting period	None	

Changes of controlling shareholders during the reporting period

 $\hfill \square Applicable \quad \boxdot Not applicable$

There was no change of the Company's controlling shareholders during the reporting period.

3. Actual controller and persons acting in concert

Nature of actual controller: domestic natural person

Type of actual controller: natural person

Name	Relationship with actual controller	Nationality	Whether having obtained the right of abode in other countries or regions
Xie Bingzheng	Self	Chinese	No

Feng Lingling	Self	Chinese	No
Main accuration and position	Xie Bingzheng is the Chairman	of the Company; Feng Lingling is	s the Head of the R&D Center
Main occupation and position	of the Company.		
Holding of domestic and			
overseas listed companies	None		
over the past ten years			

Changes of actual controllers during the reporting period

\square Applicable \square Not applicable

There was no change of the Company's actual controllers during the reporting period.

Diagram on equity and control relationship between the Company and actual controllers



Actual controller controls the Company by entrust or other asset management methods

 \square Applicable \square Not applicable

4. Share pledge by controlling shareholder or largest shareholder and persons acting in concert reaching 80% of shareholding

 \Box Applicable \square Not applicable

5. Other legal person shareholders holding 10% or more of shares

 \square Applicable \square Not applicable

6. Restrictions on share reductions of controlling shareholders, actual controllers, restructuring parties and other commitment subjects

 \Box Applicable \square Not applicable

IV. Implementation of Share Repurchase during the Reporting Period

Implementation progress of share repurchase

Applicable Not applicable

Implementation of share repurchase through centralized bidding

Applicable Not applicable

Section VIII Particulars of Preference Shares

□ Applicable ☑Not applicable

The Company had no preference shares during the reporting period.

Section IX Particulars of Bonds

□ Applicable ☑Not applicable

Section X Financial Report

I. Audit Report

Type of auditor's opinion	Standard unqualified	
Signing date of the Audit Report	April 26, 2023	
Name of auditing organization	Huaxing Certified Public Accountants LLP	
Reference number of the Audit Report	Hua-Xing-Shen-Zi [2023] No. 22012980012	
Name of certified public accountants	Chen Danyan, He Ting	

Text of the Audit Report

I. Opinion

We have audited the accompanying financial statements of BIEM.L.FDLKK Garment Co., Ltd. (hereinafter "the Company"), which comprise the consolidated and the Parent Company's balance sheet as at December 31, 2022, the consolidated and the Parent Company's income statement, the consolidated and the Parent Company's cash flow statement, and the consolidated and the Parent Company's statement of the changes in equity for 2022, and notes to the financial statements.

In our opinion, the accompanying financial statements have been prepared in accordance with the Accounting Standards for Business Enterprises in all material aspects, and they fairly present the consolidated and the Parent Company's financial position as of December 31, 2022, and the consolidated and the Parent Company's operating results and cash flows for 2022.

II. Basis of Opinion

We conducted our audit in accordance with the Auditing Standards for PRC Certified Public Accountants. Our responsibilities under those standards are further described in the "Certified Public Accountants' Responsibilities for the Audit of the Financial Statements" section of this Report. We are independent of the Company in accordance with the Code of Ethics for Chinese Certified Public Accountants (the "Code"), and we have fulfilled our other ethical responsibilities in accordance with the Code. We believe that the audit evidence we have obtained is sufficient and appropriate to provide a basis for our opinion.

III. Key Audit Matters

Key audit matters are those matters that, in our professional judgment, were of most significance in our audit of the financial statements of the current period. These matters were addressed in the context of our audit of the financial statements as a whole, and in forming our opinion thereon, and we do not provide a separate opinion on these matters.

(I) Inventory write-down

1. Description of the matter

With regard to recognition of inventory impairment, please refer to "Note V (14)" for accounting policies and "Note VII (6) Inventories" for specific amount.

BIEM.L.FDLKK adopts a sales model primarily based on direct chain operation and supplemented by franchise operation. As a result, the Company needs and maintains a relatively high level of inventories. Inventories are measured at the lower of cost and net realizable value. When determining whether the inventories have impaired, the management needs to make judgments and

estimates based on conclusive evidence while taking into account purpose of holding inventories and impacts of events after the balance sheet date. Given that the amount involved is large and the management needs to make significant judgments, we have identified inventory write-down as a key audit matter.

2. How the matter was addressed in our audit

Our audit procedures included:

(1) We evaluated the design and implementation of internal controls relating to the Company's inventory write-down;

(2) We counted inventories in the Company's main warehouse and self-owned stores and inspected the quantity, condition and aging of the inventories;

(3) We obtained the purchase-sell-stock data of the Company's inventories and analyzed changes in unit prices of inventories and their reasonableness.

(4) We obtained the aging list of the Company's inventories at fiscal year-end, and compared and analyzed changes in inventory aging with comparable periods and their reasonableness.

(5) We interviewed major responsible people of the Company to understand the pricing policies and clearance rate of out-ofseason products in the year and judged the risks of inventory impairment at the end of the period.

(6) We obtained the gross profit table of all channels of the Company, and judged the probability of the impairment of inventories of different seasons based on product discount information, shopping mall deduction rates and other information we had learned.

(7) We obtained the Company's calculation sheet for inventory write-down and its impairment tests for inventories, checked whether the Company has implemented according to relevant accounting policies and whether write-down recognized in previous periods had any changes in the current period, and analyzed whether the write-down was sufficient.

(II) Recognition of revenue

1. Description of the matter

With regard to revenue recognition, please refer to "Note V (32)" for accounting policies and "Note VII (35) Revenue and cost of revenue" for specific amount.

Since the amount of revenue is significant and a key performance indicator of the Company, there is an inherent risk that the management may manipulate the timing of recognition in order to achieve specific goals or expectations. So, we identified the recognition of revenue as a key audit matter.

2. How the matter was addressed in our audit

Our audit procedures included:

(1) We obtained an understanding of and evaluated the internal control design over the recognition of sales income and tested the effectiveness of key controls;

(2) We checked the revenue recognition policies of the Company and judged whether they are consistent with the requirements of the Accounting Standards for Business Enterprises;

(3) We obtained the store list of the Company and analyzed the distribution and changes of stores to determine whether they match changes in income;

(4) We acquired the agreement signed between the Company and main franchisees and associates, and checked key terms and conditions;

(5) We checked the industrial and commercial information of the Company's main franchisees and associates, to confirm whether there is related party relationship between the Company and the franchisees/associates;

(6) We acquired the goods return and exchange records in the Company's supply chain system, to confirm whether there are any significant, abnormal returns and exchanges that affect income recognition and to review whether the Company has fully accrued losses for returns and exchanges of franchise stores at the end of the reporting period;

(7) We sample-checked the purchase orders, delivery documents, accounting vouchers, payment receipts and other information of the Company and franchise stores;

(8) We sample-checked the monthly statements and payment receipts of the Company and joint operation stores;

(9) We sampled and conducted external confirmation for current sales and current balances, and checked any subsequent payment collections of joint operation stores;

(10) We conducted the sales cutoff test, sample-checked several original sales documents and accounting vouchers before and after the balance sheet date, and compared the dates of the accounting vouchers and the attached shipping records, to assess whether the revenue is included in the appropriate accounting period.

IV. Other Information

The Company's management is responsible for other information. Other information includes the information included in the Company's 2022 Annual Report, but excludes the financial statements and our audit report.

Our audit opinion on the financial statements does not cover the other information and we do not express any form of assurance conclusion thereon.

In connection with our audit of the financial statements, our responsibility is to read the other information and, in doing so, consider whether the other information is materially inconsistent with the financial statements or our knowledge obtained in the audit process or otherwise appears to be materially misstated.

If, based on the work we have performed, we conclude that if there is a material misstatement of this other information, we are required to report that fact. We have nothing to report in this regard.

V. Responsibilities of Management and Governance Layer for Financial Statements

The management of ZD Automotive (Beijing) Co., Ltd. (hereinafter the "Management") is responsible for preparing financial statements in accordance with the Accounting Standards for Business Enterprises, and fairly presenting them; the Management also needs to design, implement and maintain necessary internal control such that the financial statements are free from material misstatements, whether due to fraud or error.

In preparing the financial statements, the Management is responsible for assessing the Company's ability to continue as a going concern, disclosing matters in relation to going concern (if applicable) and applying the going-concern assumption unless the Management intends to liquidate the Company, cease operations, or have no realistic alternative but to do so.

The governance layer is responsible for overseeing the financial reporting process of the Company.

VI. Certified Public Accountants' Responsibilities for the Audit of the Financial Statements

Our objectives are to obtain reasonable assurance about whether these financial statements as a whole are free from material misstatements, whether due to fraud or error, and to issue an audit report that includes our opinion. Reasonable assurance is a high level of assurance, but is not a guarantee that an audit conducted in accordance with the Auditing Standards will always detect a material misstatement when it exists. Misstatements can arise from fraud or error and are considered material if they, individually or in the aggregate, could reasonably be expected to influence the economic decisions of users made on the basis of these financial statements.

As part of our audit work in accordance with the Auditing Standards, we exercised professional judgment and maintained professional skepticism throughout the audit. We also:

(I) Identified and assessed the risks of material misstatement of the financial statements, whether due to fraud or error, design and perform audit procedures responsive to those risks, and obtained audit evidence that is sufficient and appropriate to provide a basis for our opinion. The risk of not detecting a material misstatement resulting from fraud is higher than for one resulting from error, as fraud may involve collusion, forgery, intentional omissions, misrepresentations, or the override of internal control.

(II) Obtained an understanding of internal control relevant to the audit in order to design audit procedures that are appropriate in the circumstances.

(III) Evaluated the appropriateness of accounting policies used and the reasonableness of accounting estimates and related disclosures made by management.

(IV) Concluded on the appropriateness of management's use of the going concern basis of accounting and, based on the audit evidence obtained, whether a material uncertainty exists related to events or conditions that may cast significant doubt on the Company's ability to continue as a going concern. If we conclude that a material uncertainty exists, we are required to draw attention in our audit report to the related disclosures in these financial statements or, if such disclosures are inadequate, to issue a qualified opinion. Our conclusions are based on the audit evidence obtained up to the date of our auditor's report. However, future events or conditions may cause the Company to cease to continue as a going concern.

(V) Evaluated the overall presentation, structure and content of the financial statements, and whether the financial statements represent the underlying transactions and events in a manner that achieves fair presentation.

(VI) Obtained sufficient and appropriate audit evidence regarding the financial information of the entities or business activities within the Company to express an audit opinion on the financial statements. We are responsible for the direction, supervision and performance of the group audit, and remain solely responsible for our audit opinion.

We communicated with the governance layer regarding the planned scope and timing of the audit and significant audit findings, including any significant deficiencies in internal control that we identify during our audit.

We also provided those charged with governance with a statement that we comply with relevant ethical requirements regarding independence, and to communicate with them all relationships and other matters that may reasonably be thought to bear on our independence, and related safeguards (if applicable).

From the matters communicated with those charged with governance, we determined the matters that were of most significance in the audit of the financial statements of the period and are therefore the key audit matters. We described these matters in our audit report unless law or regulation precludes public disclosure about the matter or when, in tiny minority circumstances, we determined that a matter should not be communicated in our report because the adverse consequences of doing so would reasonably be expected to outweigh the public interest benefits of such communication.

II. Financial Statements

Unit of financial statements: RMB

1. Consolidated balance sheet

Prepared by: BIEM.L.FDLKK Garment Co., Ltd.

December 31, 2022

	December 51, 2022	Unit: RMB
Item	December 31, 2022	January 01, 2022
Current assets:		
Monetary funds	1,144,693,949.57	1,082,712,218.58
Settlement reserve		
Lending funds		
Financial assets held for trading	1,378,756,798.87	634,763,818.96
Derivative financial assets		
Notes receivable		
Accounts receivable	252,544,886.96	279,717,057.14
Accounts receivable financing		
Prepayments	28,272,902.29	67,028,355.09
Premiums receivable		
Reinsurance premiums receivable		
Reinsurance contract reserves receivable		
Other receivables	72,134,856.39	89,889,485.22
Including: Interests receivable		
Dividends receivable		
Financial assets purchased under agreements to resell		
Inventory	745,605,174.25	660,214,219.41
Contract assets		
Assets held for sale	137,859,613.49	
Non-current assets due within one year		
Other current assets	364,286,702.97	830,640,713.41
Total current assets	4,124,154,884.79	3,644,965,867.81
Non-current assets:		
Loans and advances		

Debt investments		
Other debt investments		
Long-term receivables		
Long-term equity investments		
Investment in other equity instruments	10,499,383.76	98,099,300.47
Other non-current financial assets		
Investment properties		
Property, plant and equipment	461,506,954.62	244,337,754.20
Construction in progress	70,114,185.76	148,165,548.36
Productive biological assets		
Oil & gas assets		
Right-of-use assets	332,568,088.84	407,448,654.74
Intangible assets	129,012,724.85	119,548,729.29
Development expenses		, ,
Goodwill		
Long-term deferred expenses	111,489,073.31	105,243,120.55
Deferred tax assets	110,006,149.99	93,314,368.55
Other non-current assets	229,534,475.56	1,833,508.45
Total non-current assets	1,454,731,036.69	1,217,990,984.61
Total assets	5,578,885,921.48	4,862,956,852.42
Current liabilities:		
Short-term loans		
Borrowings from central bank		
Placements from banks and other		
financial institutions		
Financial liabilities held for trading		
Derivative financial liabilities		
Notes payable	46,482,171.48	38,098,527.79
Accounts payable	184,779,174.92	126,522,502.78
Prepayments		
Contract liabilities	168,876,645.17	140,669,127.30
Financial assets sold under agreements to repurchase		
Deposits from customers and interbank		
Funds from securities trading agency		
Funds from securities underwriting		
agency		
Employee benefits payable	65,774,838.19	64,027,461.27
Taxes payable	170,728,526.54	130,969,262.60
Other payables	90,368,389.42	55,878,486.28
Including: Interests payable		
Dividends payable		
Service charges and commissions		

payable		
Reinsurance premiums payable		
Liabilities held for sale	1,408,760.31	
Non-current liabilities due within one year	201,658,095.27	197,019,114.42
Other current liabilities	335,666,660.59	328,630,853.34
Total current liabilities	1,265,743,261.89	1,081,815,335.78
Non-current liabilities:		
Insurance contract reserves		
Long-term loans		
Bonds payable		284,554,163.11
* ·		204,554,105.11
Including: Preference shares		
Perpetual bonds		
Lease liabilities	141,295,857.16	217,323,756.45
Long-term payables		
Long-term employee benefits payable		
Provision		
Deferred income	30,000,000.00	30,000,000.00
Deferred tax liabilities	10,363,326.05	2,854,265.46
Other non-current liabilities		
Total non-current liabilities	181,659,183.21	534,732,185.02
Total liabilities	1,447,402,445.10	1,616,547,520.80
Owner's equity:	-,,	-,,
Share capital	570,707,084.00	550,326,712.00
Other equity instruments		27,524,454.16
Including: Preference shares		
Perpetual bonds		
Capital reserve	893,544,757.34	600,470,446.15
Less: Treasury shares		
Other comprehensive income	41,433,816.28	-842,173.72
Special reserves		
Surplus reserves	285,353,542.00	258,110,335.93
General risk reserves		
Retained earnings	2,338,994,313.31	1,809,851,821.97
Total equity attributable to owners of the	4,130,033,512.93	3,245,441,596.49
parent company Equities of minority shareholders		
Total owner's equity	1,449,963.45 4,131,483,476.38	<u>967,735.13</u> <u>3,246,409,331.62</u>
Total liabilities and owner's equity	5,578,885,921.48	4,862,956,852.42
legal representative: Xie Bingzheng	Person in charge of accounting: Tang Xingiao	Person in charge of accounting

Legal representative: Xie Bingzheng Person in charge of accounting: Tang Xinqiao Person in charge of accounting department: Chen Zhihui

2. Balance sheet of the Parent Company

Unit: RMB

Item	December 31, 2022	January 01, 2022
Current assets:		
Monetary funds	1,075,236,394.98	1,001,684,939.89

Financial assets held for trading	1,378,756,798.87	634,763,818.96
Derivative financial assets		
Notes receivable		
Accounts receivable	252,544,886.96	279,717,057.14
Accounts receivable financing		
Prepayments	26,602,650.22	46,156,432.50
Other receivables	71,618,317.39	93,306,779.94
Including: Interests receivable		
Dividends receivable		
Inventory	1,080,676,103.09	921,517,571.29
Contract assets		
Assets held for sale	100,000,000.00	
Non-current assets due within one year		
Other current assets	394,078,391.33	861,560,189.31
Total current assets	4,379,513,542.84	3,838,706,789.03
Non-current assets:		
Debt investments		
Other debt investments		
Long-term receivables		
Long-term equity investments	11,000,000.00	111,000,000.00
Investment in other equity instruments		
Other non-current financial assets		
Investment properties		
Property, plant and equipment	461,506,954.62	244,337,754.20
Construction in progress	70,114,185.76	148,165,548.36
Productive biological assets		
Oil & gas assets		
Right-of-use assets	319,277,363.83	381,889,568.21
Intangible assets	129,012,724.85	119,548,729.29
Development expenses		
Goodwill		
Long-term deferred expenses	110,805,073.31	99,655,978.73
Deferred tax assets	59,564,063.94	52,843,305.91
Other non-current assets	229,534,475.56	1,833,508.45
Total non-current assets	1,390,814,841.87	1,159,274,393.15
Total assets	5,770,328,384.71	4,997,981,182.18
Current liabilities:		
Short-term loans		
Financial liabilities held for trading		
Derivative financial liabilities		
Notes payable	46,482,171.48	38,098,527.79
Accounts payable	373,727,737.85	231,476,161.90

Prepayments		
Contract liabilities	168,876,645.17	140,669,127.30
Employee benefits payable	3,344,560.06	3,243,444.48
Taxes payable	122,450,173.32	93,757,929.83
Other payables	90,191,808.97	54,674,918.89
Including: Interests payable		
Dividends payable		
Liabilities held for sale		
Non-current liabilities due within one	188,492,930.67	183,853,949.82
year		
Other current liabilities	335,666,660.59	328,630,853.34
Total current liabilities	1,329,232,688.11	1,074,404,913.35
Non-current liabilities:		
Long-term loans		
Bonds payable		284,554,163.11
Including: Preference shares		
Perpetual bonds		
Lease liabilities	140,531,323.47	204,320,772.36
Long-term payables		
Long-term employee benefits payable		
Provision		
Deferred income	30,000,000.00	30,000,000.00
Deferred tax liabilities	3,198,694.64	2,854,265.46
Other non-current liabilities	5,170,074,04	2,004,200.40
Total non-current liabilities	172 720 010 11	521 720 200 02
	173,730,018.11	521,729,200.93
Total liabilities	1,502,962,706.22	1,596,134,114.28
Owner's equity: Share capital	570,707,084.00	550,326,712.00
Other equity instruments	576,767,001.00	27,524,454.16
Including: Preference shares		
Perpetual bonds		
Capital reserve	893,544,757.34	600,470,446.15
Less: Treasury shares		
Other comprehensive income		
Special reserves		
Surplus reserves	285,353,542.00	258,110,335.93
Retained earnings	2,517,760,295.15	1,965,415,119.66
Total owner's equity	4,267,365,678.49	3,401,847,067.90
Total liabilities and owner's equity	5,770,328,384.71	4,997,981,182.18

3. Consolidated income statement

Unit: RMB

Item	2022	2021
I. Total Revenue	2,884,841,760.82	2,719,989,257.14
Including: Revenue	2,884,841,760.82	2,719,989,257.14

Interest income		
Insurance premiums earned		
Service charge and		
commission income		
II. Costs and Expenses	2,001,816,372.02	1,960,636,804.05
Including: Cost of revenue	652,016,624.24	634,160,601.71
Interest expense		
Service charge and commission expense		
Surrender value		
Net benefit payments		
Net insurance liability reserves		
Policy dividends		
Reinsurance expenses		
Taxes and surcharges	25,394,739.63	23,962,477.58
Selling expenses	1,036,372,556.97	1,041,052,486.14
Administrative expenses	195,632,058.12	156,267,574.26
R&D expenses	100,182,947.69	83,388,128.67
Finance expenses	-7,782,554.63	21,805,535.69
Including: Interest fees	20,263,656.64	39,729,487.13
Interest income	28,967,907.61	18,147,338.76
Plus: Other income	23,253,459.19	14,781,618.40
Return on investment ("-" indicates loss)	39,390,949.38	38,815,870.23
Including: Return on investment in associates and joint ventures		
Income from the derecognition of financial assets measured at amortized cost		
Exchange gains ("-" indicates loss)		
Gains from net exposure hedging ("-" indicates loss)		
Gains from changes in fair value ("-" indicates loss)	4,950,075.80	3,424,832.00
Credit impairment losses ("-" indicates loss)	2,269,925.82	314,860.76
Asset impairment losses ("-" indicates loss)	-99,445,469.97	-78,683,952.73
Gains on disposal of assets ("-" indicates loss)	1,862,946.66	-253,775.79
III. Operating Profit ("-" indicates loss)	855,307,275.68	737,751,905.96
Plus: Non-operating revenue	3,017,693.32	531,942.90
Less: Non-operating expenses	2,681,429.95	5,613,342.65
IV. Total Profit ("-" indicates total loss)	855,643,539.05	732,670,506.21

Less: Income tax expense	128,044,331.11	108,129,572.76
V. Net Profit ("-" indicates net loss)	727,599,207.94	624,540,933.45
i. Classified by operation sustainability		- <u>}</u>
1. Net profit from continued	727,599,207.94	624,540,933.45
operation ("-" indicates net loss)	121,399,201.94	024,340,933.43
2. Net profit from discontinued		
operation ("-" indicates net loss)		
ii. Classified by attribution of		
ownership		
1. Net profit attributable to	727,597,822.61	624,541,483.00
shareholders of the parent company		
2. Minority shareholders' profits and	1,385.33	-549.55
losses		
VI. Net Amount of Other Comprehensive Income after Tax	42,756,832.99	5,462,550.69
Total other comprehensive after-tax		
net income attributable to owners of the	42,275,990.00	5,406,986.92
parent company	0, <i>10, 70, 10</i> موليد ا	5,700,700.72
i. Other comprehensive income not		
able to be reclassified into profit or loss	42,275,990.00	5,406,986.92
1. Changes of remeasurement of		
defined benefit plan		
2. Other comprehensive income		
that cannot be transferred into the profit	42,275,990.00	5,406,986.92
or loss under equity method		
3. Changes in fair value of		
investment in other equity instruments		
4. Changes in fair value of credit		
risk of the enterprise		
5. Others		
ii. Other comprehensive income		
reclassified into profit or loss		
1. Other comprehensive income		
to be transferred into profit or loss under		
equity method		
2. Changes in fair value of other		
debt investments		
3. Financial assets reclassified into other comprehensive income		
4. Credit loss provision of		
investment in other debt investments		
5. Reserve of cash flow hedge		
6. Converted difference in foreign		
currency financial statements		
7. Others		
Total other comprehensive after-tax		
net income attributable to minority	480,842.99	55,563.77
shareholders		
VII. Total Comprehensive Income	770,356,040.93	630,003,484.14
Total comprehensive income		
attributable to owners of the parent	769,873,812.61	629,948,469.92
company		
Total comprehensive income	482,228.32	55,014.22
attributable to minority shareholders	102,220.52	55,014.22
VIII. Earnings per Share		
i. Basic earnings per share	1.28	1.15
ii. Diluted earnings per share	1.28	1.15

Legal representative: Xie Bingzheng Person in charge of accounting: Tang Xinqiao Person in charge of accounting department: Chen Zhihui

4. Income statement of the Parent Company

		Unit: RMB
Item	2022	2021
I. Revenue	2,884,275,568.81	2,719,989,257.14
Less: Cost of revenue	904,955,705.51	908,931,832.35
Taxes and surcharges	18,428,010.59	18,989,718.37
Selling expenses	849,949,549.93	832,868,004.50
Administrative expenses	105,797,517.32	81,338,858.08
R&D expenses	100,182,947.69	83,388,128.67
Finance expenses	-7,741,089.97	21,048,966.28
Including: Interest fees	19,336,942.44	38,214,760.84
Interest income	27,976,020.32	17,369,687.41
Plus: Other income	2,289,109.36	3,268,741.44
Return on investment ("-"	2,207,107.50	5,200,741.44
indicates loss)	39,390,949.38	38,815,870.23
Including: Return on investment in associates and joint ventures		
Profits from derecognition of financial assets at amortized cost		
Gains from net exposure hedging ("-" indicates loss)		
Gains from changes in fair value ("-" indicates loss)	4,950,075.80	3,424,832.00
Credit impairment losses ("-" indicates loss)	2,278,474.53	330,127.11
Asset impairment losses ("-" indicates loss)	-99,445,469.97	-78,683,952.73
Gains on disposal of assets ("-" indicates loss)	1,862,946.66	-253,775.79
II. Operating Profit ("-" indicates loss)	864,029,013.50	740,325,591.15
Plus: Non-operating revenue	3,017,693.32	514,429.16
Less: Non-operating expenses	2,681,429.95	5,613,342.65
III. Total Profit ("-" indicates total loss)	864,365,276.87	735,226,677.66
Less: Income tax expense	113,564,770.11	102,403,424.54
IV. Net Profit ("-" indicates net loss)	750,800,506.76	632,823,253.12
i. Net profit from continued operation ("-" indicates net loss)	750,800,506.76	632,823,253.12
ii. Net profit from discontinued operation ("-" indicates net loss) V. Net Amount of Other Comprehensive Income after Tax i. Other comprehensive income not		

able to be reclassified into profit or loss		
1. Changes of remeasurement of		
defined benefit plan		
2. Other comprehensive income		
that cannot be transferred into the profit		
or loss under equity method		
3. Changes in fair value of		
investment in other equity instruments		
4. Changes in fair value of credit		
risk of the enterprise		
5. Others		
ii. Other comprehensive income		
reclassified into profit or loss		
1. Other comprehensive income		
to be transferred into profit or loss under		
equity method		
2. Changes in fair value of other		
debt investments		
3. Financial assets reclassified		
into other comprehensive income		
4. Credit loss provision of		
investment in other debt investments		
5. Reserve of cash flow hedge		
6. Converted difference in foreign		
currency financial statements		
7. Others		
VI. Total Comprehensive Income	750,800,506.76	632,823,253.12
VII. Earnings per Share		
i. Basic earnings per share		
ii. Diluted earnings per share		

5. Consolidated cash flow statement

Item	2022	2021
I. Cash Flows from Operating Activities:		
Cash received from sale of goods or rendering of services	2,912,700,151.82	2,753,544,575.74
Net increase in deposits from customers, banks and non-bank financial institutions		
Net increase in borrowings from central bank		
Net increase in placements from other financial institutions		
Cash received from premiums of direct insurance contracts		
Net cash from reinsurance business		
Net increase in policyholder deposits and investment funds		
Cash received from interests, service charges and commissions		
Net increase in placements from banks and other financial institutions		

Net increase in repo service fund		
Net cash from agent securities trading		
Tax rebates		
Cash received related to other		
operating activities	76,294,211.63	40,540,104.87
Subtotal of cash inflow from operating activities	2,988,994,363.45	2,794,084,680.61
Cash paid for goods purchased and services rendered	917,778,833.13	796,569,983.10
Net loans and advances to customers		
Net increase in deposits with the central bank, banks and non-bank financial institutions		
Cash paid for claims of direct insurance contracts		
Net increase in placements with banks and non-bank financial institutions		
Cash paid for interests, fees and commissions		
Cash paid for policy dividends		
Cash paid to and on behalf of employees	442,464,522.86	409,595,105.86
Tax payments	364,547,362.69	308,402,214.51
Cash paid related to other operating activities	321,967,610.95	381,993,739.07
Subtotal of cash outflow from operating activities	2,046,758,329.63	1,896,561,042.54
Net cash flows from operating activities	942,236,033.82	897,523,638.07
II. Cash Flows from Investing Activities:		
Cash received from recovery of investment		
Cash received from return on investments	40,348,045.27	40,700,749.76
Net cash received from the disposal of property, plant and equipment, intangible assets, and other long-lived assets	1,400.00	116,729.13
Net cash received from the disposal of subsidiaries and other business entities		
Cash received related to other investing activities	5,192,767,000.00	3,130,000,000.00
Subtotal of cash inflow from investing activities	5,233,116,445.27	3,170,817,478.89
Cash paid for the acquisition and construction of property, plant and equipment, intangible assets, and other long-lived assets	499,061,940.06	215,579,606.23
Cash paid for investments		
Net increase in pledged loans		
Net cash paid for acquisition of subsidiaries and other business entities		
Cash paid related to other investing activities	5,417,017,365.00	3,139,000,000.00
Subtotal of cash outflow from investing activities	5,916,079,305.06	3,354,579,606.23

Net cash flows from investing activities	-682,962,859.79	-183,762,127.34
III. Cash Flows from Financing		
Activities:		
Cash received from capital		
contribution		
Including: Proceeds received by		
subsidiaries from minority shareholders'		
investment		
Cash received from borrowings		
Cash received related to other		
financing activities		
Subtotal of cash inflow from financing		
activities		
Cash paid for repayments of		
borrowings		
Cash paid for interest expenses and		
distribution of dividends or profits	171,212,125.20	166,432,183.18
Including: Dividend and profit paid by		
subsidiaries to minority shareholders		
Cash paid related to other financing	46 000 000 55	59 505 1(9 20
activities	46,988,239.55	58,595,168.29
Subtotal of cash outflow from financing	218,200,364.75	225,027,351.47
activities	218,200,504.75	223,027,551.47
Net cash flows from financing activities	-218,200,364.75	-225,027,351.47
IV. Effect of Exchange Rate Changes on		
Cash and Cash Equivalents		
V. Net Increase in Cash and Cash	41,072,809.28	488,734,159.26
Equivalents	11,072,009.20	100,754,159.20
Plus: Opening balance of cash and	1,058,018,706.05	569,284,546.79
cash equivalents	1,000,010,700.00	505,204,540.75
VI. Closing Balance of Cash and Cash	1,099,091,515.33	1,058,018,706.05
Equivalents	1,077,071,010.00	1,000,010,700.00

6. Cash flow statement of the Parent Company

		Unit: RMB
Item	2022	2021
I. Cash Flows from Operating Activities:		
Cash received from sale of goods or rendering of services	2,912,410,027.13	2,753,005,028.87
Tax rebates		
Cash received related to other operating activities	54,337,974.51	28,232,062.82
Subtotal of cash inflow from operating activities	2,966,748,001.64	2,781,237,091.69
Cash paid for goods purchased and services rendered	1,228,869,363.19	1,270,471,067.33
Cash paid to and on behalf of employees	66,309,429.15	57,528,684.66
Tax payments	293,328,255.65	268,948,328.65
Cash paid related to other operating activities	441,588,912.81	351,748,141.22
Subtotal of cash outflow from operating activities	2,030,095,960.80	1,948,696,221.86
Net cash flows from operating activities	936,652,040.84	832,540,869.83
II. Cash Flows from Investing Activities:		

Cash received from recovery of		
investment		
Cash received from return on	40.249.045.27	40,700,740,77
investments	40,348,045.27	40,700,749.76
Net cash received from the disposal of		
property, plant and equipment, intangible	1,400.00	116,729.13
assets, and other long-lived assets		
Net cash received from the disposal of		
subsidiaries and other business entities		
Cash received related to other		
investing activities	5,192,767,000.00	3,130,000,000.00
Subtotal of cash inflow from investing		
activities	5,233,116,445.27	3,170,817,478.89
Cash paid for the acquisition and		
construction of property, plant and		
equipment, intangible assets, and other	499,061,940.06	209,979,606.23
long-lived assets		
Cash paid for investments		
Net cash paid for acquisition of		
subsidiaries and other business entities		
Cash paid related to other investing	5,417,017,365.00	3,139,000,000.00
activities		
Subtotal of cash outflow from investing	5,916,079,305.06	3,348,979,606.23
activities		
Net cash flows from investing activities	-682,962,859.79	-178,162,127.34
III. Cash Flows from Financing		
Activities:		
Cash received from capital		
contribution		
Cash received from borrowings		
Cash received related to other	3,798,938.99	3,363,413.96
financing activities	5,190,950.99	5,505,115.90
Subtotal of cash inflow from financing	3,798,938.99	3,363,413.96
activities	5,776,756.77	5,505,415.70
Cash paid for repayments of		
borrowings		
Cash paid for interest expenses and	171 212 125 20	166 422 192 19
distribution of dividends or profits	171,212,125.20	166,432,183.18
Cash paid related to other financing	22 822 074 05	45 244 497 02
activities	33,823,074.95	45,244,487.92
Subtotal of cash outflow from financing	205 025 200 15	011 (7((71 10
activities	205,035,200.15	211,676,671.10
Net cash flows from financing activities	-201,236,261.16	-208,313,257.14
IV. Effect of Exchange Rate Changes on		
Cash and Cash Equivalents		
V. Net Increase in Cash and Cash		
Equivalents	52,452,919.89	446,065,485.35
Plus: Opening balance of cash and		
	976,991,427.36	530,925,942.01
cash equivalents		1
cash equivalents VI. Closing Balance of Cash and Cash		

7. Consolidated statement of changes in owner's equity

Amount of the current period

							2022							
			Equit	y attribu	table to	owners	of the Pa	arent Cor	npany					
Item	Shar e capit al	Perp etual bond s	-	Capi tal reser ve	Less: Trea sury share s	Othe r com preh ensiv e inco me	Spec ial reser ves	Surp lus reser ves	Gene ral risk reser ves	Retai ned earni ngs	Othe rs	Subt otal	Equi ty of mino rity share hold ers	Total own er's equit y
I. Closing Balance of Previous Year	550, 326, 712. 00		27,5 24,4 54.1 6	600, 470, 446. 15		- 842, 173. 72		258, 110, 335. 93		1,80 9,85 1,82 1.97		3,24 5,44 1,59 6.49	967, 735. 13	3,24 6,40 9,33 1.62
Plus: Changes in accounting policies														
Correction of previous period errors														
Business combinatio ns under common control														
Others														
II. Opening Balance of Current Year	550, 326, 712. 00		27,5 24,4 54.1 6	600, 470, 446. 15		842, 173. 72		258, 110, 335. 93		1,80 9,85 1,82 1.97		3,24 5,44 1,59 6.49	967, 735. 13	3,24 6,40 9,33 1.62
III. Changes in the Period ("-" Indicates Decrease)	20,3 80,3 72.0 0		27,5 24,4 54.1 6	293, 074, 311. 19		42,2 75,9 90.0 0		27,2 43,2 06.0 7		529, 142, 491. 34		884, 591, 916. 44	482, 228. 32	885, 074, 144. 76
(I) Total comprehen sive income						42,2 75,9 90.0 0				727, 597, 822. 61		769, 873, 812. 61	482, 228. 32	770, 356, 040. 93
(II) Capital contribute d or reduced by owners	20,3 80,3 72.0 0		- 27,5 24,4 54.1 6	293, 074, 311. 19								285, 930, 229. 03		285, 930, 229. 03
1. Ordinary shares contribute														

d by									
owners						 		 	
2. Capital contribute d by owners of other equity instrument s	20,3 80,3 72.0 0		- 27,5 24,4 54.1 6	293, 074, 311. 19				285, 930, 229. 03	285, 930, 229. 03
3. Share- based payments recognized as owner's equity									
4. Others									
(III) Profit distributio n						27,2 43,2 06.0 7	198, 455, 331. 27	171, 212, 125. 20	171, 212, 125. 20
1. Appropriat ion of surplus reserves						27,2 43,2 06.0 7	27,2 43,2 06.0 7		
2. Appropriat ion of general risk reserves									
3. Distributio n to owners (or shareholde rs)							171, 212, 125. 20	171, 212, 125. 20	171, 212, 125. 20
4. Others									
(IV) Internal carry-over of owner's equity									
1. Capital (or share capital) increased from capital reserves									
2. Capital (or share									

capital) increased from surplus reserves									
3. Surplus reserve offsetting losses									
4. Retained earnings carried over from changes in defined benefit plans									
5. Retained earnings carried over from other comprehen sive income									
6. Others (V) Special reserves									
1. Appropriat ion for the period									
2. Use for the period (VI)									
Others					 	 			
IV. Closing Balance of the Period	570, 707, 084. 00		893, 544, 757. 34	41,4 33,8 16.2 8	285, 353, 542. 00	2,33 8,99 4,31 3.31	4,13 0,03 3,51 2.93	1,44 9,96 3.45	4,13 1,48 3,47 6.38

Amount of last period

								2021							
	Equity attributable to owners of the Parent Company										Equi				
Item	Shar		ther equ	-	Capi	Less: Trea	Othe r	Spec ial	Surp	Gene ral	Retai	Othe	Subt	ty of mino rity	Total own er's
	e capit al	Prefe renc e	Perp etual bond	Othe rs	tal reser ve	sury share s	com preh ensiv	reser ves	lus reser ves	risk reser ves	ned earni ngs	rs	otal	share hold ers	equit y

		share s	S			e inco me					
I. Closing Balance of Previous Year	524, 075, 085. 00			63,6 61,1 35.5 4	226, 927, 846. 51	- 6,24 9,16 0.64	194, 828, 010. 62	1,41 3,58 2,87 2.58	2,41 6,82 5,78 9.61	912, 720. 91	2,41 7,73 8,51 0.52
Plus: Changes in accounting policies											
Correction of previous period errors											
Business combinatio ns under common control											
Others II. Opening Balance of Current Year	524, 075, 085. 00			63,6 61,1 35.5 4	226, 927, 846. 51	- 6,24 9,16 0.64	 194, 828, 010. 62	1,41 3,58 2,87 2.58	2,41 6,82 5,78 9.61	912, 720. 91	2,41 7,73 8,51 0.52
III. Changes in the Period ("-" Indicates Decrease)	26,2 51,6 27.0 0			36,1 36,6 81.3 8	373, 542, 599. 64	5,40 6,98 6.92	63,2 82,3 25.3 1	396, 268, 949. 39	828, 615, 806. 88	55,0 14.2 2	828, 670, 821. 10
(I) Total comprehen sive income						5,40 6,98 6.92		624, 541, 483. 00	629, 948, 469. 92	55,0 14.2 2	630, 003, 484. 14
(II) Capital contribute d or reduced by owners	26,2 51,6 27.0 0			36,1 36,6 81.3 8	373, 542, 599. 64				363, 657, 545. 26		363, 657, 545. 26
1. Ordinary shares contribute d by owners											
2. Capital contribute d by owners of other equity	26,2 51,6 27.0 0			36,1 36,6 81.3 8	373, 542, 599. 64				363, 657, 545. 26		363, 657, 545. 26

in all in a l	1			1]
instrument s								
3. Share- based payments recognized as owner's equity								
4. Others								
(III) Profit distributio n					63,2 82,3 25.3 1	- 228, 272, 533. 61	- 164, 990, 208. 30	- 164, 990, 208. 30
1. Appropriat ion of surplus reserves					63,2 82,3 25.3 1	63,2 82,3 25.3 1		
2. Appropriat ion of general risk reserves								
3. Distributio n to owners (or shareholde rs)						164, 990, 208. 30	164, 990, 208. 30	164, 990, 208. 30
4. Others								
(IV) Internal carry-over of owner's equity								
1. Capital (or share capital) increased from capital reserves								
2. Capital (or share capital) increased from surplus reserves								
3. Surplus reserve offsetting								

losses										
4. Retained earnings carried over from changes in defined benefit plans										
5. Retained earnings carried over from other comprehen sive income										
6. Others (V) Special reserves										
1. Appropriat ion for the period										
2. Use for the period										
(VI) Others										
IV. Closing Balance of the Period	550, 326, 712. 00		27,5 24,4 54.1 6	600, 470, 446. 15	- 842, 173. 72	258, 110, 335. 93	1,80 9,85 1,82 1.97	3,24 5,44 1,59 6.49	967, 735. 13	3,24 6,40 9,33 1.62

8. Statement of changes in owner's equity of the Parent Company

Amount of the current period

						20)22					
Item	Share capital	Other of Prefere nce shares	Perpet ual bonds	Others	Capital reserve	Less: Treasu ry shares	Other compr ehensi ve incom e	Specia l reserve s	Surplu s reserve s	Retain ed earnin gs	Others	Total owner' s equity
I. Closing Balance of Previous Year	550,32 6,712. 00			27,524 ,454.1 6	600,47 0,446. 15				258,11 0,335. 93	1,965, 415,11 9.66		3,401, 847,06 7.90
Plus:												

Changes in accounting policies								
Correction of previous period errors								
Others								
II. Opening Balance of Current Year	550,32 6,712. 00		27,524 ,454.1 6	600,47 0,446. 15		258,11 0,335. 93	1,965, 415,11 9.66	3,401, 847,06 7.90
III. Changes in the Period ("-" Indicates Decrease)	20,380 ,372.0 0		27,524 ,454.1 6	293,07 4,311. 19		27,243 ,206.0 7	552,34 5,175. 49	865,51 8,610. 59
(I) Total comprehensi ve income							750,80 0,506. 76	750,80 0,506. 76
(II) Capital contributed or reduced by owners	20,380 ,372.0 0		- 27,524 ,454.1 6	293,07 4,311. 19				285,93 0,229. 03
1. Ordinary shares contributed by owners								
2. Capital contributed by owners of other equity instruments	20,380 ,372.0 0		- 27,524 ,454.1 6	293,07 4,311. 19				285,93 0,229. 03
3. Share- based payments recognized as owner's equity								
4. Others								
(III) Profit distribution						27,243 ,206.0 7	- 198,45 5,331. 27	- 171,21 2,125. 20
1. Appropriatio n of surplus reserves						27,243 ,206.0 7	- 27,243 ,206.0 7	
2. Distribution to owners (or shareholders)							171,21 2,125. 20	171,21 2,125. 20
3. Others								

(IV) Internal carry-over of owner's equity							
1. Capital (or share capital) increased from capital reserves							
2. Capital (or share capital) increased from surplus reserves							
3. Surplus reserve offsetting losses							
4. Retained earnings carried over from changes in defined benefit plans							
5. Retained earnings carried over from other comprehensi ve income							
6. Others (V) Special reserves							
1. Appropriatio n for the period							
2. Use for the period							
(VI) Others IV. Closing Balance of the Period	570,70 7,084. 00		893,54 4,757. 34		285,35 3,542. 00	2,517, 760,29 5.15	4,267, 365,67 8.49

Amount of last period

						FY	2021					
Item	Share capital		equity instr	uments Others	Capital reserve	Less: Treasu	Other compr	Specia 1	Surplu s	Retain ed	Others	Total owner'
	upitur	Prefere	Perpet	Oulers	1000110	ry	ehensi	reserve	reserve	earnin		S

		nce shares	ual bonds			shares	ve incom e	S	S	gs	equity
I. Closing Balance of Previous Year	524,07 5,085. 00			63,661 ,135.5 4	226,92 7,846. 51				194,82 8,010. 62	1,560, 864,40 0.15	2,570, 356,47 7.82
Plus: Changes in accounting policies											
Correction of previous period errors											
Others											
II. Opening Balance of Current Year	524,07 5,085. 00			63,661 ,135.5 4	226,92 7,846. 51				194,82 8,010. 62	1,560, 864,40 0.15	2,570, 356,47 7.82
III. Changes in the Period ("-" Indicates Decrease)	26,251 ,627.0 0			- 36,136 ,681.3 8	373,54 2,599. 64				63,282 ,325.3 1	404,55 0,719. 51	831,49 0,590. 08
(I) Total comprehensive income										632,82 3,253. 12	632,82 3,253. 12
(II) Capital contributed or reduced by owners	26,251 ,627.0 0			- 36,136 ,681.3 8	373,54 2,599. 64						363,65 7,545. 26
1. Ordinary shares contributed by owners											
2. Capital contributed by owners of other equity instruments	26,251 ,627.0 0			- 36,136 ,681.3 8	373,54 2,599. 64						363,65 7,545. 26
3. Share-based payments recognized as owner's equity											
4. Others											
(III) Profit distribution									63,282 ,325.3 1	228,27 2,533. 61	- 164,99 0,208. 30
1. Appropriation of surplus reserves									63,282 ,325.3 1	63,282 ,325.3 1	
2. Distribution to owners (or										- 164,99 0,208.	- 164,99 0,208.

shareholders)							30	30
3. Others								
(IV) Internal carry-over of owner's equity								
1. Capital (or share capital) increased from capital reserves								
2. Capital (or share capital) increased from surplus reserves								
3. Surplus reserve offsetting losses								
4. Retained earnings carried over from changes in defined benefit plans								
5. Retained earnings carried over from other comprehensive income								
6. Others (V) Special								
1. Appropriation for the period								
2. Use for the period								
(VI) Others								
IV. Closing Balance of the Period	550,32 6,712. 00		27,524 ,454.1 6	600,47 0,446. 15		258,11 0,335. 93	1,965, 415,11 9.66	3,401, 847,06 7.90

III. Basic Information of the Company

Registered address of the Company and office address of the headquarters: No. 608 East Xingye Avenue, Nancun Town, Panyu

District, Guangzhou City

Principal business activities: R&D and design of brand clothing, brand promotion, marketing network construction and supply chain management

Date of approval for the issue of the financial statements: April 26, 2023

In the reporting period, the Company had 9 subsidiaries that were included in the consolidated scope, as detailed in "Note IX Equities in Other Entities". Compared with the previous period, three new subsidiaries were established and added, which are detailed in "Note VIII Changes in Consolidated Scope".

IV. Preparation Basis for Financial Statements

1. Basis of preparation

The Company has prepared the financial statements on a going concern based on actual transactions and events that are recognized and measured in accordance with the *Accounting Standards for Business Enterprises - Basic Standards* as well as other specific accounting standards, application guidelines, standard interpretations and other relevant regulations (hereinafter collectively referred to as "Accounting Standards for Business Enterprises") and in combination with provisions set out in *Rules No. 15 on the Preparation of Information Disclosure Documents by Companies That Offer Securities to the Public - General Rules for Financial Statements* (2014 Revision) issued by China Securities Regulatory Commission.

2. Going concern

The Company has the ability to continue as a going concern for at least 12 months following the end of the reporting period. There are no material events that will affect the Company's going concern.

V. Significant Accounting Policies and Accounting Estimates

Specific accounting policies and accounting estimates:

The Company has set out specific accounting policies and accounting estimates for transactions and events with relation to revenue recognition, provision for inventory impairment, expected credit loss of receivables, etc. based on its production and operation characteristics in accordance with relevant provisions of the *Accounting Standards for Business Enterprises*.

1. Statement of compliance with the Accounting Standards for Business Enterprises

The financial statements of the Company conform to the requirements set out in the Accounting Standards for Business Enterprises and truthfully and completely reflect the financial status, operating results, changes in owner's equity, cash flow, and other relevant information of the Company.

2. Accounting period

The accounting year of the Company is from January 1 to December 31 of each calendar year.

3. Operating cycle

The Company sets 12 months as a full operating cycle.

4. Standard currency for accounting

The Company uses RMB as the standard currency for bookkeeping.

5. Accounting treatment measures of business combinations of entities under common control and business combinations of entities not under common control

1. Business combinations of entities under common control: Assets and liabilities acquired by the Company in the business combination are measured at the book value of the combined party's assets and liabilities (including the goodwill incurred to the ultimate controlling party from the acquisition of the combined party) in the financial statements of the ultimate controlling party on the combination date. If there are differences between the book values of the net assets acquired and the book values of the combination consideration paid (or the par values of the issued shares), the difference will be used to adjust capital reserves or share premiums. Where capital reserves or share premiums are insufficient to offset, retained earnings will be adjusted.

2. Business combinations of entities not under common control: Assets paid by the Company as the consideration of business combination on the acquisition date or liabilities incurred to or assumed by the Company are measured at fair value, and the difference between their fair value and book value is included in the profit and loss of the current period. If the costs of business combinations are higher than the fair values of identifiable net assets of the acquiree on the acquisition date, the gap between them is confirmed as goodwill. If the costs of business combinations are lower than the fair values of the fair values of identifiable assets and liabilities obtained as well as the fair values of the non-cash assets or equity securities issued that are used as the consideration of the combination are reassessed; if, upon reassessment, the determined fair values of the identifiable assets and liabilities are defined as reasonable, the difference between the business combination costs and the fair values of the identifiable net assets of the acquiree is included in the non-operating revenue of the period when the combination occurs.

For business combinations not under common control that are achieved in stages, the business combination costs shall be the sum of the consideration paid on the acquisition date and fair values of the equities in the acquiree held before the acquisition date. Meanwhile, the equities in the acquiree held before the acquisition date shall be remeasured at the fair value on the acquisition date, and the difference between the fair value and the book value is recognized as the return on investment of the current period. For other comprehensive income incurred from the long-term equity investment of equities in the acquiree held before the acquisition date as calculated under the equity model, accounting processing shall be done by adopting the same basis for directly disposing relevant assets or liabilities of the acquiree. That is, other changes in shareholders' equity, except for net profit and loss, other

comprehensive income and profit distribution, shall be transferred to the return on investment of the current period. For other equity instrument investments in the acquiree held before the acquisition date, the changes in the fair value of the equity instrument investments accumulated under other comprehensive income before the acquisition date are transferred to retained profits and losses.

3. Treatment of relevant expenses in business combination: Intermediary fees for auditing, legal services, evaluation, consultation, etc. and other relevant management expenses incurred for the business combination are included in the profit and loss of the period when they occur; the transaction fees of the equity securities or debt securities issued as the consideration for the combination are included in the initial recognition amount of the equity securities or debt securities.

6. Methods for preparation of consolidated financial statements

1. Scope of consolidated financial statements

The consolidation scope of consolidated financial statements shall be subject to the basis of control, which includes not only subsidiaries determined based on voting rights (or similar rights) themselves or in combination with other arrangements, but also structured entities determined based on one or more contractual arrangements. Control refers to the power the investor owns against the investee which allows the investor to enjoy the variable return by attending relevant activities of the investee and to be capable of using such power to affect the amount of return.

2. Combination procedures

The consolidated financial statements are prepared based on the financial statements of the Company and its subsidiaries and other relevant information.

The Company unifies the accounting policies and accounting periods adopted by its subsidiaries, so that they are consistent with those adopted by the Company. During preparation of the consolidated financial statements, the materiality principle is followed; i.e. internal transactions and equity investment projects between the parent company and the subsidiary and between subsidiaries are offset.

The equities and profits and losses attributable to minority shareholders of subsidiaries are listed separately under the item of "owner's equity" in the consolidated balance sheet and under the item of "net profit" in the consolidated income statement. If the loss of a subsidiary which is shared by its minority shareholders exceeds the minority shareholders' share in the owner's equity of the subsidiary at the beginning of the period, the equity of minority shareholders shall be reduced.

(1) Addition of subsidiary and business

If subsidiaries and businesses are added due to business combinations of enterprises under the same control during the reporting period, the opening balance of the consolidated balance sheet should be adjusted; the consolidated income statement should include the incomes, expenses and profits of these subsidiaries and businesses from the beginning to the end of the reporting period when the combination occurs; the consolidated cash flow statement should include cash flows of these subsidiaries and businesses from the beginning to the end of the reporting period when the combination occurs. Meanwhile, relevant items in the comparative statements should be adjusted, as if the consolidated reporting entity had been existing since the time when the ultimate controlling party began to have control.

If subsidiaries and businesses are added due to business combinations of enterprises not under the same control during the reporting period, the opening balance of the consolidated balance sheet are not adjusted; the consolidated income statement should include the incomes, expenses and profits of these subsidiaries and businesses from the acquisition date to the end of the reporting period; the consolidated cash flow statement should include cash flows of these subsidiaries and businesses from the acquisition date to the acquisition date to the end of the reporting date to the end of the reporting period.

The Company prepares consolidated financial statements based on the amount of identifiable assets, liabilities and contingent liabilities on the balance sheet date of the current period as determined on the basis of their fair values in the individual financial statements of the subsidiary on the acquisition date. If the costs of business combinations are higher than the identifiable net assets of the acquiree, the gap between them is confirmed as goodwill. If the costs of business combinations are lower than the identifiable net assets of the acquiree, the gap between them, upon reassessment, is included in the profit and loss of the current period.

For business combinations not under common control that are achieved through multiple transactions in stages, when compiling the consolidated financial statements, the equities in the acquiree held before the acquisition date should be remeasured at the fair value on the acquisition date, and the difference between the fair value and the book value is recognized as the return on investment of the current period. For other comprehensive income incurred from the long-term equity investment of equities in the acquiree held before the acquisition date as calculated under the equity model, accounting processing shall be done by adopting the same basis for directly disposing relevant assets or liabilities of the acquiree. That is, other changes in shareholders' equity, except for net profit and loss, other comprehensive income and profit distribution, shall be transferred to the return on investment of the fair value of the equity instrument investments accumulated under other comprehensive income before the acquisition date are transferred to retained profits and losses.

(2) Disposal of subsidiaries and businesses

A. General disposal methods

Where the Company disposes subsidiaries and businesses during the reporting period, the incomes, expenses and profits of these subsidiaries and businesses from the beginning of the reporting period to the disposition date are included in the consolidated income statement, while their cash flows from the beginning of the period to the disposition date are included in the consolidated cash flow statement.

If the Company loses control of a subsidiary due to partial disposal of equity investment or other reasons, the remaining equity should be remeasured in the consolidated financial statements at fair value on the date of loss of control. The sum of consideration obtained from equity disposal and fair value of the remaining equity, minus the Company's share in the subsidiary's net assets proportional to its original shareholding percentage that is continuously calculated from the acquisition date or acquisition date, is recognized as return on investment of the reporting period when the loss of control takes place. For other comprehensive income

incurred from the equity investment in the subsidiary, accounting processing is done by adopting the same basis for directly disposing relevant assets or liabilities of the subsidiary at the loss of control. That is, other changes in shareholders' equity, except for net profit and loss, other comprehensive income and profit distribution, shall be transferred to the return on investment of the period when the control is lost.

B. Disposal of equities in steps until loss of control

Where the Company loses control of a subsidiary by disposing equity investments in the subsidiary in steps, if those transactions of equity disposal are a package deal, each transaction shall be treated as a transaction that results in loss of control of the subsidiary in accounting processing. However, the difference between each disposal price before loss of control and the Company's share in the subsidiary's net assets proportional to the disposed equity shall be recognized as other comprehensive income in the consolidated financial statements and, upon loss of control, transferred to the profit and loss of the current period.

If the terms, conditions, and economic effects of transactions of disposing equity investment in the subsidiary conform to one or more of the following circumstances, that means these multiple transactions should be treated as package deals in accounting processing:

(A) those transactions are reached at the same time or after taking into consideration the influence of each other;

(B) those transactions together produce a complete commercial outcome;

(C) the occurrence of one transaction depends on the occurrence of at least one other transaction;

(D) one transaction alone does not seem to be economical, but all those transactions are economical when are considered as a whole.

(3) Purchase of minority stakes in subsidiaries

The difference between the long-term equity investment newly acquired by the Company due to the purchase of minority stakes and its share in the identifiable net assets of the subsidiary proportional to the increased shareholding ratio as continuous ly calculated from the acquisition date (or combination date) is used to adjust the capital premium or share premium under capital reserve in the consolidated balance sheet; if the capital premium or share premium is insufficient to offset, retained earnings will be adjusted.

(4) Partial disposal of equity investment in subsidiaries without losing control

The consideration received by the Company for disposing the long-term equity investments in a subsidiary without losing control and its share in the identifiable net assets of the subsidiary proportional to the disposed equity ratio as continuously calculated from the acquisition date (or combination date) is used to adjust the capital premium or share premium under capital reserve in the consolidated balance sheet; if the capital premium or share premium is insufficient to offset, retained earnings will be adjusted.

7. Classification of joint arrangements and accounting treatment methods

A joint arrangement is an arrangement over which two or more parties have joint control. Joint arrangements are required to be classified as either a joint operation or a joint venture. 1. A joint operation is the joint arrangement where the Company has the rights to the assets and the obligations for the liabilities of the arrangement. The Company recognizes in relation to its interest in a joint operation:

(1) its assets, including its share of any assets held jointly;

(2) its liabilities, including its share of any liabilities incurred jointly;

(3) its revenue from the sale of its share of the output of the joint operation;

(4) its share of the revenue from the sale of the output by the joint operation; and

(5) its expenses, including its share of any expenses incurred jointly.

2. A joint venture is a joint arrangement where the Company only has an interest to the net assets of the arrangement. The Company accounts for its interest in a joint venture using the equity method.

8. Criteria for recognition of cash and cash equivalents

The Company recognizes cash on hand and deposits that can be used for payment at any time as cash when compiling the cash flow statement. Meanwhile, short-term (due within three months from the acquisition date) investments held by the Company with high liquidity, (which are) easy to convert to cash in a known amount, and low risk of value changes are recognized as cash equivalents. Restricted bank deposits are not recognized as cash and cash equivalents in the cash flow statement.

9. Translation of transactions and financial statements denominated in foreign currencies

1. Foreign currency transactions

Upon the occurrence of foreign currency transactions, the amount of foreign currency is accounted by translating into RMB at the approximate spot exchange rate on the transaction date, while foreign currency monetary items and non-monetary items are treated according to the following methods at the end of the reporting period:

(1) Foreign currency monetary items are translated at the spot exchange rate on the balance sheet date. Exchange difference resulting from the difference between the spot exchange rate on the balance sheet date and that at the initial recognition or on the previous balance sheet date is recognized as the profit and loss of the current period.

(2) Foreign currency non-monetary items that are measured at historical cost shall still be converted at the spot exchange rate on the transaction date, without changing the amount of the standard bookkeeping currency.

(3) Foreign currency non-monetary items that are measured at fair value are translated using the foreign exchange rate at the date when the fair value is recognized. The difference arising therefrom is recognized as profit and loss or other comprehensive income.
(4) Exchange gains and losses, except for those arising from special foreign-currency borrowings related to the purchase or production of assets eligible for capitalization, are included in the cost of the asset eligible for capitalization before the asset is ready for its intended use or sale, while others are included in the profit and loss of the current period.

2. Translation of foreign-currency financial statements

(1) Assets and liabilities in the balance sheet shall be converted at the spot exchange rate on the balance sheet date; except for the "undistributed profits" item, all the other items under "owner's equity" are converted at the spot exchange rate at the time of occurrence.

(2) Income and expense items in the income statement shall be translated using the foreign exchange rate ruling at the date of the transaction.

(3) Difference resulting from translation of foreign-currency financial statements by the above methods shall be included in other comprehensive income. When disposing an overseas operation, the difference resulting from the conversion of foreign currency statements relating to the operation is transferred from the owner's equity item to the profit and loss of the current period.

(4) The cash flow statement is converted at the spot exchange rate on the date of cash flow occurrence. The impact of exchange rate changes on cash is regarded as an adjustment item and listed separately in the cash flow statement.

10. Financial instruments

When the Company becomes a party to a financial instrument contract, the financial instrument is confirmed to be either a financial asset or financial liability.

1. Classification, recognition, and measurement of financial assets

According to the business model of managing financial assets and the contractual cash flow characteristics of financial assets, the Company classifies financial assets into the following three categories: financial assets measured at the amortized cost, financial assets measured at fair value where gains and losses are recognized in other comprehensive income (hereinafter, fair value through other comprehensive income), and financial assets measured at fair value where gains and losses of the current period (hereinafter, fair value through profit or loss).

Financial assets are measured at fair value upon initial recognition. For financial assets measured at fair value through profit or loss, transaction costs are directly included in profit and loss of the current period. For other types of financial assets, related transaction costs are included in their initial recognized amounts. Where the accounts receivable initially recognized by the Company does not contain significant financing components as defined in the *Accounting Standards for Business Enterprises No.* 14 -- Revenue or the accounts receivable does not consider financing components in contacts whose term is less than a year pursuant to provisions of the *Accounting Standards for Business Enterprises No.* 14 -- Revenue, the initial measurement shall be made according to the price of transactions that are expected to be entitled to receive consideration.

(1) Financial assets measured at amortized cost

A financial asset is classified as being subsequently measured at amortized cost if the asset is held within a business model whose objective is to collect contractual cash flows, and the contractual terms of the financial asset give rise to cash flows that are solely payments of principal and interest on the principal amount outstanding. This kind of financial assets is subsequently measured at amortized cost using the effective interest method. Gains or losses arising from amortization or impairment are recognized in profit and loss of the current period.

(2) Financial assets measured at fair value through other comprehensive income

A financial asset is classified as being subsequently measured at fair value through other comprehensive income if the asset is held within a business model whose objective is to both collect contractual cash flows and sell the financial asset, and the contractual terms of the financial asset give rise to cash flows that are solely payments of principal and interest on the principal amount outstanding. The Company measures this kind of financial assets at fair value where gains and losses are recognized in other comprehensive income, but the impairment losses or gains, exchange profits or losses, and interest income calculated by the effective interest method are recognized as the profit and loss of the current period.

If an equity investment is not held for trading, the Company can make an irrevocable election at initial recognition to measure it at fair value through other comprehensive income. The designation hereof is made on an individual investment basis, and the relevant investment meets the definition of an equity instrument from the perspective of the issuer. The Company recognizes relevant dividend income from such financial assets as the profit and loss of the current period, and changes in fair value as other comprehensive income. When such financial assets are derecognized, the accumulated gains or losses previously recognized as other comprehensive income shall be transferred from other comprehensive income to retained earnings and not recognized as the profit and loss of the current period.

(3) Financial assets measured at fair value through profit or loss

All financial assets other than the other two preceding types are classified as financial assets measured at fair value through profit or loss. Moreover, at initial recognition, to eliminate or significantly reduce accounting mismatches that would otherwise arise, the Company may designate a financial asset as financial asset measured at fair value through profit or loss. Such financial assets are subsequently measured at fair value, and changes in fair value are recognized as the profit and loss of the current period.

2. Classification, recognition, and measurement of financial liabilities

At initial recognition, financial liabilities are classified into financial liabilities measured at fair value through profit or loss and other financial liabilities. For financial liabilities measured at fair value through profit or loss, transaction costs are directly included in profit and loss of the current period. For other types of financial liabilities, related transaction costs are included in their initial recognition amounts.

(1) Financial liabilities measured at fair value through profit or loss

Financial liabilities measured at fair value through profit or loss include financial liabilities held for trading (including derivatives belonging to financial liabilities) and financial liabilities designated to be measured at fair value where changes in fair value are included in the profit and loss of the current period.

Financial liabilities held for trading (including derivatives belong to financial liabilities) are subsequently measured at fair value, and changes in fair value, except for those related to hedge accounting, are recognized as profit and loss of the current period.

For those that are designated as financial liabilities measured at fair value through profit or loss, the amount of change in fair value attributable to changes in the credit risk of the Company is presented in other comprehensive income; cumulative gains or losses of change in fair value attributable to changes in the credit risk of the Company are transferred to retained earnings at the derecognition of the financial liability. Other changes in fair value shall be recognized as the profit and loss of the current period. If the accounting treatment of the credit risk changes in such financial liabilities by the above methods will create or expand the

accounting mismatch in the profit and loss, the Company shall recognize all gains or losses in such financial liabilities (including the amount attributable to changes in the credit risk of the Company) as the profit and loss of the current period.

(2) Other financial liabilities

Except for financial liabilities that continue to be recognized when a transfer of a financial asset does not qualify for derecognition or continue to be recognized to the extent of continuing involvement, or financial guarantee contracts, other financial liabilities shall be classified into the financial liabilities measured at amortized cost, which are subsequently measured at amortized cost, and the gains or losses resulting from derecognition or amortization shall be recognized as the profit and loss of the current period.

3. Methods for determining the fair value of financial assets and financial liabilities

If there are active markets for a financial instrument, the Company establishes its fair value by using quoted price in the active markets. If there is no active market, valuation techniques are used to measure fair value. During valuation, the Company adopts the valuation techniques that are applicable under current circumstances and supported by sufficient available data and other information, selects the input values that are consistent with the characteristics of the assets or liabilities considered by the market participants in the transaction of the relevant assets or liabilities, and preferentially uses the relevant observable inputs. Unobservable input values are used only when relevant observable input values are not available or are not practicable.

4. Recognition and measurement of financial asset transfer

ŀ	Recognition	of	financial	asset transfer	

Circumstance		Result of confirmation
Transferring substantially all of the	he risks and rewards of ownership of	
the asset		Derecognize the financial asset (recognize new
Neither transferring nor	Give up control of the transferred	asset/liability)
retaining substantially all the	asset	
risks and rewards of ownership	Retain control of the transferred	Continue to recognize the transferred asset and liability
of the asset	asset	to the extent of continuing involvement
Retaining substantially all the		al asset and recognize the consideration received as
risks and rewards of ownership		asset and recognize are consideration received as
of the asset	financial liability	

The Company distinguishes financial asset transfer into transfer in entirety and transfer in part.

(1) If a financial asset is qualified for derecognition in its entirety, the difference between the following two shall be recognized in profit and loss of the current period: the book value of the financial asset at the date of derecognition; and the consideration received, plus the cumulated amount of changes in fair value directly included in other comprehensive income (only for financial assets measured at fair value through other comprehensive income as classified in accordance with Article 18 of the *Accounting Standards for Business Enterprises No. 22 - Recognition and Measurement of Financial Instruments*).

(2) If the transferred asset is part of a larger financial asset, when the part transferred qualifies for derecognition in its entirety, the previous book value of the larger financial asset shall be allocated between the part that continues to be recognized and the part

that is derecognized (for this purpose, a retained serving asset should be treated as the part continuing to be recognized), on the basis of the relative fair values of those parts on the date of the transfer. The difference between the following two shall be recognized in profit and loss of the current period: the book value allocated to the part derecognized at the date of derecognition; and the consideration received for the part derecognized (including any new asset obtained less any new liability assumed), plus the cumulated amount of changes in fair value proportionate to the part derecognized directly included in other comprehensive income (only for financial assets measured at fair value through other comprehensive income as classified in accordance with Article 18 of the Accounting Standards for Business Enterprises No. 22 - Recognition and Measurement of Financial Instruments). If the transferred financial asset does not qualify for derecognition, the Company continues to recognize the financial asset in its entirety and the consideration received as a financial liability.

5. Derecognition of financial liabilities

The Company removes a financial liability (or a part of it) from its financial statements when the obligation specified in the contract is discharged or canceled or expires. For the following circumstances:

(1) If the Company transfers the asset to repay a financial liability to an institution or establish a trust thereof, while the repayment obligation still exists, the financial liability should not be derecognized.

(2) If the Company (borrower) and the lender sign an agreement under which the Company assumes a new financial liability to replace the original financial liability (or a part of it), while contractual terms of the two are different in substance, the Company shall derecognize the original financial liability (or a part of it) and recognize a new financial liability.

If a financial liability is derecognized in whole (or in part), the difference between the book value of the derecognized portion and the consideration paid (including the non-cash assets transferred out or the new financial liability assumed) is recognized as the profit and loss of the current period.

6. Impairment of financial assets

(1) Methods for recognizing impairment provision

Financial assets measured at amortized cost (including receivables), investments in debt instruments measured at fair value through other comprehensive income, and lease receivables are measured using the expected credit loss (ECL) approach. In addition, for contract assets, loan commitments and financial guarantee contracts, loss allowance and credit impairment loss are recognized according to the above accounting policies.

Expected credit loss (ECL) is the weighted average of credit losses with the respective risks of a default occurring as the weightings. Credit loss refers to the difference between the present value of all contractual cash flows discounted at the original interest rate and the present value of expected future cash flows, i.e. the "cash shortfall".

With the exception of purchased or originated credit-impaired financial assets, the Company assesses whether the credit risk of relevant financial assets has been significantly increased since initial recognition. If the credit risk has not increased significantly since initial recognition, it is in Stage 1; the Company recognizes loss allowance based on the 12-month ECL of the financial asset. If the credit risk increases significantly since initial recognition but the financial asset is not considered credit-impaired, it is in Stage 2; the Company measures loss allowance based on the lifetime ECL of the financial asset. If the credit risk of a financial asset on the lifetime ECL of the financial asset. If the credit risk of a financial asset on the lifetime ECL of the financial asset.

asset increases to the point that is considered credit-impaired, it is in Stage 3; the Company measures the loss allowance based on the lifetime ECL of the financial asset. When assessing expected credit loss, the Company considers reasonable and evidencebased information, including forward-looking information, which is available at the balance sheet date without undue additional cost or effort regarding past events, current conditions and forecasts of future economic conditions.

The 12-month ECL refers to expected credit losses that result from those default events on the financial instrument that are possible within 12 months after the reporting date (or the lifetime if the expected duration of a finical asset is less than 12 months). The 12-Month ECL constitutes a part of the lifetime ECL.

For financial assets with a low credit risk, the Company assumes that their credit risk has not increased significantly since initial recognition and elects to measure their loss allowance through 12-month ECL.

For financial assets in Stage 1 and Stage 2 and those with a low credit risk, interest revenue is calculated based on the gross carrying amount and effective interest rate without deduction for loss allowance. For financial assets in Stage 3, interest revenue is calculated based on the amortized coast (i.e. the gross carrying amount less the loss allowance) and the effective interest rate.

(2) Credit-impaired financial assets

An asset is recognized as credit-impaired if one or more events have occurred that have a detrimental impact on the estimated future cash flows of the asset. Evidences for credit-impaired asset include the following observable data:

A. significant financial difficulty of the issuer or borrower;

B. a breach of contract of the borrower, such as a default or past-due payment of interest or principal;

C. the lenders for economic or contractual reasons relating to the borrower's financial difficulty granted the borrower a concession that would not otherwise be considered;

D. it becoming probable that the borrower will enter bankruptcy or other financial reorganization;

E. the disappearance of an active market for the financial asset because of financial difficulties of the issuer or borrower; or

F. the purchase or origination of a financial asset at a deep discount that reflects incurred credit losses.

It may not be possible to identify a single discrete event. Instead, the combined effect of several events may cause financial assets to become credit-impaired.

(3) Purchased or originated credit-impaired financial assets

For purchased or originated credit-impaired financial assets, the Company recognizes cumulative changes in lifetime expected losses since initial recognition as a loss allowance on the balance sheet date. On each balance sheet date, changes in lifetime expected losses are included in profit and loss of the current period as impairment loss or gain. Any favorable changes for such assets are an impairment gain even if the resulting expected cash flows of a financial asset exceed the estimated cash flows on initial recognition as determined on the balance sheet date.

(4) Standards for judging whether credit risk has increased significantly

If the probability of default (PD) of a financial asset in the expected duration recognized on the balance sheet date is significantly higher than that in the expected duration recognized at the time of initial recognition, the credit risk of the financial asset has increased significantly. Except for special circumstances, the Company determines whether credit risk has increased significantly since initial recognition by using PD changes in the coming 12 months as reasonable estimates for PD changes in lifetime.

(5) Methods for assessing ECL of financial assets

The Company assesses ECLs of financial assets on an individual basis or at a portfolio level. Financial assets with significantly different credit risks are assessed individually, such as receivables for which there are obvious signs that the debtor is very unlikely to fulfill the repayment obligation.

In addition to financial assets whose credit losses are measured on an individual level, the Company classifies financial assets into groups based on shared credit risk characteristics and measures the expected credit losses on a collective basis.

(6) Accounting methods for impairment of financial assets

The Company calculates the expected credit losses of various financial assets on the balance sheet date. The addition or reversal of loss allowance resulting therefrom is included in the profit and loss of the current period as impairment loss or gain.

If the Company suffers actual credit losses and determines that the relevant financial asset cannot be recovered, while the asset is written off upon approval, the book value of the financial asset will be directly written down. If the written-down financial asset is recovered later, it is included in the profit and loss of the current period as reversal of impairment loss.

7. Financial guarantee contract

A financial guarantee contract is a contract that requires the issuer to make specified payments to reimburse the holder for a loss it incurs because a specified debtor fails to make payment when due in accordance with the original or modified terms of a debt instrument. Financial guarantee contracts are initially recognized at fair value. Financial guarantee contracts that are not designated as financial liabilities to be measured at fair value through profit or loss are subsequently measured at the higher of (i) the expected credit loss recognized on the balance sheet date and (ii) the amount initially recognized less cumulative amortization determined in accordance with the revenue recognition principles.

8. Offsetting financial assets and financial liabilities

Financial assets and financial liabilities are presented separately in the balance sheet and are not offset against each other. However, a financial asset and a financial liability shall be offset and the net amount is present in the balance sheet if the following two conditions are both met:

(1) The Company has a legally enforceable right to set off the recognized amount; and

(2) The Company intends either to settle on a net basis, or to realize the asset and settle the liability simultaneously.

9. Equity instruments

An equity instrument refers to a contract that can prove the Company owns the remaining equity in the assets after deducting all liabilities. The Company's issuance (including refinancing), repurchase, sales or cancellation of equity instruments are treated as changes in equities. The Company does not recognize changes in the fair value of equity instruments. Transaction costs related to equity transactions are deducted from equities.

The Company's various distributions to holders of equity instruments (excluding share dividends) are recognized as profit distribution to reduce owner's equity. The share dividends issued do not affect the total owner's equity.

11. Accounts receivable

The Company measures the loss allowance of receivables without a major financing component as defined in the *Accounting Standards for Business Enterprises -- Revenue* (including cases where the contract containing the financial component has a term less than one year according to the above Standard) at an amount equivalent to lifetime ECL.

The Company classifies accounts receivables into different groups by common credit risk characteristics such as customer type:

Item	Basis for determining the portfolio		
Portfolio of clothing sales business	Clothing sales business as the credit risk characteristic		
Portfolio of related parties	Related parties within the consolidation scope		

For accounts receivables classified into portfolios, the Company prepares a comparison table between the aging of the accounts receivables and the ECL rate and calculates ECL with a reference to historical credit loss experience and in combination with current situation and forecast of future economic conditions. For details, please refer to "Note V (10) Financial instruments -- Impairment of financial assets".

12. Accounts receivable financing

Accounts receivable financing reflects bills receivable and accounts receivable that are measured at fair value while changes in fair value are included in other comprehensive income. For their accounting methods, please refer to "Note V (10) Financial instruments — Financial assets measured at fair value through other comprehensive income".

13. Other receivables

Recognition and accounting methods for ECLs of other receivables

ECLs of other receivables are determined based on historical experience data and forward-looking information. The Company uses the 12-month ECL or lifetime ECL to measure impairment loss according to whether the credit risk of other receivables has significantly increased since initial recognition.

Other receivables are classified into groups based on common risk characteristics:

Item	Basis for determining the portfolio	
Margins and deposits	Deposits receivable	
Employee reserve fund	Reserve funds receivable	
Related-party amount within the consolidated scope	Amounts of related parties within the consolidation scope	
Others	Other amounts receivable	

14. Inventory

1. Classification of inventory

Inventories of the Company refer to assets held for sale in the ordinary course of business, or in the process of production for such sale, or in the form of materials or supplies to be consumed in the production process or in the rendering of services, including raw materials, materials for consigned processing, stock commodities, etc.

2. Pricing methods for inventory acquisition and delivery

Inventories are initially measured at cost. The cost of inventories comprises purchase costs, processing costs, and other costs. Borrowing costs that should be included in the cost of inventories are handled in accordance with the *Accounting Standards for Business Enterprises No. 17 - Borrowing Costs*. The cost of investing in inventories by investors shall be determined according to the value stipulated in the investment contract or agreement, unless the value thereof is not fair.

Valuation method of delivered inventories: weighted average.

3. Inventory counting system

Perpetual inventory system is adopted.

4. Methods for recognition of the net realizable value of inventories and inventory write-down

Inventories at the end of the reporting period shall be measured at the lower of cost and net realizable value. If the net realizable value of inventories at the end of the reporting period is lower than the book cost, the difference is set aside as inventory writedown. Net realizable value is the estimated selling price in the ordinary course of business less the estimated costs of completion, the estimated costs necessary to make the sale, and related taxes and fees.

(1) Basis for determining the net realizable value of inventories: For materials held for production, if the net realizable value of finished product using the material is higher than its cost, the material is still measured at cost. However, when a decline in the price of materials indicates that the cost of the finished product exceeds net realizable value, the material is written down to net realizable value.

For inventories held to satisfy sales contracts or service contracts, their net realizable value is based on the contract price. If the sales contracts are less than the inventory quantities held, the net realizable value of the excess part is based on general selling prices.

(2) Method of inventory write-down: Inventories are written down according to the lower of the cost and the net realizable value item by item. However, inventories with large quantities and low unit value are written down according to inventory category.

15. Contract assets

1. Recognition methods and standards of contract assets

Contract assets refer to the Company's right to consideration in exchange for goods or services that the entity has transferred to a customer when that right is conditioned on something other than the passage of time. For example, if the Company sells two clearly distinguishable commodities to the customer and has the right to consideration as one of them has been delivered, but the receipt of payment depends on the delivery of the other commodity, the right to consideration hereof is recognized as a contract asset.

2. Recognition and accounting methods for ECLs of contract assets

The Company always measures the loss allowance of contract assets based on lifetime ECL, regardless of whether they contain significant financing components or not. The increase or reversal of loss allowance therefrom is included in the profit and loss of the current period as impairment loss or gain.

The Company calculates the ECL of a contract asset at the balance sheet date. If the ECL is higher than the carrying amount of the current provision for the impairment of the contract asset, the difference is recognized as impairment loss. Afterwards, the Company remeasures the ECL on each balance sheet date, and any reversal of loss allowance is recognized as impairment gain.

16. Assets held for sale

1. Basis for classifying an asset as held for sale

The Company classifies a disposal group (or non-current asset) as held for sale if the following conditions are simultaneously met: (1) the asset or disposal group is available for immediate sale in its present condition according to customs of similar transactions; (2) the sale is high probable, i.e. the company has made the resolution for the sale and received a firm purchase commitment, and the sale is expected to be completed within one year. If relevant regulations require that the sale can be made only after approval of competent governing bodies of the company or competent regulatory authorities, the approval has been obtained.

A firm purchase commitment refers to a legally binding purchase agreement signed between the Company and other entities, which contains important terms such as transaction price, time and sufficiently severe breach of contract penalties such that the possibility of major adjustment or revocation of the agreement is extremely unlikely.

2. Accounting methods of assets held for sale

During initial measurement or remeasurement of the non-current assets or disposal groups classified into held-for-sale assets on the balance sheet date, the difference between the book value and fair value less costs to sell is confirmed as the impairment loss and recognized in profit or loss of the current period, while impairment provision is set aside for the asset held for sale. In the event of any gains for any increase in fair value less cost to sell of a non-current asset held for sale on subsequent balance sheet dates, the recognized impairment losses can be reversed but not in excess of the cumulative impairment losses that have been recognized since it was classified as held for sale, and the reversal amount is included in profit or loss. Impairment losses recognized before the asset was classified as held for sale cannot be reversed.

The impairment loss recognized for a disposal group held for sale shall first reduce the book value of the goodwill in the disposal group, and then the book values of other non-current assets in the disposal group proportionate to their percentage in the book value of the disposal group. If the impairment loss recognized for a disposal group held for sale is subsequently reversed, the book values of non-current assets other than goodwill in the disposal group are increased proportionate to their percentage in the disposal group.

The Company does not depreciate (or amortize) a non-current asset while it is classified as held for sale or while it is part of a disposal group classified as held for sale. Interest and other expenses attributable to the liabilities of a disposal group shall continue to be recognized.

When a non-current asset or a disposal group held for sale is derecognized, the un-recognized gains or losses are included in the profit and loss of the current period.

The Company measures a non-current asset that ceases to be classified as held for sale or ceases to be included in a disposal group classified as held for sale at the lower of:

(1) its book value before the asset (or disposal group) was classified as held for sale, adjusted for any depreciation, amort ization or revaluation that would have been recognized had the asset (or disposal group) not been classified as held for sale, and(2) its recoverable amount.

17. Debt investments

The Company determines the ECL of debt investments on each balance sheet date based on the type of counterparty and risk exposure while taking into consideration historical defaults and industry forward-looking information or external actual and expected economic information. For recognition and accounting methods of ECLs, please refer to "Note V (10) Financial instruments".

18. Long-term equity investments

1. Basis of determining joint control and significant influence over the investee

Joint control is the contractually agreed sharing of control of an arrangement, which exists only when decisions about the relevant activities require the unanimous consent of the parties sharing the control. When judging whether there is joint control, firstly, determine whether all participants or a group of participants collectively control the arrangement. If all participants or a group of participants activities of an arrangement, it is considered that all participants or the group of participants collectively control the arrangement. Secondly, determine whether decisions of relevant activities of the arrangement must be unanimously agreed by all parties sharing the collective control of the arrangement. The joint control is formed when and only when decisions of relevant activities must be unanimously agreed by all participants is needed to collectively control an arrangement, it does not constitute joint control. Protective rights enjoyed are not considered when judging whether there is joint control.

Significant influence is the power to participate in the financial and operating policy decisions of the investee but is not control or joint control of those policies. When assessing whether there is significant influence over the investee, existence and effect of potential voting rights that are currently exercisable or convertible, including potential voting rights held by other entities, are considered, including warrants, share call options, debt or equity instruments that are convertible into ordinary shares or other similar instruments issue by the investee. An entity is regarded as having significant influence over the investee if the external investment meets the following conditions: (1) representation on the board of directors or equivalent governing body of the investee; (2) participation in the decision-making processes of the investee's financial and operational policies; (3) material transactions between the entity and its investee; (4) designation of managerial personnel to the investee; (5) provision of essential

technical information to the investee. If an entity holds, directly or indirectly, more than 20% but less than 50% of the voting power of the investee, it is generally considered as having significant influence over the investee.

- 2. Determination of initial investment cost
- (1) Long-term equity investment formed by business combination

A. For long-term equity investments formed from business combination of entities under common control, if the consideration takes the form of cash, transfer of non-cash assets, debt assumption or issuance of equity securities, the book value of the owner's equity of the combined party in the consolidated financial statements of the ultimate controlling party on the combination date shall be regarded as the initial investment cost of the long-term equity investment. For acquiring control of the investee under common control by ways of additional investment, the book value of the investee's net assets attributable to the investor in the consolidated financial statements of the ultimate combination date shall be regarded as the initial investment. Capital surplus or share surplus is written down based on the difference between the initial investment cost of the long-term equity investment and the carrying amount of the investment before combination plus the carrying amount of consideration paid to obtain the new shares on the combination date; if it is insufficient for offsetting, retained earnings are reduced.

B. For long-term equity investments formed from business combinations of entities not under common control, the combination cost determined on the acquisition date in accordance with the *Accounting Standards for Business Enterprises No. 20 - Business Combinations* is used as the initial investment cost of the long-term equity investment. For acquiring control of the investee not under common control by ways of additional investment, the sum of the carrying amount of the equity investment original held and the cost of additional investment is used as the initial investment cost upon adoption of the cost method.

(2) Except for long-term equity investments formed through business combinations, the initial investment cost of other long-term equity investments is determined as follows:

A. For long-term equity investment obtained by paying cash, the consideration actually paid is the initial investment cost. The initial investment cost includes expenses, taxes, and other necessary expenditures directly related to the acquisition of the long-term equity investment.

B. For long-term equity investments obtained by issuing equity securities, the fair value of the equity securities issued is the initial investment cost.

C. For long-term equity investments obtained through the exchange of non-monetary assets, the initial investment cost is determined pursuant to the *Accounting Standards for Business Enterprises No. 7 - Exchange of non-monetary assets*.

D. For long-term equity investments obtained through debt restructuring, the initial investment cost is determined pursuant to the *Accounting Standards for Business Enterprises No. 12 - Debt restructuring*.

3. Subsequent measurement and recognition of profit and loss

(1) Cost method: If the Company can make control of the investee through the long-term equity investments, the cost method is used. When the cost method is used, additional or recovered investment will adjust the cost of the long-term equity investment. For long-term equity investments accounted using the cost method, with the exception of the price actually paid at the acquisition

of investment or cash dividends or profits included in consideration, declared but not issued yet, the return on investment of the current period shall be recognized according to the cash dividends or profits declared to be issued by the investee, without distinguishing whether the net profit is realized before or after the investment.

(2) Equity method: When the Company has an investment in an associate, a portion of which is held indirectly through a venture capital organization, or a mutual fund, unit trust and similar entities including investment-linked insurance funds, the Company elects to measure that portion of the investment in the associate at fair value through profit or loss using the equity method in accordance with provisions of Accounting Standards for Business Enterprises No. 22 - Recognition and Measurement of Financial Instruments, regardless of whether the venture capital organization, or the mutual fund, unit trust and similar entities including investment-linked insurance funds, has significant influence over that portion of the investment. When the equity method is used, after the Company obtains the long-term equity investments, return on investment and other comprehensive income shall be respectively determined based on the share of net profit or loss and other comprehensive income realized by the investee that shall be attributable to or assumed by the Company, and the book value of long-term equity investments shall be adjusted at the same time. Attributable share shall be calculated based on the profit or cash dividends declared by the investee and the book value of long-term equity investments shall be accordingly decreased. In respect to other changes of owner's equity of the investee in addition to net profit or loss, other comprehensive income and profit distribution, the book value of long-term equity investments shall be adjusted and recognized as owner's equity. When the Company confirms the limit of net loss incurred by the investee, the limit is the extent that the book value of the long-term equity investments and other long-term equity that substantially constitutes a long-term equity in the investment target is written down to zero, unless the Company is obliged to bear additional losses. Where the investee records net profit in the future, the Company resumes and recognizes the profit-sharing amount after such amount makes up the unrecognized loss-sharing amount. When confirming the share of the investee's net profit and loss, the Company shall confirm the investee's net profit after adjustment based on the fair value of the identifiable net assets of the investee at the acquisition of the investment, and set off profit or loss of internal transactions with the associates and joint ventures and recognize investment gain or loss thereupon. If losses of internal transactions between the Company and the investee belong to asset impairment losses in accordance with the Accounting Standards for Business Enterprises No. 8 -- Impairment of assets, the full amount is recognized. If the investee uses accounting policies and periods that differ from those of the Company, financial statements of the investee should be adjusted in accordance with those of the Company to reflect investment gain or loss.

For long-term equity investments in associates and joint ventures held before the date of initial adoption, if there is a debit balance of equity investment, it shall be amortized over the original remaining period on a straight-line basis, and the amortization amount is included in profit or loss of the period.

(3) For the disposal of long-term equity investments, the difference between the carrying amount and actual consideration is included in profit or loss of the period. For long-term equity investments accounted using the equity method, with regard to any changes in equity other than the net profit or loss of the investee, the portion originally included in owner's equity is transferred to profit or loss of the period at the disposal of the investment, except for other comprehensive income arising from changes in net assets or liabilities of defined benefit plans remeasured by the investee.

19. Property, plant and equipment

(1) Recognition conditions

Property, plant and equipment are tangible assets with a useful life of more than one accounting year that are held for production or supply of goods or labor services, for rental to third parties, or for use in the organizations.

(2) Depreciation method

Category	Depreciation method	Depreciation life	Residual value rate	Annual depreciation rate
Properties and buildings	Straight-line depreciation	20-40	5%	2.38%- 4.75%
Machinery equipment	Straight-line depreciation	3-5	5%	19.00%- 31.67%
Motor vehicles	Straight-line depreciation	5	5%	19.00%
Office equipment and others	Straight-line depreciation	3-5	0-5%	19.00%- 31.67%

The Company reassesses the useful life, estimated net residual value and depreciation method of property, plant and equipment at the end of each fiscal year.

20. Construction in process

Construction in progress is measured at actual cost. Borrowing costs and foreign currency translation differences associated with loans for engineering construction projects are capitalized in accordance with relevant provisions of the *Accounting Standards for Business Enterprises No. 17 - Borrowing Costs* or included in profit or loss. Construction in progress is transferred to property, plant and equipment from the date when it reaches the intended use, regardless of whether the project has completed the final account. Meanwhile, adjustments will be made upon completion of the final account.

21. Borrowing costs

1. Principles for borrowing cost capitalization

Borrowing costs include interest in connection with the borrowing of funds, amortizations of discounts or premiums, incidental expenses, exchange differences arising from foreign-currency borrowings, etc. Borrowing costs that are directly attributable to the acquisition, construction or production of a qualifying asset should be capitalized and included in the cost of that asset. Other borrowing costs are recognized as an expense in the period in which it incurs them.

Qualifying asset refers to property, plant and equipment, investment properties, inventories and other assets that necessarily take a substantial period of time to get ready for its intended use or sale.

The Company begins capitalizing borrowing costs if all of the following conditions are met:

(1) it incurs expenditures for the asset; expenditures on a qualifying asset include only those expenditures that have resulted in payments of cash, transfers of other assets or the assumption of interest-bearing liabilities;

(2) it incurs borrowing costs; and

(3) it undertakes activities that are necessary to prepare the asset for its intended use or sale.

2. Period for borrowing cost capitalization

Borrowing costs incurred for the acquisition, construction or production of a qualifying asset, when meeting the above capitalization conditions, are included in the cost of the asset before the asset reaches its intended use or sale. If acquisition or production activities of the asset are interrupted abnormally and the interruption period thereof lasts for more than 3 months, the capitalization of borrowing costs should be suspended, while the borrowing costs are recognized as an expense in the period until the acquisition or production activities of the asset resume. Moreover, capitalization is ceased when the qualifying asset reaches its intended use or sale. Borrowing costs incurred after the asset reaches its intended use or sale are included in the financial expenses of the period when they incur.

3. Calculation methods for the amount of borrowing costs eligible for capitalization

During the capitalization period, the amount of interests eligible for capitalization (including amortization of discount or premium) for each reporting period shall be determined in accordance with the following:

(1) To the extent that the Company borrows funds specially for the purpose of acquiring or producing a qualifying asset, the amount of interests for capitalization is determined as the actual interest expense incurred on that borrowing during the period less any investment income obtained by depositing the unused borrowings in the bank or any investment income from temporary investments.

(2) To the extent that the Company borrows funds generally and uses them for the purpose of acquiring or producing a qualifying asset, the Company determines the amount of interests eligible for capitalization by applying a capitalization rate of the general borrowings to the weighted average of the cumulative asset expenditure over the specific borrowing portion.

22. Right-of-use assets

Except for short-term leases or low-value asset leases, the Company, as the lessee, may recognize the right to use the leased asset during the lease term as a right-of-use asset.

- 1. Basis for determining right-of-use assets
- At the commencement date, the Company measures the right-of-use asset at cost, which includes:
- (1) the amount of the initial measurement of the lease liability;
- (2) any lease payment made at or before the commencement date, less any lease incentives received;
- (3) any initial direct costs incurred;

(4) any estimate of costs to be incurred in dismantling and removing the underlying asset, restoring the site on which it is located or restoring the underlying asset to the condition required by the terms and conditions of the lease, unless those costs are incurred to produce inventories. 2. Depreciation and impairment of right-of-use assets

(1) The Company applies a cost model for the subsequent measurement of the right-of-use asset.

(2) The Company depreciates right-of-use assets through the straight-line method.

If it can be reasonably ascertained that the ownership of the asset leased can be obtained by the expiration of the tenancy, the asset is depreciated over its useful life; if not, the asset is depreciated over the shorter of the tenancy and the useful life of the leased asset. If the right-of-use asset is impaired, the Company measures subsequent depreciation according to the book value less the impairment loss.

(3) When the Company remeasures the lease liability according to the present value of the changed lease payments and adjusts the book value of the right-of-use asset accordingly, if the book value of the right-of-use asset has been reduced to zero but the lease liability still needs to be further reduced, the remaining amount is included in the profit and loss of the current period.

(4) Impairment test method and impairment provision method for right-of-use assets are detailed in "Note V (24) Impairment of long-lived assets".

23. Intangible assets

(1) Pricing method, service life, and impairment test

An intangible asset is initially measured at cost. The cost of a separately acquired intangible asset comprises its purchase price, related taxes and fees, and any directly attributable cost of preparing the asset for its intended use. For intangible assets purchased by installment, if the payment is deferred beyond normal credit terms, the asset has a financing component in nature and its cost is the present value of the purchase price. The cost of purchasing intangible assets by investors shall be determined according to the value stipulated in the investment contract or agreement; if the value in the investment contract or agreement is not fair, the fair value of the intangible asset is used. For intangible assets obtained through the exchange of non-monetary assets, the initial investment cost is determined pursuant to *Accounting Standards for Business Enterprises No. 7 - Exchange of non-monetary assets*. For intangible assets obtained through debt restructuring, the initial investment cost is determined pursuant to *Accounting Standards for Business Enterprises No. 7 - Exchange of non-monetary assets*. For intangible assets obtained through debt restructuring. If an intangible asset is acquired in a business combination of entities under common control, the cost of that intangible asset is book value of the combined party; if an intangible asset is acquired in a business combination of entities not under common control, the cost of that intangible asset is book value of that intangible asset is its fair value at the acquisition date.

The Company assesses the useful life of an intangible asset at acquisition. For intangible assets with a finite useful life, the amortization begins when the asset is available for use and ceases when it is derecognized by using the straight-line method, which is recognized in profit or loss. An intangible asset with an indefinite useful life is not amortized. Intangible assets of the Company include land use rights, trademarks and software. Among them, the land use rights are amortized equally over the period of use, trademarks are amortized over 10 years, and software over 3 years.

The Company reviews the useful life and amortization method of intangible assets with finite useful life at each financial year-end. If the expected useful life and amortization method of an intangible asset is different from previous estimates, the amortization period and method should be changed accordingly. The Company reviews the useful life of intangible assets with indefinite useful life at each accounting period. If evidence shows that the useful life of the asset is changed from indefinite to finite, its useful life is estimated and the accounting is handled as per the above provisions.

Impairment test method and impairment provision method for intangible assets are detailed in "Note V (24) Impairment of longlived assets".

(2) Accounting policy for expenditure on internal research and development

For internally generated intangible assets, expenditure on the research phase is recognized as profit and loss of the current period when incurred. Expenditure on the development phase can be recognized as an intangible asset if and only if all the following conditions are met:

(1) technically feasible to complete the intangible asset so that it will be available for use or sale;

(2) the intention to complete the intangible asset and use or sell it;

(3) how the intangible asset will generate probable future economic benefits; among other things, the Company can demonstrate the existence of a market for the output of the intangible asset or the intangible asset itself or, if it is to be used internally, the usefulness of the intangible asset;

(4) the availability of adequate technical, financial and other resources to complete the development and the ability to use or sell the intangible asset;

(5) the ability to reliably measure the expenditure attributable to the intangible asset during the development.

Expenditure previously recognized as an expense is not adjusted.

24. Impairment of long-lived assets

The Company performs an impairment test for long-lived assets such as long-term equity investments, investment properties, property, plant and equipment, construction in progress, intangible assets, right-of-use assets if there is any sign of impairment on the balance sheet date. If the impairment test shows that the recoverable amount of an asset is lower than its book value, the difference is recognized as a provision for impairment and recognized as the impairment loss. The recoverable amount is determined based on the higher of (1) the asset's fair value less costs of disposal and (2) the present value of the asset's expected future cash flows. Provisions for asset impairment are calculated and recognized on an individual basis. If it is difficult to estimate the recoverable amount of individual assets, the Company will determine the recoverable amount on the basis of the asset group to which the asset belongs. Asset group refers to the smallest a group of assets that can independently generate cash flows.

Goodwill is tested for impairment at least at each fiscal year-end. The Company performs impairment tests for goodwill. Goodwill acquired in a business combination shall, from the acquisition date, be reasonably allocated to the relevant asset group or, if improbable, a combination of asset groups. Carrying amount of goodwill is allocated to relevant asset group or asset groups based on the proportion of their respective fair values in the group or groups. Where the fair value cannot be reliably measured, the allocation should be based on the proportion of their respective of their respective carrying amounts in the group or groups. When performing

impairment tests for relevant asset group or asset groups to which goodwill has been allocated, if there is an indication that the asset group or asset groups may be impaired, the asset group or asset groups not containing the goodwill should be tested before the asset group or asset groups containing the goodwill. The recoverable amount is calculated and compared with the relevant carrying amount to recognize impairment loss. Then, the asset group or asset groups containing the goodwill are tested for impairment. Their carrying amounts (including the carrying amount of the goodwill apportioned) and the recoverable amount are compared. If the recoverable amount is lower than the carrying amount, impairment loss for goodwill is recognized. The above impairment losses, once recognized, will not be reversed in subsequent accounting periods.

25. Long-term deferred expenses

Long-term deferred expenses are expenditures that are paid in one accounting period but will be amortized over 1 year that cover the current period and future accounting periods. They include renovation expenditures for property, plant and equipment leased in through operating lease. Long-term deferred expenses shall be amortized equally over the expected benefit period.

26. Contract liabilities

A contract liability is the Company's obligation to transfer goods to a customer for which the Company has received or is due to receive consideration from the customer. If the customer has paid contract consideration or the Company has obtained the unconditional right of collection before the Company transfers goods to the customer, the amount received or the receivable is recognized as contract liability at the earlier of the time when the customer actual pays the amount and when the amount becomes due.

Contract assets and contract liabilities under the same contract are presented on a net basis; contract assets and contract liabilities under different contracts are not offset.

27. Employee benefits

(1) Accounting treatment method for short-term benefits

Employee benefits refer to various forms of remuneration or compensation given by the Company for obtaining services provided by employees or for terminating labor relations. Benefits offered to employees' spouses, children, dependents or to survivors or other beneficiaries of deceased employees are also considered employee benefits. Employee benefits include short-term benefits, post-employment benefits, termination benefits and other long-term benefits.

Short-term employee benefits are those expected to be settled wholly before twelve months after the end of the annual reporting period during which employee services are rendered, but do not include post-employment benefits and termination benefits. During the accounting period when employees provide services, the actually incurred short-term benefits are recognized as a liability and included in the cost and expense of relevant assets according to beneficiaries of the services rendered.

(2) Accounting treatment method for post-employment benefits

Post-employment benefits are various forms of remuneration and benefits provided by the Company after employee retirement or upon termination of labor relations with the Company, but do not include short-term benefits and termination benefits. Post-employment benefit plan is classified as either a defined contribution plan or a defined benefit plan. Under a defined contribution plan, the Company pays fixed contributions into a fund but has no legal or constructive obligation to make further payments. Other post-employment benefit plans than defined contribution plans are defined benefit plans.

(1) Defined contribution plan

Defined contribution plans include basic pension insurance and unemployment insurance. The Company shall, within the accounting period when employees provide service, contribute relevant amounts based on the contribution base and ration prescribed by the local government, which are recognized as a liability and included in profit or loss or relevant asset costs.

Contributions to a defined contribution plan during the accounting period when employees provide service are recognized as a liability and included in profit or loss or relevant asset costs.

(2) Defined benefit plan

The obligation arising from the defined benefit plan is attributed to accounting periods when employees provide service through the benefit formula determined according to the projected unit credit method and included in profit or loss or relevant asset costs. Costs arising from the Company's defined benefit plans contain the following components:

A. Service costs, including current service costs, past service costs and gain or loss on settlement among them, current service cost refers to the increase in the present value of the defined benefit obligation resulting from employee service in the current period. Past service cost refers to the change in the present value of the defined benefit obligation for employee service in prior periods, resulting from a plan amendment.

B. Net interest on the net defined benefit liability (asset), including interest income on plan assets, interest cost on the defined benefit obligation and interest on the effect of the asset ceiling.

C. Remeasurements of the net defined benefit liability (asset).

Unless other accounting standards require or permit employee benefit costs to be recognized as asset costs, the Company includes the above items A and B in profit or loss and item C in other comprehensive income. Amounts recognized in other comprehensive income will not be reclassified to profit or loss in a subsequent period; however, amounts recognized in other comprehensive income may be transferred within equity.

(3) Accounting treatment method for termination benefits

Termination benefits refer to compensation given to employees for terminating the labor relations with the employee before the expiration of the labor contract or for encouraging employees to accept an offer of benefits in exchange for the termination of employment. The Company recognizes a liability for termination benefits at the earlier of the following dates, which is included in profit or loss: (a) when the company can no longer unilaterally withdraw the offer of those benefits; and (b) when the Company recognizes the payment of termination benefits.

(4) Accounting treatment method for other long-term employee benefits

Other long-term employee benefits refer to all other employee benefits than short-term benefits, post-employment benefits and termination benefits, including long-term paid absences, long-term disability benefits, and long-term profit sharing plans. For other long-term benefits offered by the Company to employees, if they meet the conditions of a defined contribution plan, they are accounted in accordance with relevant provisions of defined contribution plans; the remaining are accounted in accordance with defined benefit plans to recognize and measure their net liability or asset. At the end of the reporting period, obligations of other long-term benefit plans are attributed to accounting periods when employees provide service and included in profit or loss or relevant asset costs.

28. Lease liabilities

Except for short-term leases or low-value asset leases, the Company recognizes the right to use the leased asset during the lease term as a right-of-use asset and recognizes the present value of unpaid lease payments as a lease liability.

When calculating the present value of lease payments, the Company adopts the interest rate implicit in the lease as the discount rate; if the interest rate implicit in the lease cannot be determined, the Company's incremental borrowing rate is used as the discount rate.

For lease liabilities, the Company calculates its interest expenses in each period of the lease term at a fixed periodic interest rate which is included in the profit and loss of the current period. Variable lease payments that are not included in the measurement of lease liabilities are included in the current profit and loss when they are actually incurred.

After the commencement date of the lease term, when there is a change in the actual fixed payment amount, a change in the estimated payable amount of the guaranteed residual value, a change in the index or ratio used to determine the lease payment amount, or a change in the evaluation results or actual exercise of the purchase option, renewal option or termination option, the Company remeasures the lease liability according to the present value of the changed lease payments and adjusts the book value of the right-of-use asset accordingly.

29. Provision

A provision is a liability of uncertain timing or amount, and is recognized when all the following are met: (1) it is present obligation of the Company; (2) it is probable that an outflow of resources embodying economic benefits will be required to settle the obligation; and (3) a reliable estimate can be made of the amount of the obligation.

Where some or all of the expenditure required to settle a provision is expected to be reimbursed by a third party, the reimbursement is treated as a separate asset when it is virtually certain that reimbursement will be received; the amount recognized for the reimbursement shall not exceed the amount of the provision. The amount recognized as a provision should be the best estimate of the expenditure required to settle the present obligation at the end of the reporting period, while taking risks, uncertainties and time value relating to the matter into account. Where the effect of the time value of money is material, the best estimate is the determined by discounting the relevant future cash outflows.

The Company reviews provisions on each balance sheet date. If there is conclusive evidence that the book value of the provision can no longer truly reflect the current best estimate, the current best estimate is used to adjust the book value of the provision.

30. Share-based payment

1. Types of share-based payment

The Company's share-based payment transactions include equity-settled share-based payment and cash-settled share-based payment.

Equity-settled share-based payment transactions are measured at the fair value of the equity instruments granted to the employees. If the granted equity instruments vest immediately, the vested equity instruments are recognized into relevant costs or expenses based on fair value at the grant date and capital reserve is increased accordingly. If the granted equity instruments vest conditional upon the completion of a specified period of service or upon the achievement of a performance condition, based on the best available estimate of the number of equity instruments expected to vest, services rendered in the period are recognized into relevant costs or expenses based on fair value of the vested equities on the grant date, and capital reserve is increased accordingly. No subsequent adjustment will be made to recognized relevant costs or expenses and total equity after vesting date.

For cash-settled share-based payment transactions, the Company measures the fair value of the liabilities to be assumed by the Company as determined based on the number of shares or other equity instruments. If the shares are vested immediately, the vested shares are recognized into relevant costs or expenses based on the fair value of the liabilities assumed by the Company, and liabilities are increased accordingly. If the cash-settled share-based payment transaction vests conditional upon the completion of a specified period of service or upon the achievement of a performance condition, services rendered in the period are recognized as the fair value of the liability assumed by the Company based on the best available estimates of the number of share options expected to vest at each balance sheet during the vesting period, and included in costs or expenses and corresponding liability. The Company remeasures the fair value of the liability at each balance sheet date prior to the settlement of the liability and at the date of settlement, with any changes in fair value recognized in profit or loss for the period.

2. Accounting of modifications to share-based payment transactions, including cancellations and settlements

The Company shall recognize, as s minimum, the services received measured at the grant date fair value of the equity instruments granted, unless those equity instruments do not vest because of failure to satisfy a vesting condition (other than a market condition). This applies irrespective of any modifications to the terms and conditions on which the equity instruments were granted, or a cancellation or settlement of that grant of equity instruments.

If the Company cancels or settles a grant of equity instruments during the vesting period (other than a grant canceled by forfeiture when the vesting conditions are not satisfied), it will handle as follows:

(1) account for the cancellation or settlement as an acceleration of vesting and therefore recognize immediately the amount that otherwise would have been recognized over the remainder of the vesting period;

(2) any payment made to the employee on the cancellation or settlement of the grant shall be accounted for as the repurchase of an equity interest, i.e. as a deduction from equity, except to the extent that the payment exceeds the fair value of the equity instruments granted, measured at the repurchase date. Any such excess shall be recognized as an expense.

(3) if new equity instruments are granted to the employee and, on the date when those new equity instruments are granted, the Company identifies the new equity instruments granted as replacement equity instruments for the canceled equity instruments, accounts for the granting of replacement equity instruments in the same way as a modification to the original grant of equity instruments.

31. Other financial instruments such as preference shares and perpetual bonds

Financial instruments issued by the Company are initially recognized and measured in accordance with relevant accounting standards for financial instruments and distinction between financial liabilities and equity instruments. Afterwards, the Company accounts for the interest expense or dividend distribution of the instrument based on its classification. For financial instruments classified as equity instruments, interest expense or dividend distribution is recognized as profit distribution of the issuer, and their repurchase and redemption as changes in equity. For financial instruments classified as financial liability, interest expense or dividend distribution is recognized as financial liability, interest expense or dividend distribution is allocated to borrowing costs in principle, and gains or losses from their repurchase or redemption are included in profit or loss.

Transaction costs arising from the issuance of the financial instruments, such as service charges and commissions, are measured at amortized cost and included in their initial recognition amount if the instrument is classified as a debt instrument, and are deducted from equity if the instrument is classified as an equity instrument.

32. Revenue

Accounting policy for recognition and measurement of revenue

1. Accounting policy for recognition and measurement of revenue

Revenue is increases in economic benefits during the accounting period in the form of inflows or enhancements of assets that result in an increase in equity, other than those relating to contributions from equity participants.

The Company recognizes revenue when it satisfies a performance obligation, which is when the customer obtains control of the good. Obtaining control of the good means being able to direct the use of the good and obtain almost all economic benefits therefrom and to prevent others from directing the use of the good and obtaining almost all economic benefits therefrom.

The transaction price is the amount of consideration in a contract to which the Company expects to be entitled in exchange for transferring promised goods, excluding amounts collected on behalf of third parties or amounts expected to be refunded to the customer. If the consideration promised in a contract includes a variable amount, the Company estimates the amount of consideration based on the expected value or the most likely amount of the variable consideration, to the extent that it is highly probable that a significant reversal in the amount of cumulative revenue recognized will not occur when the uncertainty associated with the variable consideration is subsequently resolved. If the contract contains a significant financing component, the Company

recognizes transaction price at an amount that reflects the price that a customer would have paid for the promised goods if the customer has paid cash for those goods when they transfer to the customer (i.e. cash selling price). The difference between the amount of promised consideration and the cash selling price is amortized using the effective interest method during the contractual term. However, if the period between when the Company transfers of a promised good to a customer and when the customer pays for that good is one year or less, the Company does not consider the financing component. For contracts in which a customer promises consideration in a form other than cash, the Company measures the non-cash consideration at fair value at the contract commencement date. If the fair value of the non-cash consideration cannot be reasonably estimated, the Company measures the transaction price indirectly by reference to the stand-alone selling price of the goods promised to the customer. Amounts to be refunded to the customer transfers to the Company. If the amount of consideration payable to the customer exceeds fair value of the distinct good that the Company receives from the customer, then such an excess is accounted as reduction of the transaction price. If consideration payable to the customer as a reduction of the transaction price. If consideration payable to a customer is accounted for as a reduction of the transaction price, the Company receives the reduction of the revenue when the later of either of the two following events occurs: transfer of the related goods to the customer; and pay or promise to pay the consideration.

If the contract contains one or more performance obligations, the Company allocates the transaction price to each performance obligation on a relative stand-alone selling price basis at contract inception in proportion to stand-alone selling prices of the distinct good underlying each performance obligation. Where the transaction price changes after contract inception, the Company allocates these subsequent changes to the performance obligations in the contract on the same basis as at contract inception. For changes in stand-alone selling prices after contract inception, the transaction price is not re-allocated.

A performance obligation is one satisfied over time if one of the following criteria is met; otherwise, it is a performance obligation satisfied at a point in time:

(1) the customer simultaneously receives and consumes the benefits as the Company performs;

(2) the Company's performance creates or enhances an asset that the customer controls as the asset is created or enhanced;

(3) the Company's performance does not create an asset with an alternative use to the Company and the Company has an enforceable right to payment for performance completed to date.

For performance obligations satisfied over time, the Company recognizes revenue over the period based on performance progress, unless the performance progress cannot be reasonably determined. The Company measures the progress of service provision based on input methods. When the performance progress cannot be reasonably determined, if the costs incurred are expected to be compensated, the Company recognizes revenue based on the amount of costs incurred, until the progress of performance can be reasonably determined.

For performance obligations satisfied at a point in time, the Company recognizes revenue when the customer obtains control of the promised good. The Company considers the following indicators when judging whether the customer has obtained control of the good:

(1) the Company has a present right to payment for the good, i.e. the customer is presently to pay for the good;

(2) the Company has transferred the legal title to the customer, i.e. the customer has legal title of the good;

(3) the Company has transferred physical possession of the good, i.e. the customer physically possesses the good;

(4) the Company has transferred significant risks and rewards of ownership of the good to the customer, i.e. the customer has the obtained significant risks and rewards of ownership of the good;

(5) the customer has accepted the good.

2. Recognition methods for the Company's main activities of revenue generation

The Company's revenue primarily comes from clothing sales, which is divided into two models: direct operation (including joint operation and non-joint operation) model and franchise model. The recognition methods for revenue are as follows:

For the joint operation model, the Company signs an agreement with the joint operation party (such as shopping malls, airports and golf clubs), and the joint operation party collects all the money from the customer when delivering the goods to the customer.

Under this model, the Company recognizes revenue based on the total consideration received or receivable from the customer.

Under the non-joint operation model, the Company recognizes sales revenue when the goods are delivered to the customer and payment is received.

Under the franchise model, the Company recognizes sales revenue when the goods are delivered to the franchisee and receives the confirmation receipt from the franchisee. In the event that the franchisee picks up goods by itself, the handover of the goods by the Company to the carrier is regarded as having been confirmed by the franchisee.

Different operation models are adopted for the same business, which may lead to the differences in the accounting policy for recognition of revenue.

Not applicable

33. Contract costs

Contract costs comprise incremental costs of obtaining a contract and costs to fulfill a contract.

The incremental costs of obtaining a contract are those costs that the Company incurs to obtain a contract with a customer that would not have incurred if the contract had not been obtained (for example, a sales commission). If the incremental cost incurred by the Company for obtaining a contract is expected to be recovered, the cost of obtaining the contract is recognized as an asset. Other costs for obtaining a contract than incremental costs that are expected to be recovered are recognized as profit or loss when they incur.

If the costs incurred in fulfilling a contract with a customer are not within the scope of standards for inventories, property, plant and equipment or intangible assets, the Company regards them as costs to fulfill a contract and recognizes them as an asset when all of the following criteria are met:

(1) the costs relate directly to a contract or to an anticipated contract, including direct labor cost, direct material cost, manufacturing overhead (or similar expenses), costs specifically to be borne by the customer and other costs incurred solely as a result of the contract;

(2) the costs generate or enhance resources of the Company that will be used in satisfying performance obligation in the future;

(3) the costs are expected to be recovered.

An asset recognized in accordance with incremental costs of obtaining a contract and costs incurred to fulfill a contract shall be amortized on a basis that is consistent with the transfer to the customer of the goods or services to which the asset relates.

If the carrying amount of assets recognized in accordance with contract costs is higher than the difference of the following tow, the excess portion will be reserved for impairment and recognized as impairment:

(1) the remaining amount of consideration that the Company expects to receive in exchange for the goods to which the asset relates;

(2) the costs that relate directly to providing the goods.

The Company shall recognize in profit or loss a reversal of some or all of an impairment loss previously recognized in accordance the above (1) and (2) when the impairment conditions on longer exist or have improved. The increased carrying amount of the asset shall not exceed the amount that would have been determined if no impairment loss had been recognized previously.

34. Government grants

1. Types of government grants

Government grants refer to monetary and non-monetary assets received from the government free of charge, including grants related to assets and grants related to income.

Grants related to assets are government grants obtained by the Company from the government for purchasing, constructing or

otherwise acquiring long-lived assets.

Grants related to income are government grants other than those related to assets.

2. Recognition principle and timing for government grants

Principle for recognizing government grants:

(1) the Company will comply with the conditions attaching to them; and

(2) the grants will be received.

Government grants are recognized when and only when the above two criteria are met.

3. Measurement of government grants

(1) Monetary government grants are measured at the amount received or receivable;

(2) Non-monetary government grants are measured at fair value; if the fair value cannot be obtained reliably, they are measured at a nominal amount (which is RMB1).

4. Accounting treatment methods of government grants

(1) Government grants related to assets are presented by deducting the grant in arriving at the carrying amount of the asset or setting up the grant as deferred income. If the grant is presented as deferred income, it is recognized as income on a systemic and rational basis over the useful life of the asset. The government grants measured at the nominal amount are directly accounted as profit or loss.

(2) Grants related to income are handled as follows:

A. Government grants related to income as compensation for expenses or losses incurred in future periods are recognized as deferred income when they are obtained, and are included in profit or loss or reduce income during the periods when the related expenses or losses are recognized.

B. Government grants related to income as compensation for expenses or losses incurred in a previous period are recognized as income of the period in which they are obtained or reduce relevant costs.

(3) Government grants related to both assets and income are accounted for by distinguishing different parts; if it is difficult to distinguish, they shall be, as a whole, classified as income-related government grants.

(4) Government grants related to the Company's daily activities are recognized as other profit and loss or write down relevant costs according to the essence of economic business. Those unrelated to the Company's daily activities are recognized as non-operating revenue and expenditure. If the treasury directly allocates interest subsidies to the Company, the interest subsidies will be used to set off relevant borrowing costs.

(5) Repayment of recognized government grants is handled as follows:

A. If the grant was recognized by reducing the carrying amount of relevant asset, the carrying amount of the asset is adjusted;

B. If the grant was recognized as deferred income, the carrying amount of deferred income is adjusted and the excess is recognized as profit and loss of the current period.

C. For other situations, the repayment is directly included in profit or loss of the period.

35. Deferred tax assets/deferred tax liabilities

The Company determines its tax base when obtaining an asset or liability. If there is a temporary difference between the carrying amount of the asset or liability and its tax base, a deferred tax asset or liability is recognized in accordance with relevant provisions.

1. Recognition of deferred tax assets

(1) The Company recognizes a deferred tax asset to the extent that it is probable that taxable profit will be available against which the deductible temporary difference can be utilized, unless the deferred tax asset arises from the initial recognition of an asset or liability in a transaction that: (a) is not a business combination; and (b) at the time of the transaction, affects neither accounting profit nor taxable profit (tax loss).

(2) The Company shall recognize a deferred tax liability for deductible temporary differences associated with investments in subsidiaries, branches and associates, and interests in joint ventures to the extent that, and only to the extent that, it is probable that:(a) the temporary difference will reverse in the foreseeable future; and (b) taxable profit will be available against which the temporary difference can be utilized.

(3) A deferred tax asset shall be recognized for the carry-over of unused tax losses and unused tax credits to the extent that it is probable that future taxable profit will be available against which the unused tax losses and unused tax credits can be utilized.

2. Recognition of deferred tax liabilities

A deferred tax liability shall be recognized for all taxable temporary differences, except to the extent that the deferred tax liability arises from: (a) the initial recognition of goodwill; or (b) the initial recognition of an asset or liability in a transaction which: is not a business combination; and at the time of the transaction, affects neither accounting profit or taxable profit (tax loss).
 A deferred tax liability is recognized for taxable temporary differences associated with investments in subsidiaries, branches and associates, and interests in joint ventures. However, circumstances if both of the following conditions are satisfied are excluded: (a) the investor is able to control the timing of the reversal of the temporary difference; and (b) it is probable that the temporary difference will not reverse in the foreseeable future.

(3) Offsetting

When the Company has a legally enforceable right of set-off and an intention to settle net, it sets off a current tax asset against a current tax liability and presents it in a net amount.

When the Company has a legally enforceable right of set off current assets against current liabilities, it presents them on a net amount if the deferred tax assets and the deferred tax liabilities relate to income taxes levied by the same taxation authority on either: (i) the same taxable entity; or (ii) different taxable entities which intend either to settle current tax liabilities and assets on a net basis, or to realize the assets and settle the liabilities simultaneously, in each future period in which significant amounts of deferred tax liabilities or assets are expected to be settled or removed.

36. Leases

(1) Accounting treatment methods for operating lease

A contract is, or contains, a lease if the contract provides a customer with the right to control the use of an asset in exchange for consideration.

1. Identifying a lease

At inception of a contract, the Company assesses whether the contract is, or contains, a lease. A contract is, or contains, a lease if the contract conveys the right to control the use of an identified asset for a period of time in exchange for consideration. To assess whether a contract conveys the right to control the use of an identified asset for a period of time, the Company assesses:

(1) the contract involves the use of an identified asset. An asset is typically identified by being explicitly specified in a contract or by being implicitly specified at the time that the asset is made available for use by the customer. A capacity portion of an asset is an identified asset if it is physically distinct. A capacity or other portion of an asset that is not physical distinct is not an identified asset, unless it represents substantially all of the capacity of the asset and thereby provides the customer with the right to obtain substantially all of the economic benefits from use of the asset. If the supplier has the substantive right to substitute the asset throughout of use, the asset is not an identified asset;

- (2) the right to obtain substantially all of the economic benefits from use of the identified asset;
- (3) has the right to direct the use of an identified asset throughout the period of use.
- 2. Separating and combining components of a contract

If a contract contains multiple separate leases, the Company separates components of the contract and accounts for each separate lease individually.

The right to use an underlying asset is a separate lease component if both:

(1) the lessee can benefit from use of the underlying asset either on its own or together with other resources that are readily available to the lessee.

(2) the underlying asset is neither highly dependent on, nor highly interrelated with, the other underlying assets in the contract.

3. The Company as the lessee

(1) Right-of-use assets

Recognition and accounting treatment methods for right-of-use assets are detailed in "Note V (22) Right-of-use assets".

(2) Lease liabilities

Recognition and accounting treatment methods of lease liabilities are detailed in "Note V (28) Lease liabilities".

(3) Lease term

Lease term refers to the non-cancellable period for which a lessee has the right to use an underlying asset.

The lease term includes periods covered by an option to extend the lease if the Company is reasonably certain to exercise that option. The lease term includes periods covered by an option to terminate the lease if the Company is reasonably certain not to exercise that option.

The Company reassesses whether it is reasonably certain to exercise an extension option, or not to exercise a termination option, upon the occurrence of either a significant event or a significant change in circumstances.

(4) Lease modifications

The Company accounts for a lease modification as a separate lease if both of the following criteria are met:

A. the modification increases the scope of the lease by adding the right to use one or more underlying assets; and

B. the consideration for the lease increase by an amount commensurate with the stand-alone price for the increase in scope and any appropriate adjustments to that stand-alone price.

(5) Short-term leases and low-value asset leases

Short-term lease is a lease that, at the commencement date, has a lease term of 12 months or less. Low-value asset lease refers to leases whose underlying asset is of low value when new. If the Company subleases an asset, or expects to sublease an asset, the head lease does not qualify as a lease of a low-value asset.

The Company elects not to recognize short-term leases or low-value asset leases as the right-of-use assets and lease liabilities, but recognizes the lease payments associated with those leases as an expense on a straight-lien basis over the lease term, which is included in the profit or loss or relevant asset costs.

4. The Company as the lessor

The Company classifies each of its leases as either an operating lease or a finance lease from the lease inception date. A lease is classified as a finance lease if it transfers substantially all the risks and rewards incidental to ownership of an underlying asset.

Title may or may not eventually be transferred. Other leases than the finance leases are classified as operating leases. If the Company is the intermediate lessor, the sublease is classified as a right-of-use asset arising from the head lease.

(1) Accounting treatment methods for operating lease

Lease payments from operating leases are recognized as income on a straight-line basis over the lease term. The Company capitalizes initial direct costs incurred in obtaining an operating lease and recognizes those costs as an expense over the lease term on the same basis as the lease income. Variable lease payments related to operating leases that are not included in lease receipts are included in the current profit and loss when they are actually incurred.

(2) Accounting treatment methods for finance lease

The Company recognizes the finance lease receivable and derecognizes the finance lease asset on the commencement date of the lease term. The financial lease receivables are initially measured by the net investment in the lease. The net investment in the lease is the sum of the unguaranteed residual value and the present value of the lease receipts not yet received at the beginning of the lease term, discounted at the interest rate implicit in the lease.

Interest income is calculated and recognized according to the fixed periodic interest rate in each period of the lease term. For details on derecognition and impairment of finance lease receivables, please refer to "Note V (10) Financial instruments".

Variable lease payments that are not included in the measurement of the net investment in the lease are included in the current profit and loss when they are actually incurred.

At the commencement date, a manufacturer or dealer lessor shall recognize revenue at the lower of the fair value of the underlying asset and the present value of the lease payments accruing to the lessor, discounted using a market rate of interest; it shall also recognize the cost of sale as the carrying amount of the underlying asset less the present value of the unguaranteed residual value. Costs arising from obtaining a finance lease are recognized as profit or loss of the period at the lease commencement date.

5. Leaseback transactions

The Company determines whether the transfer of an asset in the leaseback transaction is accounted for as a sale of that asset in accordance with "Note V (32) Revenue".

(1) The Company as the lessee

If the transfer of an asset arising from the leaseback is accounted for as a sale of that asset, the Company measures the right-of-use asset arising from the leaseback at the proportion of the previous carrying amount of the asset that relates to the right of use retained, and recognizes only the amount of any gain or less that relates to the rights transferred.

If the fair value of the consideration for the sale of an asset does not equal the fair value of the asset, or if the payments for the lease are not at market rates, the Company accounts any below-market terms as a prepayment of lease payments and any above-market terms as additional financing provided by the lessor to the Company. Meanwhile, fair value is used to adjust any sales gain or loss.

If the transfer of an asset in the leaseback transaction is not accounted for as a sale of the asset, the Company continues to recognize the transferred asset and recognizes a financial liability equal to the transfer proceeds.

(2) The Company as the lessor

If the transfer of an asset arising from the leaseback is accounted for as a sale of that asset, the Company accounts for the purchase of the asset in accordance with applicable standards.

If the fair value of the consideration for the sale of an asset does not equal the fair value of the asset, or if the payments for the lease are not at market rates, the Company accounts any below-market terms as a prepayment of lease payments and any abovemarket terms as additional financing provided by the Company to the lessee. Meanwhile, market rates are used to adjust lease payments.

If the transfer of an asset in the leaseback transaction is not accounted for as a sale of the asset, the Company recognizes a financial asset equal to the transfer proceeds.

37. Other important accounting policies and accounting estimates

1. Operation discontinuation

A discontinued operation is a component of an entity that either has been disposed of or is classified as held for sale, and meets any of the following:

(1) represents either a separate major line of business or a geographical area of operations;

(2) is part of a single co-ordinated plan to dispose of a separate major line of business or geographical area of operations;

(3) is a subsidiary acquired exclusively with a view to resale.

For discontinued operations presented in the current period, the Company lists the profit/loss from continuing operations and that from discontinued operations separately in the income statement of the current period, and re-classifies the profit/loss from continuing operations as that from discontinued operations in the income statement of the comparable period.

38. Significant changes of accounting policies and accounting estimates

(1) Significant changes of accounting policies

\square Applicable \square Not applicable

(1) Implementation of the Interpretation No. 15 to Accounting Standards for Business Enterprises

In December 2021, the Ministry of Finance issued the *Interpretation No. 15 to Accounting Standards for Business Enterprises* (Cai Kuai [2021] No. 35) (hereinafter referred to as the "Interpretation No."), which stipulated that contents regarding "accounting treatment for the external sales of products or by-products before they reach intended use or produced during the research and development process" and "judgment of loss contracts" shall be implemented from January 1, 2022.

The Company started to implement the provisions regarding "accounting treatment for the external sales of products or byproducts before they reach intended use or produced during the research and development process" and "judgment of loss contracts" from January 1, 2022. The above changes in accounting policies have no impact on the Company's financial statements. (2) Implementation of the *Interpretation No. 16 to Accounting Standards for Business Enterprises* In November 2022, the Ministry of Finance issued *the Interpretation No. 16 to Accounting Standards for Business Enterprises* (Cai Kuai [2022] No. 31) (hereinafter referred to as the "Interpretation No. 16"), which stipulated that contents regarding "accounting treatment for the dividends of financial instruments classified as equity instruments by the issuer" and "accounting treatment for the change of cash-settled share-based payment transaction to equity-settled shared-based payment transaction" shall come into force as of the date of issuance.

The Company started to implement the provisions regarding "accounting treatment for the dividends of financial instruments classified as equity instruments by the issuer" and "accounting treatment for the change of cash-settled share-based payment transaction to equity-settled shared-based payment transaction" as of the date of issuance. The above changes in accounting policies have no impact on the Company's financial statements.

(2) Significant changes of accounting estimates

 \Box Applicable \square Not applicable

VI. Taxes

1. Main tax types and tax rates

Tax	Tax basis	Tax rate
Value-added tax	Value added during the sale of goods or provision of taxable services	13%, 6%
City construction and maintenance tax	Turnover tax payable	7%
Corporate income tax	Income tax payable	25%, 20%, 15%, 8.25%, 16.5%
Education surcharge	Turnover tax payable	3%
Local education surcharge	Turnover tax payable	2%

Description of the situation if different entities apply different income tax rates

Name of entity	Income tax rate
BIEM.L.FDLKK Garment Co., Ltd.	15%
Guangzhou BIEM.L.FDLKK Supply Chain Management Co., Ltd.	20%
Guangzhou BIEM.L.FDLKK Business Consulting Co., Ltd., Xuzhou BIEM.L.FDLKK Supply Chain Management Co., Ltd., Ningbo BIEM.L.FDLKK Supply Chain Management Co., Ltd., Ningbo BIEM.L.FDLKK Smart Technology Co., Ltd.	25%
Guangzhou BIEM.L.FDLKK Ejam Equity Investment Partnership (Limited Partnership), Guangzhou Houde Zaiwu Industrial Investment Fund Partnership (Limited Partnership)	According to relevant provisions of the <i>Enterprise Income Tax</i> <i>Law of the People's Republic of China</i> and its implementation regulations and the <i>Individual Income Tax Law of the People's</i> <i>Republic of China</i> , each partner of a partnership enterprise is the taxpayer. If the partner of a partnership enterprise is a natural person, it shall pay individual income tax; if the partner is a legal persons or other organization, it shall pay enterprise income tax.
Hong Kong Carritt Limited, Hong Kong Plentiful Shiny Limited	According to relevant provisions of the <i>Inland Revenue</i> <i>Ordinance</i> , Hong Kong implements a Two-tiered Profits Tax regime: for corporations, the first HK\$2 million of profits will be taxed at a rate of 8.25%, and the remaining profits will be taxed at 16.5%.

2. Tax incentive

(1) BIEM.L.FDLKK Garment Co., Ltd.

BIEM.L.FDLKK Garment Co., Ltd. was certified as a high-tech enterprise on December 20, 2021 and was awarded the *Certificate* of High-tech Enterprise (No. GR202144002604). In accordance with relevant provisions of the Enterprise Income Tax Law of the People's Republic of China promulgated in 2007 and the Administrative Measures for the Certification of High-tech Enterprises, the corporate income tax of the company is calculated at a tax rate of 15% in 2022.

(2) Guangzhou BIEM.L.FDLKK Supply Chain Management Co., Ltd.

Guangzhou BIEM.L.FDLKK Supply Chain Management Co., Ltd. is a small and low-profit enterprise. According to provisions of Cai Shui [2019] No. 013, for small and low-profit enterprises, with regard to the portion of the annual taxable income less than RMB1 million, the taxable income is calculated at a reduced rate of 25% with a corporate income tax rate of 20%; for the port ion of more than RMB1 million and less than RMB3 million, the taxable income is calculated at a reduced rate of 50% with a corporate income rate of 20% from January 1, 2019 to December 31, 2021. The Ministry of Finance and the State Administration of Taxation jointly released the *Announcement on the Implementation of Preferential Income Tax Policies for Small and Low-profit Enterprises and Individual Industrial and Commercial Households* (MOF and SAT Doc [2021] No. 012), for the portion of the annual taxable income of small and low-profit enterprises less than RMB1 million, the corporate income tax is further halved on the basis of the preferential tax policies as stipulated in Article 2 of the *Notice of the Ministry of Finance and the State Administration of Taxation on Implementing Inclusive Tax Reduction and Exemption Policies for Small and Micro Enterprises (Cai Shui [2019] No. 013) from January 1, 2021 to December 31, 2022. Pursuant to relevant provisions of the <i>Announcement of the State Administration of Taxation on the Further Implementation of Preferential Income Tax Policies for Small and Low-profit Enterprises* (MOF and SAT Doc [2022] No. 013), for the portion of annual taxable income of small and low-profit enterprises more than RMB1 million, and less than RMB3 million, the taxable income is calculated at a reduced rate of 25% with a corporate income rate of 20% from January 1, 2022 to December 31, 2024.

VII. Notes to Consolidated Financial Statements

1. Monetary funds

Unit: RMB

Item	Closing balance	Opening balance
Cash on hand	41,726.00	142,548.00
Bank deposits	1,115,272,239.90	1,069,235,185.83
Other monetary funds	29,379,983.67	13,334,484.75
Total	1,144,693,949.57	1,082,712,218.58
Total amount of funds with use restrictions due to mortgage, pledge or freezing	28,568,760.06	13,334,484.75

Other descriptions:

- Other monetary funds at the end of the reporting period include the balance of the securities account, and the security deposits

for issuing bank acceptance bills and project performance guarantees.

- All bank deposits are in bank accounts opened in banks and other relevant financial institutions in the name of the Company or

subsidiaries included in the consolidated scope of financial statements.

— As of December 31, 2022, except for other monetary funds whose use is restricted with a total amount of RMB28,568,760.06, the Company had no funds whose use is restricted due to mortgage, pledge or freezing or which are deposited overseas or have the potential risk of recovery.

2. Financial assets held for trading

Unit: RMB

		Clint. Revie
Item	Closing balance	Opening balance
Financial assets measured at fair value through profit or loss	1,378,756,798.87	634,763,818.96
Including:		
Wealth management products	1,377,804,000.91	633,424,832.00
Others	952,797.96	1,338,986.96
Including:		
Total	1,378,756,798.87	634,763,818.96

Other descriptions:

- The closing balance of the financial assets held for trading increased by RMB743,992,979.91 or 117.21% compared with the opening balance in 2022, mainly owing to the increase in the undue wealth management products at the end of the reporting period.

3. Accounts receivable

(1) Accounts receivable disclosure by category

									0	IIII. KIVID
		C	losing baland	ce			Oj	pening balan	ce	
Category	Book t	balance	Bad debt	provision	D 1	Book t	balance	Bad debt	provision	D1
Category	Amount	Percenta ge	Amount	Provisio n ratio	Book value	Amount	Percenta ge	Amount	Provisio n ratio	Book value
Accounts receivable for which bad debt provision is set aside individua lly	618,282. 56	0.23%	618,282. 56	100.00%		618,282. 56	0.21%	618,282. 56	100.00%	
Including:										
Accounts receivable for which bad debt provision is set aside in	266,504, 592.75	99.77%	13,959,7 05.79	5.24%	252,544, 886.96	295,013, 683.59	99.79%	15,296,6 26.45	5.19%	279,717, 057.14

portfolios										
Including:										
Clothing sales business	266,504, 592.75	99.77%	13,959,7 05.79	5.24%	252,544, 886.96	295,013, 683.59	99.79%	15,296,6 26.45	5.19%	279,717, 057.14
Total	267,122, 875.31	100.00%	14,577,9 88.35	5.46%	252,544, 886.96	295,631, 966.15	100.00%	15,914,9 09.01	5.38%	279,717, 057.14

Bad debt provision individually:

Unit: RMB

Name	Closing balance				
Indific	Book balance	Bad debt provision	Ratio of provision	Reason for provision	
Jiangmen Yihua Department Store Co., Ltd.	618,282.56	618,282.56	100.00%	It is expected that the amount cannot be recovered.	
Total	618,282.56	618,282.56			

Bad debt provision by portfolio:

Unit: RMB

Nomo	Closing balance					
Name	Book balance	Bad debt provision	Ratio of provision			
Within 1 year	265,915,533.62	13,370,646.66	5.03%			
1-2 years	69,370.41	69,370.41	100.00%			
2-3 years	178,697.20	178,697.20	100.00%			
Over 3 years	340,991.52	340,991.52	100.00%			
Total	266,504,592.75	13,959,705.79				

Reason for determining the portfolio:

If the bad debt provision of accounts receivable is set aside according to the general model of expected credit loss, please refer to the disclosure method of bad debt provision for other receivables:

□ Applicable ☑Not applicable

Disclosure by aging

Unit: RMB

Aging	Book balance
Within 1 year (inclusive)	265,915,533.62
1 to 2 years	69,370.41
2 to 3 years	796,979.76
Over 3 years	340,991.52
3 to 4 years	0.00
4 to 5 years	0.00
Over 5 years	340,991.52
Total	267,122,875.31

(2) Bad debt provision set aside, recovered or transferred back in the reporting period

Bad debt provision of the reporting period:

	Ononing	А				
Category	Opening balance	Provision	Recovery or reversal	Write-off	Others	Closing balance
Bad debt provision for accounts receivable	15,914,909.01		1,336,920.66			14,577,988.35
Total	15,914,909.01		1,336,920.66			14,577,988.35

(3) Accounts receivable actually written off in the reporting period

There were no accounts receivables actually written off as of December 31, 2022.

(4) Top five debtors in closing balance of accounts receivable

Unit: RMB

Name of institution	Balance of accounts receivable at the end of the period	Percentage in total balance of accounts receivable at the end of the period	Balance of bad debt provision at the end of the period
Institution 1	13,310,289.52	4.98%	665,808.17
Institution 2	6,486,000.20	2.43%	324,303.25
Institution 3	6,484,230.10	2.43%	330,568.41
Institution 4	6,098,782.00	2.28%	304,939.10
Institution 5	6,020,461.66	2.25%	301,023.08
Total	38,399,763.48	14.37%	

(5) Amounts of assets or liabilities that are formed by the transfer of accounts receivable and the Company's continuing involvement

There were no assets or liabilities formed by the transfer of accounts receivable and the Company's continuing involvement as of December 31, 2022.

(6) Accounts receivable derecognized due to transfer of financial assets

There were no accounts receivables derecognized due to the transfer of financial assets as of December 31, 2022.

4. Prepayments

(1) Prepayments by aging

A	Closing	balance	Opening balance		
Aging	Amount	Percentage	Amount	Percentage	
Within 1 year	27,905,016.96	98.70%	66,490,875.59	99.20%	
1 to 2 years	124,827.46	0.44%	426,940.68	0.64%	
2 to 3 years	226,557.87	0.80%	110,538.82	0.16%	
Over 3 years	16,500.00	0.06%			
Total	28,272,902.29		67,028,355.09		

Explanation on the reason of untimely settlement of prepayments with significant amount whose age exceeds one year:

- The closing balance of prepayments decreased by RMB38,755,452.80 or 57.82% compared with the opening balance in 2022,

mainly owing to the decrease in the prepayments for production goods payments.

(2) Top five payees in closing balance of prepayments

Unit: RMB

Unit: RMB

Name of institution	Closing balance	Percentage in total closing balance of prepayments (%)
Institution 1	4,279,580.01	15.14
Institution 2	4,117,957.46	14.57
Institution 3	2,967,096.92	10.49
Institution 4	1,675,674.98	5.93
Institution 5	1,586,153.33	5.61
Total	14,626,462.70	51.74

5. Other receivables

Item	Closing balance	Opening balance
Other receivables	72,134,856.39	89,889,485.22
Total	72,134,856.39	89,889,485.22

(1) Other receivables

1) Classification of other receivables by nature

		Unit: RMB
Nature of the receivable	Book balance at the end of the period	Book balance at the beginning of the period
Margins and deposits	70,209,600.11	88,691,812.02
Employee reserve fund	2,459,964.38	3,069,483.92
Other amounts	3,261,863.29	2,857,765.83
Total	75,931,427.78	94,619,061.77

2) Bad debt provision

	Phase I	Phase II	Phase III	
Bad debt provision	12-month ECL	Lifetime ECL (without credit impairment)	Lifetime ECL (with credit impairment)	Total
Balance as at January 1, 2022	4,729,576.55			4,729,576.55
Balance as at January 1, 2022 incurred in the period				
Transferred-back in the	933,005.16			933,005.16

reporting period			
Balance as at December 31, 2022	3,796,571.39		3,796,571.39

Description of significant changes to the book balance of provision in the current period

 \Box Applicable \square Not applicable

Disclosure by aging

Unit: RMB

Aging	Book balance
Within 1 year (inclusive)	75,931,427.78
Total	75,931,427.78

3) Bad debt provision set aside, recovered or transferred back in the reporting period

Bad debt provision of the reporting period:

Unit: RMB

	Ononing	А	mount of change in			
Category	Opening balance	Provision	Recovery or reversal	Write-off	Others	Closing balance
Bad debt provision by portfolio	4,729,576.55		933,005.16			3,796,571.39
Total	4,729,576.55		933,005.16			3,796,571.39

4) Top five debtors in closing balance of other receivables

					Unit: RMB
Name of institution	Nature of the amount	Closing balance	Aging	Percentage in total balance of other receivables at the end of the period	Balance of bad debt provision at the end of the period
Institution 1	Margins and deposits	7,051,755.00	Within 1 year	9.29%	352,587.75
Institution 2	Margins and deposits	6,763,619.00	Within 1 year	8.91%	338,180.95
Institution 3	Margins and deposits	6,553,074.00	Within 1 year	8.63%	327,653.70
Institution 4	Margins and deposits	3,150,000.00	Within 1 year	4.15%	157,500.00
Institution 5	Margins and deposits	3,133,020.00	Within 1 year	4.13%	156,651.00
Total		26,651,468.00		35.11%	1,332,573.40

5) Receivables involving government grants

There were no receivables involving government grants as of December 31, 2022.

6) Other receivables derecognized due to the transfer of financial assets

There were no other receivables derecognized due to the transfer of financial assets as of December 31, 2022.

7) Amount of assets or liabilities that are formed by the transfer of other receivables and the Company's continuing involvement

There were no assets or liabilities formed by the transfer of other receivables and the Company's continuing involvement as of December 31, 2022.

6. Inventory

Whether the Company needs to comply with requirements for disclosure in the real estate industry

No

(1) Classification of inventories

						Unit: RMB
		Closing balance			Opening balance	
Item	Book balance	Provision for impairment of inventories or provision for contract performance costs	Book value	Book balance	Provision for impairment of inventories or provision for contract performance costs	Book value
Raw materials	17,007,872.37		17,007,872.37	18,331,168.60		18,331,168.60
Commodity stocks	851,125,039.52	146,639,053.96	704,485,985.56	735,027,540.76	106,428,861.75	628,598,679.01
Materials for consigned processing	24,111,316.32		24,111,316.32	13,284,371.80		13,284,371.80
Total	892,244,228.21	146,639,053.96	745,605,174.25	766,643,081.16	106,428,861.75	660,214,219.41

(2) Provision for impairment of inventories and contract performance costs

Unit: RMB

	Opening	Increase in the cu		Decrease in the current period		
Item	Opening balance	Provision	Others	Reversal or written off	Others	Closing balance
Commodity stocks	106,428,861.75	99,445,469.97		54,287,595.11	4,947,682.65	146,639,053.96
Total	106,428,861.75	99,445,469.97		54,287,595.11	4,947,682.65	146,639,053.96

7. Assets held for sale

Item	Book balance at the end of the period	Impairment provision	Book value at the end of the period	Fair value	Estimated disposal fee	Estimated disposal time
Bank deposits	189,613.49		189,613.49	189,613.49		June 30, 2023
Investment in other equity instruments	137,670,000.00		137,670,000.00	137,670,000.00		June 30, 2023
Total	137,859,613.49		137,859,613.49	137,859,613.49		

Other descriptions:

In November 2022, the Company signed the *Partnership Share Transfer Agreement* with 19 transferees including Beijing Qianchenhui Trading Co., Ltd., Liang Xiaofen, and Yue Minglei (hereinafter referred to as "Transferees"), according to which the Company will transfer the 99.01% equities it holds in Guangzhou BIEM.L.FDLKK Ejam Equity Investment Partnership (Limited Partnership) to the Transferees at a price of RMB137.67 million. The Transferees shall pay the transfer price to an account designated by the Company in three installments before June 30, 2023. After the completion of the transfer, the Company will no longer hold any shares in the partnership.

8. Other current assets

Unit: RMB

Item	Closing balance	Opening balance
Return cost receivable	93,748,131.49	99,103,788.91
Structured deposit	200,421,095.89	704,879,722.24
Large-denomination Certificate of Deposit		20,117,555.56
Input tax credits and input tax creditable within subsequent periods	70,093,337.22	6,539,646.70
Prepaid corporate income tax	24,138.37	
Total	364,286,702.97	830,640,713.41

Other descriptions:

— The closing balance of other current assets decreased by RMB466,354,010.44 or 56.14% compared with the opening balance in 2022, mainly owing to the decrease in the undue structured deposits at the end of the reporting period.

- Return cost receivable is the adjustment to the clothing selling costs of franchise stores made by the Company based on the return and exchange policies and estimated return and exchange rate.

9. Investment in other equity instruments

Unit: RMB

Item	Closing balance	Opening balance	
Shenzhen Youanmi Technology Co., Ltd.	10,499,383.76	8,999,300.47	
Fast Fashion (Guangzhou) Co., Ltd.		89,100,000.00	
Total	10,499,383.76	98,099,300.47	

Disclosure of investments in equity instruments not held for trading in the reporting period item by item

Project	Recognized dividend income	Cumulative gain	Cumulative loss	Amount of retained earnings transferred from other comprehensive income	Reason for designation as measured at fair value through other comprehensive income	Reason for transferring from other comprehensive income to retained earnings
Shenzhen Youanmi Technology Co., Ltd.		499,383.76			Long-term holding for strategic purposes	Not applicable

Other descriptions:

— The closing balance of investments in other equity instruments decreased by RMB87,599,916.71 or 89.30% compared with the opening balance in 2022, mainly owing to the reclassification of the investment in Fast Fashion (Guangzhou) Co., Ltd. from investment in other equity instruments to assets held for sale.

10. Property, plant and equipment

		Unit: RMB	
Item	Closing balance	Opening balance	
Property, plant and equipment	461,506,954.62	244,337,754.20	
Total	461,506,954.62	244,337,754.20	

(1) Information on property, plant and equipment

Item	Properties and buildings	Machinery equipment	Motor vehicles	Office equipment	Total
I. Original Book Value					
1. Opening balance	247,768,643.17	5,359,322.50	5,357,788.54	40,892,792.81	299,378,547.02
2. Increase in the current period	232,666,030.17		573,605.33	9,041,759.66	242,281,395.16
(1) Procurement			573,605.33	9,041,759.66	9,615,364.99
(2) Transfer from construction in progress	232,666,030.17				232,666,030.17
(3) Increase in business combination					
3. Decrease in the current period			568.00	1,497,206.19	1,497,774.19
(1) Disposal or scrap			568.00	1,497,206.19	1,497,774.19

4. Closing balance	480,434,673.34	5,359,322.50	5,930,825.87	48,437,346.28	540,162,167.99
II. Accumulated depreciation					
1. Opening balance	23,427,449.90	1,401,164.82	3,594,925.08	26,617,253.02	55,040,792.82
2. Increase in the current period	14,495,936.04	1,003,084.67	401,491.44	8,957,565.34	24,858,077.49
(1) Provision	14,495,936.04	1,003,084.67	401,491.44	8,957,565.34	24,858,077.49
3. Decrease in the current period			539.60	1,243,117.34	1,243,656.94
(1) Disposal or scrap			539.60	1,243,117.34	1,243,656.94
4. Closing balance	37,923,385.94	2,404,249.49	3,995,876.92	34,331,701.02	78,655,213.37
III. Impairment Provision					
1. Opening balance					
2. Increase in the current period					
(1) Provision					
3. Decrease in the current period					
(1) Disposal or scrap					
4. Closing balance					
IV. Book Value					
1. Book value at the end of the period	442,511,287.40	2,955,073.01	1,934,948.95	14,105,645.26	461,506,954.62
2. Book value at the beginning of the period	224,341,193.27	3,958,157.68	1,762,863.46	14,275,539.79	244,337,754.20

(2) Property, plant and equipment that the certificate of title has not been issued

Item	Book value	Reasons for the certificate of title having not been issued
Intelligent storage center	228,097,921.03	Materials for handling the title are under preparations.

11. Construction in process

Unit: RMB

Item	Closing balance	Opening balance	
Construction in process	70,114,185.76	148,165,548.36	
Total	70,114,185.76	148,165,548.36	

(1) Information on construction in progress

Unit: RMB

		Closing balance		Opening balance			
Item	Book balance	Impairment provision	Book value	Book balance	Impairment provision	Book value	
Intelligent storage center				130,966,928.76		130,966,928.76	
Supply chain park	70,114,185.76		70,114,185.76	17,198,619.60		17,198,619.60	
Total	70,114,185.76		70,114,185.76	148,165,548.36		148,165,548.36	

(2) Changes of significant construction in progress in the current period

											Uni	t: RMB
Project	Budget numbe r	Openi ng balanc e	Increas e in the current period	Amou nt of propert y, plant and equip ment transfe rred in the current period	Decrea se in the current period	Closin g balanc e	Propor tion of the cumul ative constr uction input in budget	Constr uction progre ss	Accum ulative amoun t of interes t capital ization	Includi ng: Amou nt of interes t capital ization in the period	Interes t capital ization rate in the current period	Source of fund
Intellig ent storage center	224,12 0,000. 00	130,96 6,928. 76	97,130 ,992.2 7	228,09 7,921. 03			101.77 %	100.00 %				Procee ds raised
Supply chain park	149,60 7,224. 00	17,198 ,619.6 0	52,915 ,566.1 6			70,114 ,185.7 6	46.87 %	46.87 %				Procee ds raised
Others			4,568, 109.14	4,568, 109.14								Procee ds raised
Total	373,72 7,224. 00	148,16 5,548. 36	154,61 4,667. 57	232,66 6,030. 17		70,114 ,185.7 6						

172

(3) Provision for the impairment of construction in progress in the current period

The Company did not have any circumstance under which it needs to make impairment provision for construction in progress as of December 31, 2022.

12. Right-of-use assets

		Unit: RMB
Item	Properties and buildings	Total
I. Original Book Value		
1. Opening balance	594,126,412.80	594,126,412.80
2. Increase in the current period	185,049,737.10	185,049,737.10
(1) New lease	111,612,163.19	111,612,163.19
(2) Modification	73,437,573.91	73,437,573.91
3. Decrease in the current period	174,891,701.13	174,891,701.13
(1) Modification	120,551,156.45	120,551,156.45
(2) Termination	54,340,544.68	54,340,544.68
4. Closing balance	604,284,448.77	604,284,448.77
II. Accumulated depreciation		
1. Opening balance	186,677,758.06	186,677,758.06
2. Increase in the current period	221,259,434.18	221,259,434.18
(1) Provision	221,259,434.18	221,259,434.18
3. Decrease in the current period	136,220,832.31	136,220,832.31
(1) Disposal	30,762,994.81	30,762,994.81
(1) Disposition	105,457,837.50	105,457,837.50
4. Closing balance	271,716,359.93	271,716,359.93
III. Impairment Provision		, , ,
1. Opening balance		
2. Increase in the current period		
(1) Provision		
3. Decrease in the current period		
(1) Disposal		
4. Closing balance		
, and the second s		
IV. Book Value		
1. Book value at the end of the period	332,568,088.84	332,568,088.84
2. Book value at the beginning of the period	407,448,654.74	407,448,654.74

Other descriptions:

13. Intangible assets

(1) Information on intangible assets

						Unit: RMB
Item	Land use right	Patent right	Non-patented technology	Software	Trademark	Total
I. Original Book Value						
1. Opening balance	120,559,562.12			33,194,690.88	436,252.84	154,190,505.84
2. Increase in the current period	361,381.32			25,553,748.11		25,915,129.43
(1) Purchase	361,381.32			25,553,748.11		25,915,129.43
(2) Internal R&D						
(3) Increase in business combination						
3. Decrease in the current period						
(1) Disposal						
4. Closing balance	120,920,943.44			58,748,438.99	436,252.84	180,105,635.27
II. Accumulated Amortization						
1. Opening balance	17,234,171.14			17,151,493.23	256,112.18	34,641,776.55
2. Increase in the current period	2,700,033.62			13,718,754.97	32,345.28	16,451,133.87
(1) Provision	2,700,033.62			13,718,754.97	32,345.28	16,451,133.87
3. Decrease in the current period						
(1) Disposal						
4. Closing balance	19,934,204.76			30,870,248.20	288,457.46	51,092,910.42
III. Impairment						

Provision					
1. Opening balance					
2. Increase in the current period					
(1) Provision					
3. Decrease in the current period					
(1) Disposal					
4. Closing balance					
IV. Book Value					
1. Book value at the end of the period	100,986,738.68		27,878,190.79	147,795.38	129,012,724.85
2. Book value at the beginning of the period	103,325,390.98		16,043,197.65	180,140.66	119,548,729.29

Percentage of the intangible assets generated through internal R&D of the Company in the balance of intangible assets at the end of the reporting period

14. Long-term deferred expenses

Unit: RMB

Item	Opening balance	Increase in the current period	Amortized amount of the current period	Other decreases	Closing balance
Store decoration fee	96,169,898.18	72,932,809.26	63,241,285.65		105,861,421.79
Warehouse decoration fee	161,267.39	194,924.79	171,360.35		184,831.83
Advertising fee	6,958,837.82		5,671,118.53		1,287,719.29
Software rental fee	1,859,057.85	4,704,277.27	2,408,234.72		4,155,100.40
Others	94,059.31		94,059.31		0.00
Total	105,243,120.55	77,832,011.32	71,586,058.56		111,489,073.31

15. Deferred tax assets/deferred tax liabilities

(1) Deferred tax assets that are not offset

	Closing	balance	Opening balance	
Item	Deductible temporary differences	Deferred tax assets	Deductible temporary differences	Deferred tax assets

Provision for asset impairment	164,926,600.08	24,739,040.01	127,073,347.31	19,068,898.59
Deductible loss			3,819,736.80	954,934.20
Gross profits temporarily unrecognized due to expected goods exchange	225,955,017.74	33,893,252.66	215,096,618.75	32,264,492.81
Unrealized profit in internal transaction	336,279,740.32	50,441,961.05	261,303,351.88	39,195,502.78
Tax-accounting difference for right-of- use assets	6,212,641.81	931,896.27	10,806,767.10	1,681,921.28
Changes in fair value of investments in other equity instruments			990,792.60	148,618.89
Total	733,373,999.95	110,006,149.99	619,090,614.44	93,314,368.55

(2) Deferred tax liabilities that are not offset

				Unit: RMB
	Closing	balance	Opening	balance
Item	Taxable temporary differences	Deferred tax liabilities	Taxable temporary differences	Deferred tax liabilities
Depreciation of property, plant and equipment	16,374,555.16	2,456,183.27	15,603,604.41	2,340,540.66
Valuation of financial instruments and derivatives measured at fair value through profit or loss	4,950,075.80	742,511.37	3,424,832.00	513,724.80
Changes in fair value of investments in other equity instruments	47,597,748.16	7,164,631.41		
Total	68,922,379.12	10,363,326.05	19,028,436.41	2,854,265.46

(3) Presentation of deferred tax assets or liabilities by the net amount after offset

Unit: RMB

Item	Offset amount of the deferred tax assets and liabilities at the end of the reporting period	Balance of the deferred tax assets or liabilities after offset at the end of the reporting period	Offset amount of the deferred tax assets and liabilities at the beginning of the reporting period	Balance of the deferred tax assets or liabilities after offset at the beginning of the reporting period
Deferred tax assets		110,006,149.99		93,314,368.55
Deferred tax liabilities		10,363,326.05		2,854,265.46

(4) Breakdown of unconfirmed deferred tax assets

Item	Closing balance	Opening balance
Deductible loss	16,462,420.50	
Provision for asset impairment	87,013.62	
Tax-accounting difference for right-of- use assets	29,911.12	
Total	16,579,345.24	

(5) Deductible losses of the unconfirmed deferred income tax assets due in the next year

Unit: RMB

Year	Closing balance	Opening balance	Remarks
2024	3,356,199.81		
2027	13,106,220.69		
Total	16,462,420.50		

16. Other non-current assets

						Unit: RMB
		Closing balance			Opening balance	
Item	Book balance	Impairment provision	Book value	Book balance	Impairment provision	Book value
Prepayment for construction work				1,130,640.00		1,130,640.00
Prepayment for acquisition of long-lived assets	209,392,920.00		209,392,920.00	702,868.45		702,868.45
Large- denomination Certificate of Deposit	20,141,555.56		20,141,555.56			
Total	229,534,475.56		229,534,475.56	1,833,508.45		1,833,508.45

Other descriptions:

— The closing balance of other non-current assets increased by RMB227,700,967.11 or 12,418.87% compared with the opening balance in 2022, mainly owing to the fact that payment has been made for the land plot in Hualong Town, Panyu District, Guangzhou City but title has not been obtained.

17. Notes payable

Unit: RMB

Category	Closing balance	Opening balance
Bank acceptance bills	46,482,171.48	38,098,527.79
Total	46,482,171.48	38,098,527.79

The total amount of the notes payable due but unpaid at the end of the reporting period was RMB0.00.

18. Accounts payable

(1) List of accounts payable

Unit: RMB

Item	Closing balance	Opening balance	
Accounts payable	184,779,174.92	126,522,502.78	
Total	184,779,174.92	126,522,502.78	

(2) Significant accounts payable with aging over one year

Unit: RMB

Item	Closing balance	Reason for unsettlement or not carry-	
item	Closing balance	over	

Other descriptions:

The Company had no significant accounts payable with aging over one year in the reporting period.

19. Contract liabilities

Unit: RMB

Item	Closing balance	Opening balance	
Product sales	168,876,645.17	140,669,127.30	
Total	168,876,645.17	140,669,127.30	

20. Employee benefits payable

(1) List of employee benefits payable

Unit: RMB

Item	Opening balance	Increase in the period	Decrease in the period	Closing balance
I. Short-term benefits	64,027,461.27	417,211,870.95	415,464,494.03	65,774,838.19
II. Post-employment benefits - defined contribution plans		25,031,227.29	25,031,227.29	
III. Termination benefits		959,102.50	959,102.50	
Total	64,027,461.27	443,202,200.74	441,454,823.82	65,774,838.19

(2) List of short-term benefits

				Unit: RMB
Item	Opening balance	Increase in the period	Decrease in the period	Closing balance
1. Salary, bonus and subsidy	64,027,461.27	381,566,329.23	379,818,952.31	65,774,838.19
2. Employee welfare		8,987,037.71	8,987,037.71	
3. Social insurance		15,837,512.96	15,837,512.96	

premiums				
Including: Medical insurance		14,924,096.07	14,924,096.07	
Employment injury insurance		531,779.75	531,779.75	
Maternity insurance		381,637.14	381,637.14	
4. Housing provident fund		9,126,546.92	9,126,546.92	
5. Labor union fee and staff education fee		1,694,444.13	1,694,444.13	
Total	64,027,461.27	417,211,870.95	415,464,494.03	65,774,838.19

(3) List of defined contribution plans

Unit: RMB

Item	Opening balance	Increase in the period	Decrease in the period	Closing balance
1. Basic endowment insurance		24,280,166.75	24,280,166.75	
2. Unemployment insurance		751,060.54	751,060.54	
Total		25,031,227.29	25,031,227.29	

21. Taxes payable

Unit: RMB

Item	Closing balance	Opening balance
Value-added tax	76,811,192.18	36,201,763.85
Corporate income tax	90,371,162.30	91,276,509.31
City construction and maintenance tax	949,795.14	1,329,110.07
Education surcharge	678,510.59	949,697.81
Others	1,917,866.33	1,212,181.56
Total	170,728,526.54	130,969,262.60

Other descriptions:

- The closing balance of taxes payable increased by RMB39,759,263.94 or 30.36% compared with the opening balance in 2022,

mainly owing to the increase in the balance of VAT payable by the Company.

22. Other payables

Item	Closing balance	Opening balance
Other payables	90,368,389.42	55,878,486.28
Total	90,368,389.42	55,878,486.28

(1) Other payables

1) List of other payables by amount nature

Unit: RMB

Item	Closing balance	Opening balance
Margins and deposits	45,635,965.30	34,064,534.19
Fees payable	30,783,066.13	21,016,130.22
Others	13,949,357.99	797,821.87
Total	90,368,389.42	55,878,486.28

2) Significant other payables with aging over one year

Unit: RMB

Item	Closing balance	Reason for unsettlement or not carry- over
------	-----------------	---

Other descriptions:

- The Company had no significant other payables with aging over one year in the reporting period.

23. Liabilities held for sale

Unit: RMB

Item	Closing balance	Opening balance
Other payables	1,408,760.31	
Total	1,408,760.31	

Other descriptions:

- For details on liabilities held for sale, please refer to "Note VII (7) Assets held for sale".

24. Non-current liabilities due within one year

Unit: RMB

Item	Closing balance	Opening balance
Lease liabilities due within one year	201,658,095.27	197,019,114.42
Total	201,658,095.27	197,019,114.42

25. Other current liabilities

Unit: RMB

Item	Closing balance	Opening balance
Refunds payable	319,703,149.23	314,200,407.66
Output tax pending carryforward	15,963,511.36	14,430,445.68
Total	335,666,660.59	328,630,853.34

Other descriptions:

- Refunds payable is the adjustment to the clothing selling income of franchise stores made by the Company based on the return and exchange policies and estimated return and exchange rate.

26. Bonds payable

(1) Bonds payable

Unit: RMB

Item	Closing balance	Opening balance
Convertible bonds		284,554,163.11
Total		284,554,163.11

(2) Changes in bonds payable (excluding other financial instruments such as preference shares and perpetual bonds that are classified as financial liabilities)

										Unit:	RMB
Name of bond	Par value	Date of issuance	Term of bond	Amount issued	Opening balance	Issuance in the period	Interest accrued at par value	Amortizat ion of premiums and discounts	Repaym ent in the period	Conversio n to shares in the period	Clos ing bala nce
BYZZ	689,0 00,00 0.00	June 15, 2020	6 years	689,000, 000.00	284,554, 163.11		231,560. 02	- 13,082,16 1.23	307,084. 36	297,560,8 00.00	
Total				689,000, 000.00	284,554, 163.11		231,560. 02	- 13,082,16 1.23	307,084. 36	297,560,8 00.00	

(3) Conversion conditions and time of the Company's convertible bonds

The China Securities Regulatory Commission issued the *Reply on Approving the Public Listing of Convertible Bonds by BIEM.L.FDLKK Garment Co., Ltd.* (CSRC Approval [2020] No. 638) in June 2020, according to which the Company issued 6.89 million convertible bonds to the general public ("BYZZ"). The par value of each bond is RMB100.00 and total offered amount is RMB689 million, with a term of six years.

In accordance with relevant provisions of the *Prospectus for the Public Offering of Convertible Bonds by BIEM.L.FDLKK Garment Co., Ltd.*, the convertible bonds may be converted into shares of the Company from the first trading day after six months upon the end date of bond issuance (June 19, 2020) to the maturity date of the bond, namely from December 21, 2020 to June 14, 2026. The initial conversion price was RMB14.90/share.

The Company implemented its 2020 profit distribution plan on July 7, 2021. Pursuant to relevant terms regarding share conversion price of the convertible bonds, the conversion price of "BYZZ" was adjusted from RMB14.90/share to RMB14.60/share.

The Company convened the 9th meeting of the Fourth Board of Directors on January 24, 2022, which deliberated and approved the *Proposal on Early Call of "BYZZ*". The Company decided to exercise the conditional call option and redeem all "BYZZ" bonds that are registered in the Shenzhen Branch of China Securities Depository and Clearing Corporation Limited and not converted into shares after the closing of the market as of the redemption registration date at a price of bond par value plus accrued

interest of the current period. As at the market closing on February 22, 2022, still 3,058 "BYZZ" convertible bonds were not converted to shares, so the Company redeemed 3,058 bonds. At a call price of RMB100.42 per bond (face value plus accrued interest in the period; the interest rate of the period was 0.6% and the accrued interest included tax; the call price after tax deduction was subject to the price approved by China Securities Depository and Clearing Corporation Limited), the Company paid totally RMB307,084.36 for the redemption. The total face value of the redeemed "BYZZ" convertible bonds is RMB305,800.00, accounting for 0.04% of the total bonds issued. Upon completion, all the convertible bonds have been redeemed and the "BYZZ" convertible bonds were delisted as they were no longer qualified for listing.

27. Lease liabilities

Unit: RMB

Item	Closing balance	Opening balance
Lease liabilities	141,295,857.16	217,323,756.45
Total	141,295,857.16	217,323,756.45

Other descriptions:

- The closing balance of lease liabilities decreased by RMB76,027,899.29 or 34.98% compared with the opening balance in 2022,

mainly owing to the payment of rent in accordance with agreement.

28. Deferred income

Unit: RMB

Unit: RMB

Item	Opening balance	Increase in the period	Decrease in the period	Closing balance	Reason
Government grants	30,000,000.00			30,000,000.00	Related to asset
Total	30,000,000.00			30,000,000.00	

Items involving government grants:

Liability item	Opening balance	Increase in the period	Amount included in non- operating revenue in the current period	Amount included in other income in the current period	Amount of offsetting costs in the period	Other changes	Closing balance	Related to asset/incom e
Support funds for the constructio n of intelligent storage center	30,000,000. 00						30,000,000. 00	Related to asset

29. Share capital

Unit: RMB

	Opening balance	New shares issued	Bonus shares	Shares transferred from surplus reserve	Others	Subtotal	Closing balance
Total number of shares	550,326,712. 00				20,380,372.0 0	20,380,372.0 0	570,707,084. 00

Other descriptions:

— The increase under "others": As stated in Note VII (26) of this financial report, the Company issued convertible bonds. As of December 31, 2022, a total of 46,637,374.00 shares had been converted from "BYZZ" convertible bonds, of which 20,380,372.00 shares were converted in 2022.

30. Other equity instruments

(1) Basic information on other financial instruments in issue at the end of the reporting period, such as preference shares and perpetual bonds

For details, please refer to "Note VII (26) Bonds payable".

(2) Changes in other financial instruments in issue at the end of the reporting period, such as preference shares and perpetual bonds

Unit: RMB

Financial	Beginning o	of the period	Increase in	the period	Decrease i	n the period	End of the	he period
instruments in issue	Number	Book value	Number	Book value	Number	Book value	Number	Book value
BYZZ	2,978,666.0	27,524,454.			2,978,666.0	27,524,454.		
BYZZ	0	16			0	16		
Total	2,978,666.0	27,524,454.			2,978,666.0	27,524,454.		
Total	0	16			0	16		

Description of increase/decrease of other equity instruments in the reporting period, reasons of change, and accounting basis:

- Other equity instruments decreased by RMB27,524,454.16 in the reporting period, owing to the conversion and redemption of convertible bonds.

31. Capital reserve

				Unit: RMB
Item	Opening balance	Increase in the period	Decrease in the period	Closing balance
Capital premium (share premium)	600,470,446.15	293,074,311.19		893,544,757.34
Total	600,470,446.15	293,074,311.19		893,544,757.34

Other descriptions, including increase/decrease in the reporting period and reasons of change:

- Capital reserve increased by RMB293,074,311.19 in the reporting period, owing to the conversion of convertible bonds into shares.

32. Other comprehensive income

								Unit: RMB
			An	nount incurred i	in the current p	eriod		
Item	Opening balance	Amount in the period before income tax	Less: Amount previously included in other comprehen sive income and transferred to profit or loss in the period	Less: Amount previously included in other comprehen sive income and transferred to retained earnings in the period	Less: Income tax expense	Amount attributable to the Parent Company after tax	Amount attributable to minority shareholders after tax	Closing balance
I. Other comprehensi ve income that cannot be reclassified into profit or loss	. 842,173.72	50,070,083. 29			7,313,250.3 0	42,275,990. 00	480,842.99	41,433,81 6.28
Changes in fair value of investments in other equity instruments	. 842,173.72	50,070,083. 29			7,313,250.3 0	42,275,990. 00	480,842.99	41,433,81 6.28
Total of other comprehensi ve income	- 842,173.72	50,070,083. 29			7,313,250.3 0	42,275,990. 00	480,842.99	41,433,81 6.28

33. Surplus reserve

Unit: RMB

Item	Opening balance	Increase in the period	Decrease in the period	Closing balance
Statutory surplus reserve	258,110,335.93	27,243,206.07		285,353,542.00
Total	258,110,335.93	27,243,206.07		285,353,542.00

Explanation of surplus reserve, including increase/decrease in the reporting period and reasons of change:

The Articles of Association of the Company stipulates that when distributing the after-tax profits of the year, 10% of the net profit shall be appropriated and included in the Company's statutory surplus reserve. The appropriation may stop if the accumulated

amount of statutory surplus reserve reaches 50% of the Company's registered capital. As of the reporting period, the accumulated amount of the statutory surplus reserve accounted for 50% of the Company's registered capital.

34. Retained earnings

		Unit: RMB
Item	Current period	Prior period
Retained earnings at the end of the last period before adjustment	1,809,851,821.97	1,413,582,872.58
Retained earnings at the beginning of the period after adjustment	1,809,851,821.97	1,413,582,872.58
Plus: Net profit attributable to owners of the parent company in the current period	727,597,822.61	624,541,483.00
Less: Appropriated statutory surplus reserve	27,243,206.07	63,282,325.31
Dividends on ordinary shares payable	171,212,125.20	164,990,208.30
Retained earnings at the end of the period	2,338,994,313.31	1,809,851,821.97

Details on adjustments of retained earnings at the beginning of the period:

(1) Due to retrospective adjustments according to the Accounting Standards for Business Enterprises and its related new provisions, retained earnings at the beginning of the period were impacted by RMBXX.

(2) Due to the changes in accounting policies, retained earnings at the beginning of the period were impacted by RMBXX.

(3) Due to the correction of material accounting errors, retained earnings at the beginning of the period were impacted by RMBXX.

(4) Due to the changes in the consolidated scope arising from business combinations under same control, retained earnings at the beginning of the period were impacted by RMBXX.

(5) Other adjustments affected retained earnings at the beginning of the period by RMBXX.

35. Revenue and cost of revenue

Unit: RMB

Itaan	Amount incurred in	n the current period	Amount incurred in the prior period		
Item	Revenue	Cost	Revenue	Cost	
Principal business	2,884,781,739.39	652,016,624.24	2,719,943,987.32	634,160,601.71	
Other businesses	60,021.43		45,269.82		
Total	2,884,841,760.82	652,016,624.24	2,719,989,257.14	634,160,601.71	

Whether lower of the audited net profits before and after deducting the non-recurring profit and loss is negative

□ Yes ⊠No

36. Taxes and surcharges

Item	Amount incurred in the current period	Amount incurred in the prior period
City construction and maintenance tax	12,740,072.20	12,273,316.92

Education surcharge	5,592,988.09	5,319,074.54
Local education surcharge	3,728,658.77	3,546,047.89
Other taxes and fees	3,333,020.57	2,824,038.23
Total	25,394,739.63	23,962,477.58

Other descriptions:

37. Selling expenses

		Unit: RMB
Item	Amount incurred in the current period	Amount incurred in the prior period
Store operating expenses	287,914,059.48	359,724,699.13
Employee benefits	296,637,808.88	292,614,931.34
Depreciation of right-of-use assets	208,991,072.66	175,539,936.53
Decoration and renovation expenses	107,756,159.43	84,303,737.40
Advertising fee	73,427,178.68	78,889,887.30
Office and business travel expenses	20,388,057.96	20,281,804.02
Transportation expenses	12,078,098.60	10,068,692.80
E-commerce service fee	13,620,502.48	8,659,135.65
Others	15,559,618.80	10,969,661.97
Total	1,036,372,556.97	1,041,052,486.14

Other descriptions:

38. Administrative expenses

Unit: RMB

Item	Amount incurred in the current period	Amount incurred in the prior period
Employee benefits	91,012,576.06	74,442,596.47
Depreciation and amortization	31,472,795.36	26,494,225.47
Agency fee	20,301,049.83	13,936,114.88
Depreciation of right-of-use assets	12,268,361.52	12,445,016.24
Office and business travel expenses	11,824,852.70	11,700,066.13
Office premise usage fee	11,385,132.57	9,838,670.93
Others	17,367,290.08	7,410,884.14
Total	195,632,058.12	156,267,574.26

Other descriptions:

39. R&D expenses

Unit: RMB

Item	Amount incurred in the current period	Amount incurred in the prior period
Employee benefits	57,266,965.80	54,175,698.63
New product R&D	34,430,518.96	22,525,478.10
Depreciation and amortization	5,577,286.66	3,769,157.59
Office and business travel expenses	2,805,176.26	2,616,395.96
Others	103,000.01	301,398.39
Total	100,182,947.69	83,388,128.67

Other descriptions:

40. Finance expenses

		Unit: RMB
Item	Amount incurred in the current period	Amount incurred in the prior period
Interest expense of convertible bonds	1,705,282.26	18,670,744.11
Interest expense of lease liabilities	18,558,374.38	21,058,743.02
Less: Interest income	28,967,907.61	18,147,338.76
Exchange profit and loss	694,332.80	
Others	227,363.54	223,387.32
Total	-7,782,554.63	21,805,535.69

Other descriptions:

- Interest income in 2022 increased by RMB10,820,568.85 or 59.63% compared with 2021, owing to the increase of interests accrued by the purchased large-denomination Certificate of Deposit.

41. Other income

Unit: RMB

Sources of other income	Amount incurred in the current period	Amount incurred in the prior period
Government grants	23,247,374.45	14,577,835.79
Others	6,084.74	203,782.61
Total	23,253,459.19	14,781,618.40

42. Return on investment

Unit: RMB

Item	Amount incurred in the current period	Amount incurred in the prior period
Gain from debt restructuring		104,009.33
Income from wealth management products	39,121,856.42	38,711,860.90
Others	269,092.96	
Total	39,390,949.38	38,815,870.23

Other descriptions:

43. Income from changes in fair value

Unit: RMB

Source of income from changes in fair value	Amount incurred in the current period	Amount incurred in the prior period
Financial assets held for trading - wealth management products	4,950,075.80	3,424,832.00
Total	4,950,075.80	3,424,832.00

Other descriptions:

44. Credit impairment loss

Item	Amount incurred in the current period	Amount incurred in the prior period
Bad debt loss	2,269,925.82	314,860.76

Total	2,269,925.82	314,860.76

Other descriptions:

45. Asset impairment loss

Unit: RMB

Item	Amount incurred in the current period	Amount incurred in the prior period
II. Impairment loss of inventories and contract performance costs	-99,445,469.97	-78,683,952.73
Total	-99,445,469.97	-78,683,952.73

Other descriptions:

46. Gains on disposal of assets

Unit: RMB

Source	Amount incurred in the current period	Amount incurred in the prior period
Gains or losses from the disposal of non- current asset	1,862,946.66	-253,775.79
Total	1,862,946.66	-253,775.79

47. Non-operating revenue

Unit: RMB

Item	Amount incurred in the current period	Amount incurred in the prior period	Amount recognized as profit or loss of the current period
Others	3,017,693.32	531,942.90	3,017,693.32
Total	3,017,693.32	531,942.90	3,017,693.32

48. Non-operating expenses

Unit: RMB

			Ont. Rivib
Item	Amount incurred in the current period	Amount incurred in the prior period	Amount recognized as profit or loss of the current period
External donations	2,200,000.00	5,175,531.18	2,200,000.00
Loss from retirement of non- current assets	105,044.25	157,289.86	105,044.25
Loss of deposit for early termination of lease		101,400.00	
Others	376,385.70	179,121.61	376,385.70
Total	2,681,429.95	5,613,342.65	2,681,429.95

Other descriptions:

49. Income tax expenses

(1) List of income tax expenses

Item	Amount incurred in the current period	Amount incurred in the prior period
Current income tax expense	144,540,302.26	134,891,825.25
Deferred income tax expense	-16,495,971.15	-26,762,252.49
Total	128,044,331.11	108,129,572.76

(2) Adjustment process of accounting profits and income tax expenses

Unit: RMB

Item	Amount incurred in the current period
Total profit	855,643,539.05
Income tax expenses calculated at the statutory/applicable tax rate	128,346,530.86
Impacts of different tax rates applied to subsidiaries	6,919,446.33
Impacts of adjustments to income taxes during the prior period	3,052,398.87
Impacts of non-deductible costs, expenses and losses	1,555,048.57
Impacts of deductible temporary differences or deductible losses of deferred tax assets not confirmed in the current period	2,970,934.74
Impact of above-rate deduction of R&D expenses	-14,800,028.26
Income tax expenses	128,044,331.11

Other descriptions:

50. Other comprehensive income

For details, please refer to "Note VII (32)".

51. Items of the cash flow statement

(1) Cash received related to other operating activities

Unit: RMB

		Oline. Reised
Item	Amount incurred in the current period	Amount incurred in the prior period
Government grants	23,247,374.45	14,577,835.79
Interest income	23,103,647.72	6,788,310.98
Operation-related security deposits	26,919,411.40	18,438,232.59
Others	3,023,778.06	735,725.51
Total	76,294,211.63	40,540,104.87

Description of cash received related to other operating activities:

(2) Cash paid related to other operating activities

Item	Amount incurred in the current period	Amount incurred in the prior period
Margins and deposits	25,865,768.38	16,301,529.53
Period expense for cash payments	290,967,567.26	356,681,090.61
Deposits for bank acceptance bills	2,934,275.31	3,835,587.75
External donations	2,200,000.00	5,175,531.18
Total	321,967,610.95	381,993,739.07

Description of cash paid related to other operating activities:

(3) Cash received related to other investing activities

		Unit: RMB
Item	Amount incurred in the current period	Amount incurred in the prior period
Structured deposits and wealth management products	5,150,000,000.00	3,130,000,000.00
Security deposits	29,000,000.00	
Down payment for equity transfer	13,767,000.00	
Total	5,192,767,000.00	3,130,000,000.00

Description of cash received related to other investing activities:

(4) Cash paid related to other investing activities

Unit: RMB

Item	Amount incurred in the current period	Amount incurred in the prior period
Structured deposits, time deposits and wealth management products	5,410,000,000.00	3,110,000,000.00
Security deposits	7,017,365.00	29,000,000.00
Total	5,417,017,365.00	3,139,000,000.00

Description of cash paid related to other investing activities:

(5) Cash paid related to other financing activities

Unit: RMB

Item	Amount incurred in the current period	Amount incurred in the prior period
Rental fees	46,659,023.21	58,595,168.29
Others	329,216.34	
Total	46,988,239.55	58,595,168.29

Description of cash paid related to other financing activities:

52. Supplementary information to cash flow statement

(1) Supplementary information to cash flow statement

Supplementary information	Amount of the current period	Amount of the prior period
1. Reconciliation of net profit to cash flows from operating activities		
Net profit	727,599,207.94	624,540,933.45
Plus: Provisions for asset impairment	97,175,544.15	78,369,091.97
Depreciation of property, plant and equipment, oil and gas assets and productive biological assets	24,858,077.49	23,446,859.64
Depreciation of right-of-use assets	221,259,434.18	187,984,952.77
Intangible asset amortization	16,451,133.87	10,178,688.43

Amortization of long-term deferred expenses	71,586,058.56	71,980,366.17
Losses from disposal of property, plant and equipment, intangible assets and other long-lived assets ("-" indicates income)	-1,862,946.66	253,775.79
Losses from property, plant and equipment write-off ("-" indicates income)	105,044.25	157,289.86
Losses from changes in fair value ("-" indicates income)	-4,950,075.80	-3,424,832.00
Finance expenses ("-" indicates income)	20,263,656.64	39,729,487.13
Investment losses ("-" indicates income)	-39,390,949.38	-38,815,870.23
Decrease in deferred tax assets ("-" indicates increase)	-16,840,400.33	-27,363,238.95
Increase in deferred tax liabilities ("-" indicates decrease)	344,429.18	600,986.46
Decrease in inventories ("-" indicates increase)	-184,836,424.81	-131,218,395.92
Decrease in operating receivables ("-" indicates increase)	3,898,472.45	-17,729,808.30
Increase in operating payables ("- " indicates decrease)	6,575,772.09	78,833,351.80
Others		
Net cash flows from operating activities	942,236,033.82	897,523,638.07
2. Significant investment and financing activities not involving cash		
Conversion of debt to capital		
Convertible corporate bonds due within one year		
Property, plant and equipment acquired under finance lease		
Right-of-use assets added in the period 3. Net changes in cash and cash equivalents:	185,049,737.10	123,036,592.73
Closing balance of cash	1,099,091,515.33	1,058,018,706.05
Less: Opening balance of cash	1,058,018,706.05	569,284,546.79
Plus: Closing balance of cash equivalents		
Less: Opening balance of cash equivalents		
Net increase in cash and cash equivalents	41,072,809.28	488,734,159.26

(2) Composition of cash and cash equivalents

		Uliit. Kivid
Item	Closing balance	Opening balance
I. Cash	1,099,091,515.33	1,058,018,706.05
Including: Cash on hand	41,726.00	142,548.00
Bank deposits always available for payment	1,098,238,565.72	1,057,876,158.05
Other monetary funds always available for payment	811,223.61	
III. Closing balance of cash and cash equivalents	1,099,091,515.33	1,058,018,706.05

Other descriptions:

-The balance of cash and cash equivalents at the end of the period has deducted interests receivable from bank deposits at RMB17,223,287.67, security deposits for project performance guarantees at RMB12,300,000.00, and security deposits for bank acceptance bills at RMB16,268,760.06.

53. Assets with restricted right to use or ownership

Unit: RMB

Item	Book value at the end of the period	Reason for restriction	
Monetary funds	28,568,760.06	Security deposits for bank acceptance bills and project performance guarantees	
Total	28,568,760.06		

Other descriptions:

54. Foreign currency monetary items

(1) Foreign currency monetary items

Unit: RMB

			Ulia. KIVIB
Item	Balance of foreign currency at the end of the period	Conversion rate	Balance of converted RMB at the end of the period
Monetary funds			
Including: USD			
EUR			
HKD			
Accounts payable			
Including: USD	273,821.99	6.9646	1,907,060.61
Accounts receivable			
Including: USD			
EUR			
HKD			
Other receivables			
Including: EUR	950,000.00	7.4229	7,051,755.00

Long-term loans		
Including: USD		
EUR		
HKD		

Other descriptions:

(2) For overseas business entities, especially important ones, disclose their main overseas business address, standard currency for accounting and selection basis. If there are changes in the standard currency for accounting, reasons shall be also provided

 \square Applicable \square Not applicable

55. Government grants

(1) Basic information on government grants

Unit: RMB

Category	Amount	Accounting subject	Amount recognized as profit or loss for the current period
Financial support fund	17,480,949.00	Other income	17,480,949.00
Special fund for the development of medium, small and micro enterprises	2,425,000.00	Other income	2,425,000.00
Subsidies for the industrial Internet project and the informatization and industrialization integration project	2,000,000.00	Other income	2,000,000.00
Support fund appropriated by the financial department to the Zero Balance Account	820,181.00	Other income	820,181.00
One-off subsidy for job retention and increase	381,750.00	Other income	381,750.00
Subsidy for job stabilization	139,494.45	Other income	139,494.45
Total	23,247,374.45		23,247,374.45

(2) Return of government grants

 $\hfill \square Applicable \hfill \square Not applicable$

Other descriptions:

VIII. Changes in the Consolidated Scope

1. Disposal of subsidiaries

Whether there is situation that one disposal of investment in a subsidiary leads to a loss of control

 \square Yes \blacksquare No

Whether there is situation that the disposal of investment in a subsidiary is achieved in stages through multiple transactions while the control is lost in the reporting period

\square Yes \blacksquare No

2. Changes in the scope of consolidation due to other reasons

Description of changes in the scope of consolidation due to other reasons (establishment or liquidation of subsidiaries, etc.) and related situations:

Newly established holding subsidiary/second-tier subsidiary

Name of company	Reason of change	Reason of change Date of establishment		Nature of company
Guangzhou Houde Zaiwu Industrial Investment Fund Partnership (Limited Partnership)	Newly established in the period	December 07, 2022	2022	Holding subsidiary
Hong Kong Carritt Limited	Newly established in the period	December 30, 2022	2022	Holding second-tier subsidiary
Hong Kong Plentiful Shiny Limited	Newly established in the period	December 30, 2022	2022	Holding second-tier subsidiary

IX. Equities in Other Entities

1. Equities in subsidiaries

(1) Composition of the enterprise group

Name of	Main business	Registered	Principal	Shareholding	percentage	Obtaining
subsidiary	address	address	business	Direct	Indirect	method
Guangzhou BIEM.L.FDLK K Supply Chain Management Co., Ltd.	Guangzhou	Guangzhou	Rental and business services	100.00%		Investment and establishment
Guangzhou BIEM.L.FDLK K Business Consulting Co., Ltd.	Guangzhou	Guangzhou	Rental and business services	100.00%		Investment and establishment
Ningbo BIEM.L.FDLK K Supply Chain Management Co., Ltd.	Ningbo	Ningbo	Supply chain management and business services		100.00%	Investment and establishment
Xuzhou BIEM.L.FDLK K Supply Chain Management Co., Ltd.	Xuzhou	Xuzhou	Supply chain management and business services	100.00%		Investment and establishment
Ningbo BIEM.L.FDLK K Smart Technology Co., Ltd.	Ningbo	Ningbo	Supply chain management and business services	100.00%		Investment and establishment
Guangzhou	Guangzhou	Guangzhou	Finance	99.01%		Investment and

BIEM.L.FDLK			industry			establishment
K Ejam Equity						
Investment						
Partnership						
(Limited						
Partnership)						
Guangzhou						
Houde Zaiwu						
Industrial						
Investment	Cuanazhau	Cuanazhau	Finance	99.85%		Investment and
Fund	Guangzhou	Guangzhou	industry	99.83%		establishment
Partnership						
(Limited						
Partnership)						
Hong Kong	Hong Vong	Hong Vong	Finance		99.85%	Investment and
Carritt Limited	Hong Kong	Hong Kong	industry		99.0370	establishment
Hong Kong			Finance			Investment and
Plentiful Shiny	Hong Kong	Hong Kong	industry		99.85%	establishment
Limited			industry			establistilletit

Description of the difference between the percentage of shares held in a subsidiary and the percentage of voting rights:

Basis for holding 50% or less than of the voting rights but controlling the investee, or holding 50% or more of the voting rights but not controlling the investee:

(2) Important non-wholly-owned subsidiaries

Unit: RMB

Name of subsidiary	Shareholding percentage of minority shareholders	Profit and loss attributable to minority shareholders in the period	Dividends declared to minority shareholders in the period	Closing balance of equity of minority shareholders
Guangzhou BIEM.L.FDLKK Ejam Equity Investment Partnership (Limited Partnership)	0.99%	1,385.33		1,449,963.45

(3) Main financial information of important non-wholly-owned subsidiaries

											Unit:	RMB
			Closing	g balance					Opening	g balance		
Name of subsidiary	Current assets	Non- current assets	Total assets	Current liabilitie s	Non- current liabilitie s	Total liabilit ies	Curre nt assets	Non- curren t assets	Total assets	Current liabilitie s	Non- curren t liabilit ies	Total liabilit ies
Guangzhou BIEM.L.FD LKK Ejam Equity Investment Partnership (Limited Partnership)	10,189, 613.49	137,67 0,000. 00	147,85 9,613. 49	1,408,76 0.31		1,408, 760.3 1	822,7 22.25	98,09 9,300. 47	98,92 2,022. 72	1,181,10 1.00		1,181, 101.0 0

	Am	ount incurred in	n the current pe	eriod	Ar	nount incurred	in the prior per	riod
Name of subsidiary	Revenue	Net profit	Total comprehen sive income	Cash flows from operating activities	Revenue	Net profit	Total comprehen sive income	Cash flows from operating activities
Guangzhou BIEM.L.FDLK K Ejam Equity Investment Partnership (Limited Partnership)		139,931.46	48,709,931. 46	- 719,033.07		-55,510.43	5,258,421.3 7	-53,510.43

Unit: RMB

Other descriptions:

X. Risks Associated with Financial Instruments

The Company may face various risks related to financial instruments in the course of operations, mainly including credit risks, market risks and liquidity risks. The management of the Company is fully responsible for determining risk management objectives and policies, and assumes ultimate responsibility for the risk management objectives and policies. The overall goal of risk management is to develop risk management policies that minimize risks without unduly affecting the Company's competitiveness and resilience. The goal and policies of the Company's risk management are to strike a proper balance between risks and gains and to minimize the negative impact of risks on the business performance of the Company while maximizing the interests of shareholders and other equity investors. Based on this risk management goal, the basic strategy of the Company's risk management is to determine and analyze all kinds of risks faced by the Company, clarify the minimum of risk acceptance and conduct risk management, and monitor risks of all kinds in a timely and reliable manner to control risks within the limits.

(I) Credit risk

Credit risk refers to the risk of financial losses of one party caused by the failure of the other party to perform its obligations. To reduce credit risk, the Company has established relevant internal control policies responsible for determining credit limits, conducting credit approvals, including external credit ratings and, in some cases, bank credit certificates (when such information is available), and performing other monitoring procedures to ensure that necessary action is taken to recover overdue claims. Therefore, the management of the Company believes that the credit risk assumed by the Company has been greatly reduced.

The Company's credit risk mainly arises from bank deposits, financial assets held for trading, accounts receivable, other receivables, etc. The credit risk of these financial assets originates from the default of the counterparty, and the maximum risk exposure is equal to the book value of these instruments.

1. Liquid funds of the Company are deposited in banks with high credit ratings, so the credit risk of liquid funds is low.

2. The Company has set aside bad debt provision according to accounting policies on the balance sheet date.

(II) Liquidity risk

Liquidity risk refers to the risk of capital shortage when an enterprise fulfills its obligation to settle accounts by delivering cash or other financial assets. The Company has formulated an internal control system related to cash management, regularly prepares

rolling fund budgets, and monitors short-term and long-term liquidity needs in real time. The goal is to use bank loans, commercial credits and other means to maintain a balance between financing continuity and flexibility.

XI. Disclosure of Fair Value

1. Closing fair values of assets and liabilities measured at fair value

Unit: RMB

	Closing fair value								
Item	Fair value measurement with Level 1 inputs	Fair value measurement with Level 2 inputs	Fair value measurement with Level 3 inputs	Total					
I. Recurring Fair Value Measurement									
(I) Financial assets held for trading	952,797.96	1,377,804,000.91		1,378,756,798.87					
1. Financial assets measured at fair value through profit or loss	952,797.96	1,377,804,000.91		1,378,756,798.87					
(1) Wealth management products of banks		1,377,804,000.91		1,377,804,000.91					
(2) Others	952,797.96			952,797.96					
(II) Assets held for sale			137,670,000.00	137,670,000.00					
(III) Investment in other equity instruments			10,499,383.76	10,499,383.76					
Total recurring assets measured at fair value	952,797.96	1,377,804,000.91	148,169,383.76	1,526,926,182.63					
II. Non-recurring Fair Value Measurement									

2. Basis for determining the market price of recurring and non-recurring fair value measurements with Level 1 inputs

If there is an active market for a financial instrument, the Company establishes its fair value by using quoted price in the active market.

3. Qualitative and quantitative information on important parameters and valuation techniques used for recurring and non-recurring fair value measurements with Level 2 inputs

The fair value of wealth management products of banks with recurring and non-recurring measurements with level 2 inputs is determined based on the expected rate of return of the product.

4. Qualitative and quantitative information on important parameters and valuation techniques used for recurring and non-recurring fair value measurements with Level 3 inputs

If there is no active market, the Company establishes fair value by using valuation techniques. Valuation models mainly include the discounted cash flow model and market comparable company model. Important parameters of valuation techniques mainly include risk-free interest rate, benchmark interest rate, exchange rate, credit spread, liquidity premium, EBITDA multiplier, etc. Fair values of the equity investments in Shenzhen Youanmi Technology Co., Ltd. and Fast Fashion (Guangzhou) Co., Ltd. are measured through the latest financing price method.

5. Adjustment and sensitivity analysis of unobservable parameters between the opening and closing values of recurring fair value measurements with Level 3 inputs

None

6. For recurring fair value measurements with change of levels in the period, reasons for such change and policies for determining the time of change

There was no change of levels for recurring fair value measurements during the reporting period.

7. Changes in valuation techniques within the reporting period and reasons for such changes

None

8. Fair values of financial assets and financial liabilities not measured at fair value

Financial assets and financial liabilities of the Company not measured at fair value mainly comprise monetary funds, accounts receivable, other receivables, notes payable, accounts payable, other payables, etc. For such assets and liabilities, their carrying amount is very close to their fair value.

XII. Related Parties and Related Party Transactions

1. Information on the Parent Company of the Company

(I) Actual controller	of the Company
-----------------------	----------------

Name	Relationship with related party	Shareholding percentage in the Company (%)	Percentage of voting rights in the Company (%)
Xie Bingzheng	Shareholder	37.88	37.88
Feng Lingling	Shareholder	3.44	3.44

Xie Bingzheng and Feng Lingling, who are a couple, directly hold 41.32% of the Company's equities; Xie Bingzheng and Feng Lingling are the actual controllers of the Company.

2. Information on subsidiaries of the Company

For detailed information on the subsidiaries of the Company, please refer to "Note IX. 1. Equities in subsidiaries".

3. Information on other related parties

Name of other related party	Relationship between other related party and the Company
Hongzhou Xindu Trading Co., Ltd.	A company controlled by the relative of the Company's actual controller
Hongzhou Gejiu Xuecheng Garment Co., Ltd.	A company controlled by the relative of the Company's actual controller
Guangzhou Yixiang Garment Co., Ltd.	A company controlled by the relative of the Company's actual controller

Other descriptions:

4. Information on related party transactions

(1) Related party transactions for procurement and sale of goods, and provision and acceptance of labor services

Purchase of goods/acceptance of labor services

Unit: RMB

Related party	Content of related party transaction	Amount incurred in the current period	Approved transaction limit	Whether to outstrip the transaction limit	Amount incurred in the prior period
Guangzhou Yixiang Garment Co., Ltd.	Procurement of goods and services	58,305,897.15	80,000,000.00	No	34,420,367.36

Table of sale of goods/provision of labor services

Unit: RMB

Related party	Content of related party transaction	Amount incurred in the current period	Amount incurred in the prior period
Hongzhou Xindu Trading Co., Ltd.	Garment		1,287,126.22
Hongzhou Gejiu Xuecheng Garment Co., Ltd.	Garment	10,055,099.65	7,258,812.08

Explanation of the related party transactions for procurement and sale of goods, and provision and acceptance of labor services

(2) Remuneration of key managers

Unit: RMB

Item	Amount incurred in the current period	Amount incurred in the prior period
Remuneration of key managers	6,668,808.78	5,447,666.46

5. Receivables from and payables to related parties

(1) Receivables

Itom	Delated parts	Closing	balance	Opening	balance
Item	Related party	Book balance	Bad debt provision	Book balance	Bad debt provision
Prepayments	Guangzhou	13,196.25		642,690.33	

	Yixiang Garment Co., Ltd.			
Accounts receivable	Hongzhou Gejiu Xuecheng Garment Co., Ltd.	1,622,887.40		

(2) Payables

Unit: RMB

Item	Related party	Book balance at the end of the period	Book balance at the beginning of the period
Accounts payable	Guangzhou Yixiang Garment Co., Ltd.	7,262,017.61	908,712.66
Contract liabilities	Hongzhou Gejiu Xuecheng Garment Co., Ltd.	165,369.78	1,568,366.50
Other payables	Hongzhou Gejiu Xuecheng Garment Co., Ltd.	925,029.40	206,668.66

XIII. Share-based Payment

1. Overall information on share-based payment

 \square Applicable \square Not applicable

2. Equity-settled share-based payment

 \Box Applicable \square Not applicable

3. Cash-settled share-based payment

 \Box Applicable \square Not applicable

4. Revision and termination of share-based payment

Not applicable

5. Others

Not applicable

XIV. Commitments and Contingencies

1. Significant commitments

Significant commitments on the balance sheet date

As of December 31, 2022, significant capital expenditure commitments that the Company has signed but does not need to present on the balance sheet for now are as follows:

	Item	December 31, 2022
--	------	-------------------

Properties and buildings	60,549,923.28
Total	60,549,923.28

2. Contingencies

(1) Significant contingent matters on the balance sheet date

There were no significant contingent matters that need to be disclosed as of December 31, 2022.

(2) Explanation also necessary if the Company has no significant contingent matters to be disclosed

The Company had no significant contingent matters that needed to be disclosed.

XV. Events after Balance Sheet Date

1. Profit distribution

	Unit: RMB
Profits or dividends proposed to be distributed	171,212,125.20
Profits or dividends distributed after deliberation, approval and announcement	171,212,125.20
Profit distribution plan	The Company convened a Board meeting on April 26, 2023, which deliberated and approved the <i>Proposal on 2020 Profit</i> <i>Distribution Plan</i> . According to the proposal, the Company plans to distribute a cash dividend of RMB3.0 (tax inclusive) for every 10 shares to all shareholders based on a total share capital of 570,707,084 shares as at December 31, 2022, with a total amount of RMB171,212,125.20; no bonus shares will be issued and no capital reserve will be converted into share capital; the remaining undistributed profits will be carried forward to the next year. Where there are any changes to the Company's total share capital after the announcement of the profit distribution proposal and before the equity registration date for actual implementation, the Company will maintain the same distribution ratio per share and adjusts the total distribution amount accordingly. The profit distribution proposal can be implemented only after being approved by the general meeting of shareholders.

2. Explanation on events after the balance sheet date

(I) Profit distribution

The Company convened a Board meeting on April 26, 2023, which deliberated and approved the *Proposal on 2022 Profit Distribution Plan*. According to the proposal, the Company plans to distribute a cash dividend of RMB3.0 (tax inclusive) for every 10 shares to all shareholders based on a total share capital of 570,707,084 shares as at December 31, 2022, with a total amount of RMB171,212,125.20; no bonus shares will be issued and no capital reserve will be converted into share capital; the remaining undistributed profits will be carried forward to the next year. Where there are any changes to the Company's total share capital

after the announcement of the profit distribution proposal and before the equity registration date for actual implementation, the Company will maintain the same distribution ratio per share and adjusts the total distribution amount accordingly. The profit distribution proposal can be implemented only after being approved by the general meeting of shareholders.

(II) Foreign investment and acquisition of overseas assets of the Company

The Company issued the Announcement on Foreign Investment and Acquisition of Overseas Assets (Announcement No.: 2023-009) on April 4, 2023.

According to the announcement, Guangzhou Houde Zaiwu Industrial Investment Fund Partnership (Limited Partnership), a partnership company in which the Company holds 99.86% of equities, invested \in 57 million and \in 38 million, respectively, to Hong Kong Carritt Limited (hereinafter referred to as "Carritt") and Hong Kong Plentiful Shiny Limited (hereinafter referred to as "Plentiful Shiny"). Afterwards, Carritt acquired the 100% equities of Cerruti Investment Pte. Ltd. (hereinafter referred to as "Cerruti Singapore"), a Singaporean company held by Trinity Fashions Limited (hereinafter referred to as "Trinity Fashions"), and the 100% equities of Cerruti Investment Pte. Company held by Toga Investments France (hereinafter referred to as "Toga Investment"), at a total price of \in 57 million; Plentiful Shiny acquired all the equities of LiFung Trinity Management (Singapore) Pte. Ltd. (hereinafter referred to as "K&C Singapore"), a Singaporean company held by Trinity Services Holdings Limited (hereinafter referred to as "Trinity Services Holdings"), at a price of \in 38 million. As a result, the Company indirectly acquired the global trademark ownership of the luxury brands "CERRUTI 1881" and "KENT&CURWEN" owned by the aforementioned target companies (hereinafter referred to as the "Acquisition").

As of the reporting date, Carritt and Plentiful Shiny have signed the equity acquisition agreements with the respective counterparties and the parties are currently handling relevant procedures of this Acquisition.

XVI. Other Significant Matters

1. Segment information

(1) Other explanations

The Company has no distinguishable business segment or regional segment that independently assumes risks and awards different from other segments.

2. Leases

Information disclosure on the lessees

(1) Information of the lessee

Item	Amount (RMB)
Interest expense of lease liabilities	18,558,374.38
Expenses of short-term leases included in relevant asset cost or profit or loss through the simplified treatment method	
Expenses of low-value asset leases included in relevant asset cost or profit or loss through the simplified treatment method (except for the short-term lease expenses of low-value assets)	2,051,155.78

Item	Amount (RMB)
Variable lease payments that are not included in the measurement of lease liabilities but profit or loss	206,257,916.13
Including: Proportion from leaseback transactions	
Income from sublease of right-of-use assets	
Total cash outflow related to leases	46,611,163.91
Gain or loss from leaseback transactions	
Cash inflow from leaseback transactions	
Cash outflow from leaseback transactions	
Others	

3. Others

The Company had no other significant matters that need to be disclosed during the reporting period.

XVII. Notes to Major Items of Financial Statements of the Parent Company

1. Accounts receivable

(1) Accounts receivable disclosure by category

									Unit:	RMB
	Closing balance				Opening balance					
Category	Bool	k balance	Bad deb	ot provision	Deals	Book	k balance	Bad debt provision		D 1
Cutegory	Amount	Percentage	Amount	Provision ratio	Book value	Amount	Percentage	Amount	Provisio n ratio	Book value
Accounts receivable for which bad debt provision is set aside individua lly	618,282 .56	0.23%	618,282. 56	100.00%		618,282. 56	0.21%	618,282. 56	100.00 %	
Including:										
Accounts receivable for which bad debt provision is set aside in portfolios	266,504 ,592.75	99.77%	13,959,7 05.79	5.24%	252,5 44,88 6.96	295,013, 683.59	99.79%	15,296,6 26.45	5.19%	279,7 17,05 7.14
Including:										
Clothing sales business	266,504 ,592.75	99.77%	13,959,7 05.79	5.24%	252,5 44,88 6.96	295,013, 683.59	99.79%	15,296,6 26.45	5.19%	279,7 17,05 7.14
Total	267,122 ,875.31	100.00%	14,577,9 88.35	5.46%	252,5 44,88	295,631, 966.15	100.00%	15,914,9 09.01	5.38%	279,7 17,05

6.96	7.14

Bad debt provision individually:

Unit: RMB

Unit: RMB

Nama	Closing balance				
Name	Book balance	Bad debt provision	Ratio of provision	Reason for provision	
Jiangmen Yihua Department Store Co., Ltd.	618,282.56	618,282.56	100.00%	It is expected that the amount cannot be recovered.	
Total	618,282.56	618,282.56			

Bad debt provision by portfolio:

Nama	Closing balance			
Name	Book balance	Bad debt provision	Ratio of provision	
Within 1 year	265,915,533.62	13,370,646.66	5.03%	
1-2 years	69,370.41	69,370.41	100.00%	
2-3 years	178,697.20	178,697.20	100.00%	
Over 3 years	340,991.52	340,991.52	100.00%	
Total	266,504,592.75	13,959,705.79		

Description of reason for the portfolio:

If the bad debt provision of accounts receivables is set aside according to the general model of expected credit loss, please refer to the disclosure method of bad debt provision for other receivables:

 \Box Applicable \square Not applicable

Disclosure by aging

	Unit: RMB
Aging	Book balance
Within 1 year (inclusive)	265,915,533.62
1 to 2 years	69,370.41
2 to 3 years	796,979.76
Over 3 years	340,991.52
Over 5 years	340,991.52
Total	267,122,875.31

(2) Bad debt provision set aside, recovered or transferred back in the reporting period

Bad debt provision of the reporting period:

Unit: RMB

	Ononing					
Category	Opening balance	Provision	Recovery or reversal	Write-off	Others	Closing balance
Bad debt provision for accounts receivable	15,914,909.01		1,336,920.66			14,577,988.35
Total	15,914,909.01		1,336,920.66			14,577,988.35

Bad debt provisions with recovered or transferred-back amount being important:

Name of institution Recovered or transferred-back a	amount Method of recovery
---	---------------------------

(3) Accounts receivable actually written off in the reporting period

					Unit: RMB
	Item			Write-off amount	
Write-offs of importan	Write-offs of important accounts receivable:				
					Unit: RMB
Name of institution	Nature of accounts receivable	Write-off amount	Write-off reason	Write-off procedures	Whether the amount is incurred by related party transaction

Description on the write-offs of accounts receivables:

There were no accounts receivables actually written off as of December 31, 2022.

(4) Top five debtors in closing balance of accounts receivable

			Unit: RMB
Name of institution	Balance of accounts receivable at the end of the period	Percentage in total balance of accounts receivable at the end of the period	Balance of bad debt provision at the end of the period
Institution 1	13,310,289.52	4.98%	665,808.17
Institution 2	6,486,000.20	2.43%	324,303.25
Institution 3	6,484,230.10	2.43%	330,568.41
Institution 4	6,098,782.00	2.28%	304,939.10
Institution 5	6,020,461.66	2.25%	301,023.08
Total	38,399,763.48	14.37%	

(5) Amounts of assets or liabilities that are formed by the transfer of accounts receivable and the Company's continuing involvement

There were no assets or liabilities formed by the transfer of accounts receivable and the Company's continuing involvement as of December 31, 2022.

(6) Accounts receivable derecognized due to transfer of financial assets

There were no accounts receivables derecognized due to the transfer of financial assets as of December 31, 2022.

2. Other receivables

Item	Closing balance	Opening balance
Other receivables	71,618,317.39	93,306,779.94
Total	71,618,317.39	93,306,779.94

(1) Other receivables

1) Classification of other receivables by nature

Unit: RMB

Nature of the receivable	Closing book balance	Opening book balance
Margins and deposits	70,199,100.11	88,690,812.02
Related-party amount within the consolidated scope	1,146,219.87	4,945,158.86
Employee reserve fund	2,459,964.38	3,069,483.92
Others	1,522,090.80	1,251,936.78
Total	75,327,375.16	97,957,391.58

2) Bad debt provision

Unit: RMB

	Phase I	Phase II	Phase III	
Bad debt provision	12-month ECL	Lifetime ECL (without credit impairment)	Lifetime ECL (with credit impairment)	Total
Balance as at January 1, 2022	4,650,611.64			4,650,611.64
Balance as at January 1, 2022 incurred in the period				
Transferred-back in the reporting period	941,553.87			941,553.87
Balance as at December 31, 2022	3,709,057.77			3,709,057.77

Description of significant changes to the book balance of provision in the current period

 \Box Applicable \square Not applicable

Disclosure by aging

Unit: RMB

Aging	Book balance
Within 1 year (inclusive)	75,327,375.16
Total	75,327,375.16

3) Bad debt provision set aside, recovered or transferred back in the reporting period

Bad debt provision of the reporting period:

	Opening		Amount of chai	Amount of change in the period			
Category	Opening balance	Provision	Recovery or reversal	Write-off	Others	Closing balance	
Bad debt provision by portfolio	4,650,611.64		941,553.87			3,709,057.77	
Total	4,650,611.64		941,553.87			3,709,057.77	

4) Other receivables actually written off in the reporting period

	Unit: RMB
Item	Write-off amount

Description of write-offs of important other receivables:

					Unit: RMB
Name of institution	Nature of other receivables	Write-off amount	Write-off reason	Write-off procedures	Whether the amount is incurred by related party transaction

Description on the write-offs of other receivables:

No other receivables were written off during the reporting period.

5) Top five debtors in closing balance of other receivables

					Unit: RMB
Name of institution	Nature of the amount	Closing balance	Aging	Percentage in total balance of other receivables at the end of the period	Balance of bad debt provision at the end of the period
Institution 1	Margins and deposits	7,051,755.00	Within 1 year	9.36%	352,587.75
Institution 2	Margins and deposits	6,763,619.00	Within 1 year	8.98%	338,180.95
Institution 3	Margins and deposits	6,553,074.00	Within 1 year	8.70%	327,653.70
Institution 4	Margins and deposits	3,150,000.00	Within 1 year	4.18%	157,500.00
Institution 5	Margins and deposits	3,133,020.00	Within 1 year	4.16%	156,651.00
Total		26,651,468.00		35.38%	1,332,573.40

6) Receivables involving government grants

There were no receivables involving government grants as of December 31, 2022.

7) Other receivables derecognized due to the transfer of financial assets

There were no other receivables derecognized due to the transfer of financial assets as of December 31, 2022.

8) Amount of assets or liabilities that are formed by the transfer of other receivables and the Company's continuing involvement

There were no assets or liabilities formed by the transfer of other receivables and the Company's continuing involvement as of December 31, 2022.

3. Long-term equity investments

Unit: RMB

	Closing balance			Opening balance		
Item	Book balance	Impairment provision	Book value	Book balance	Impairment provision	Book value
Investment in subsidiaries	11,000,000.00		11,000,000.00	111,000,000.00		111,000,000.00
Total	11,000,000.00		11,000,000.00	111,000,000.00		111,000,000.00

(1) Investment in subsidiaries

							Unit: RMB
	Opening		Increase/decrease in the period				Closing
Investee	balance (book value)	Increase in investment	Decrease in investment	Impairment provision	Others	Closing balance (book value)	balance of impairment provision
Guangzhou BIEM.L.FD LKK Business Consulting Co., Ltd.	1,000,000.00					1,000,000.00	
Guangzhou BIEM.L.FD LKK Supply Chain Management Co., Ltd.	5,000,000.00					5,000,000.00	
Guangzhou BIEM.L.FD LKK Ejam Equity Investment Partnership (Limited Partnership)	100,000,000.00				100000000.00 ¹		
Xuzhou BIEM.L.FD LKK Supply Chain Management Co., Ltd.	5,000,000.00					5,000,000.00	
Total	111,000,000.00				100,000,000.00	11,000,000.00	

Note 1: The closing balance of the long-term equity investments of the parent company decreased by RMB100,000,000.00 or 909.09% compared with the opening balance in 2022, mainly owing to the reclassification of the investment in Guangzhou BIEM.L.FDLKK Ejam Equity Investment Partnership (Limited Partnership) from long-term equity investments to assets held for sale.

4. Revenue and cost of revenue

Iterre	Amount incurred in	n the current period	Amount incurred in the prior period		
Item	Revenue Cost		Revenue	Cost	
Principal business	2,884,215,547.38	904,955,705.51	2,719,943,987.32	908,931,832.35	
Other businesses	60,021.43		45,269.82		
Total	2,884,275,568.81	904,955,705.51	2,719,989,257.14	908,931,832.35	

Unit: RMB

5. Return on investment

Unit: RMB

Item	Amount incurred in the current period	Amount incurred in the prior period
Gain from debt restructuring		104,009.33
Income from wealth management products	39,121,856.42	38,711,860.90
Others	269,092.96	
Total	39,390,949.38	38,815,870.23

XVIII. Supplementary Information

1. Table of non-recurring profit and loss items of the reporting period

☑ Applicable □Not applicable

Item	Amount	Description
Gains or losses from the disposal of non- current asset	1,757,902.41	
Governmental grants reckoned into current profits/losses (not including grants enjoyed in quota or ration according to national standards, which are closely relevant to the Company's normal business)	23,247,374.45	
Gains or losses from changes in fair value of financial assets and financial liabilities held for trading, and investment income from the disposal of financial assets and financial liabilities held for trading and available-for-sale financial assets, excluding the effective hedging business related to the normal operation of the Company	5,219,168.76	
Other non-operating revenue and expenses except for the aforementioned items	441,307.62	
Other profit and loss items that qualify the definition of non-recurring profit and	39,121,856.42	

loss		
Less: Influence of income tax	12,768,681.37	
Total	57,018,928.29	

Details of other profit and loss items that qualify the definition of non-recurring profit and loss:

 \square Applicable \square Not applicable

During the reporting period, the Company had RMB 39,121,856.42 of other profit and loss items that qualify the definition of non-

recurring profit and loss, which were the income from wealth management products.

Descriptions where the Company defines any non-recurring profit and loss items listed in the No. 1 Explanatory Announcement on Information Disclosure of Companies Offering Securities to the Public—Non-recurring Profit and Loss as recurring profit and loss items during the reporting period

 \square Applicable \square Not applicable

2. Return on equity and earnings per share

Profit in the reporting period	Weighted average return on equity	Earnings per share		
		Basic earnings per share (RMB/share)	Diluted earnings per share (RMB/share)	
Net profit attributable to the ordinary shareholders of the Company	19.35%	1.28	1.28	
Net profit attributable to the ordinary shareholders of the Company after excluding non-recurring profit and loss	17.83%	1.18	1.18	

3. Difference in accounting data under domestic and international accounting standards

(1) Net profit and net asset differences under International Financial Reporting Standards (IFRS) and Chinese Accounting Standards (CAS)

 \Box Applicable \square Not applicable

(2) Net profit and net asset differences under foreign accounting standards and Chinese Accounting Standards (CAS)

□ Applicable ☑Not applicable

(3) Explanation of reasons for the differences between accounting data disclosed under domestic and overseas accounting standards. If differences are adjusted based on data audited by overseas audit institutions, the name of the institution should be noted

4. Others

BIEM.L.FDLKK Garment Co., Ltd.

Chairman: Xie Bingzheng

April 26, 2023